



iSeries

ILE C/C++ Run-Time Library Functions



# IBM

# $\mathop{\mathscr{O}_{\!\!\scriptscriptstyle{\mathrm{B}}}} \mathbf{server}$

iSeries

ILE C/C++ Run-Time Library Functions

Version 5

SC41-5607-02

#### Note

Before using this information and the product it supports, be sure to read the information in Appendix B, "Notices," on page 533. Changes or additions to the text and illustrations are indicated by a vertical line to the left of the change or addition.

### Third Edition (April 2004)

- 1 This edition applies to version 5, release 3, modification 0 of IBM Operating System/400 (product number
- 1 5722-SS1), and to all subsequent releases and modifications until otherwise indicated in new editions. This version
- does not run on all reduced instruction set computer (RISC) models nor does it run on CISC models.
- This edition replaces SC41-5607-02.
  - © Copyright International Business Machines Corporation 1999, 2004. All rights reserved. US Government Users Restricted Rights Use, duplication or disclosure restricted by GSA ADP Schedule Contract with IBM Corp.

# Contents

Tables vii	Record Input/Output 2
	Stream Input/Output
About ILE C/C++ Run-time Library	Handling Argument Lists
	Pseudorandom Numbers
Functions (SC41-5607) ix	Dynamic Memory Management 3
Who should read this book ix	Memory Objects
A note about examples ix	Environment Interaction
Prerequisite and related information x	String Operations
How to send your comments x	Character Testing
	Multibyte Character Testing
Part 1. Run-Time Library Functions 1	Character Case Mapping
,	Multibyte Character Manipulation
Chapter 1. Include Files 3	Data Areas
	Message Catalogs
<assert.h></assert.h>	Regular Expression
<pre><ctype.h></ctype.h></pre>	abort() — Stop a Program
<decimal.h></decimal.h>	abs() — Calculate Integer Absolute Value 3
<pre><errno.h></errno.h></pre>	acos() — Calculate Arccosine 4
<pre><except.h></except.h></pre>	asctime() — Convert Time to Character String 4
<float.h></float.h>	asctime_r() — Convert Time to Character String
<pre><langinfo.h></langinfo.h></pre>	(Restartable)
<pre><li><li>!mits.h&gt;</li></li></pre>	asin() — Calculate Arcsine
<locale.h></locale.h>	assert() — Verify Condition
<math.h></math.h>	atan() – atan2() — Calculate Arctangent 4
<mallocinfo.h></mallocinfo.h>	atexit() — Record Program Ending Function 4
<monetary.h></monetary.h>	atof() — Convert Character String to Float 4
<nl_types.h></nl_types.h>	atoi() — Convert Character String to Integer 5
<pre><pointer.h></pointer.h></pre>	atol() — atoll() — Convert Character String to Long
<recio.h></recio.h>	or Long Long Integer 5
<regex.h></regex.h>	Bessel Functions 5
<setjmp.h></setjmp.h>	bsearch() — Search Arrays 5
<pre><signal.h></signal.h></pre>	btowc() — Convert Single Byte to Wide Character 5
<stdarg.h></stdarg.h>	_C_Get_Ssn_Handle() — Handle to C Session 5
<stddef.h></stddef.h>	calloc() — Reserve and Initialize Storage 5
<stdio.h></stdio.h>	catclose() — Close Message Catalog 5
<stdlib.h></stdlib.h>	catgets() — Retrieve a Message from a Message
<string.h></string.h>	Catalog
<ti><ti><ti><ti><ti><ti><ti><ti><ti><ti></ti></ti></ti></ti></ti></ti></ti></ti></ti></ti>	catopen() — Open Message Catalog 6
<wchar.h></wchar.h>	ceil() — Find Integer >= Argument 6
	clearerr() — Reset Error Indicators 6
<pre><wcstr.h></wcstr.h></pre>	clock() — Determine Processor Time 6
<pre></pre> <pre><xxcvt.h></xxcvt.h></pre>	cos() — Calculate Cosine
<xxdtaa.h></xxdtaa.h>	cosh() — Calculate Hyperbolic Cosine 6
<xxenv.h></xxenv.h>	ctime() — Convert Time to Character String 6
<xxfdbk.h></xxfdbk.h>	ctime_r() — Convert Time to Character String
Machine Interface (MI) Include Files	(Restartable)
Wacture Interface (WII) Include Tiles	_C_TS_malloc_debug() — Determine amount of
Chapter 2 Library Functions 21	teraspace memory used (with optional dumps and
Chapter 2. Library Functions 21	verification)
The C/C++ Library	_C_TS_malloc_info() — Determine amount of
Error Handling	teraspace memory used
Searching and Sorting	difftime() — Compute Time Difference
Mathematical	div() — Calculate Quotient and Remainder 7
Time Manipulation	erf() – erfc() — Calculate Error Functions 7
Type Conversion	exit() — End Program
Conversion	exp() — Calculate Exponential Function 8

fabs() — Calculate Floating-Point Absolute Value 81	localtime() — Convert Time	173
fclose() — Close Stream	localtime_r() — Convert Time (Restartable)	
fdopen() — Associates Stream With File Descriptor 83	log() — Calculate Natural Logarithm	
feof() — Test End-of-File Indicator	log10() — Calculate Base 10 Logarithm	
ferror() — Test for Read/Write Errors	_ltoa - Convert Long Integer to String	
fflush() — Write Buffer to File	longimp() — Restore Stack Environment	
fgetc() — Read a Character	malloc() — Reserve Storage Block	
fgetpos() — Get File Position	mblen() — Determine Length of a Multibyte	100
fgets() — Read a String	Character	182
fgetwc() — Read Wide Character from Stream	mbrlen() — Determine Length of a Multibyte	102
	Character (Restartable)	102
fgetws() — Read Wide-Character String from Stream 96		103
fileno() — Determine File Handle	mbrtowc() — Convert a Multibyte Character to a	107
floor() —Find Integer <=Argument	Wide Character (Restartable)	
fmod() — Calculate Floating-Point Remainder 99	,	190
fopen() — Open Files	mbsrtowcs() — Convert a Multibyte String to a	101
fprintf() — Write Formatted Data to a Stream 108	Wide Character String (Restartable)	191
fputc() — Write Character	mbstowcs() — Convert a Multibyte String to a	100
_fputchar - Write Character	Wide Character String	192
fputs() — Write String	mbtowc() — Convert Multibyte Character to a	
fputwc() — Write Wide Character	Wide Character	
fputws() — Write Wide-Character String 115	memchr() — Search Buffer	
fread() — Read Items	memcmp() — Compare Buffers	
free() — Release Storage Blocks	memcpy() — Copy Bytes	
freopen() — Redirect Open Files	memicmp() - Compare Bytes	
frexp() — Separate Floating-Point Value 122	memmove() — Copy Bytes	
fscanf() — Read Formatted Data	memset() — Set Bytes to Value	
fseek() — fseeko() — Reposition File Position 124	mktime() — Convert Local Time	
fsetpos() — Set File Position	modf() — Separate Floating-Point Value	205
ftell() — ftello() — Get Current Position 128	nl_langinfo() —Retrieve Locale Information	
fwide() — Determine Stream Orientation 130	perror() — Print Error Message	
fwprintf() — Format Data as Wide Characters and	pow() — Compute Power	210
Write to a Stream	printf() — Print Formatted Characters	211
fwrite() — Write Items	putc() – putchar() — Write a Character	221
fwscanf() — Read Data from Stream Using Wide	putenv() — Change/Add Environment Variables	223
Character	puts() — Write a String	224
gamma() — Gamma Function	putwc() — Write Wide Character	
_gcvt - Convert Floating-Point to String 141	putwchar() — Write Wide Character to stdout	
getc() – getchar() — Read a Character 142	qsort() — Sort Array	
getenv() — Search for Environment Variables 144	QXXCHGDA() —Change Data Area	
_GetExcData() — Get Exception Data 145	QXXDTOP() — Convert Double to Packed Decimal	
gets() — Read a Line	QXXDTOZ() —Convert Double to Zoned Decimal	
getwc() — Read Wide Character from Stream 147	QXXITOP() —Convert Integer to Packed Decimal	233
getwchar() — Get Wide Character from stdin 149	QXXITOZ() —Convert Integer to Zoned Decimal	233
gmtime() — Convert Time	QXXPTOD() —Convert Packed Decimal to Double	234
gmtime_r() — Convert Time (Restartable) 153	QXXPTOI() —Convert Packed Decimal to Integer	235
hypot() — Calculate Hypotenuse	QXXRTVDA() —Retrieve Data Area	236
isalnum() - isxdigit() — Test Integer Value 156	QXXZTOD() —Convert Zoned Decimal to Double	237
isascii() — Test for Character Representable as	QXXZTOI() —Convert Zoned Decimal to Integer	238
ASCII Value	raise() — Send Signal	238
isblank() — Test for Blank or Tab Character 159	rand(), rand_r() — Generate Random Number	239
iswalnum() to iswxdigit() — Test Wide Integer		240
Value		241
iswctype() — Test for Character Property 162	_Rcommit() —Commit Current Record	
	_Rdelete() —Delete a Record	
_itoa - Convert Integer to String 163 labs() — llabs() — Calculate Absolute Value of	_Rdevatr() —Get Device Attributes	
Long and Long Long Integer	realloc() — Change Reserved Storage Block Size	247
ldexp() — Multiply by a Power of Two 166		250
ldiv() — lldiv() — Perform Long and Long Long	regerror() — Return Error Message for Regular	252
Division	Expression	
localeconv() — Retrieve Information from the Environment 168	regexec() — Execute Compiled Regular Expression	253 256
Environment 168	regfree() — Free Memory for Regular Expression	/.DD

7	strftime() — Convert Date/Time to String	354
7	stricmp() - Compare Strings without Case	
)		
)		358
L		
<u> </u>		
Į.		
5		
3	strncpy() — Copy Strings	364
L	strnicmp - Compare Substrings Without Case	
5		
5		
7		369
)		
L		373
Į.		
3		
)		
<u> </u>		
3		379
5		
7		380
)		
)		384
2		
Į.		
5		
)		
		393
,		20.4
		395
		390
	Character Case	207
		398
	0 0	377
		401
		101
		402
	vfprintf() — Print Argument Data to Stream	
) I		
)	vfscanf() — Read Formatted Data	400
L	vfwprintf() — Format Argument Data as Wide	
<u>)</u>	vfwprintf() — Format Argument Data as Wide Characters and Write to a Stream	407
L	vfwprintf() — Format Argument Data as Wide Characters and Write to a Stream	407 409
<u>2</u> 3	vfwprintf() — Format Argument Data as Wide Characters and Write to a Stream vfwscanf() — Read Formatted Wide Character Data vprintf() — Print Argument Data	407 409 411
2 3   5	vfwprintf() — Format Argument Data as Wide Characters and Write to a Stream vfwscanf() — Read Formatted Wide Character Data vprintf() — Print Argument Data	407 409 411 412
2 3   5	vfwprintf() — Format Argument Data as Wide Characters and Write to a Stream vfwscanf() — Read Formatted Wide Character Data vprintf() — Print Argument Data vscanf() — Read Formatted Data vsnprintf() — Print Argument Data to Buffer	407 409 411 412 414
2 2 3   5   6	vfwprintf() — Format Argument Data as Wide Characters and Write to a Stream vfwscanf() — Read Formatted Wide Character Data vprintf() — Print Argument Data vscanf() — Read Formatted Data	407 409 411 412 414 415
2 3   5   6 7	vfwprintf() — Format Argument Data as Wide Characters and Write to a Stream vfwscanf() — Read Formatted Wide Character Data vprintf() — Print Argument Data	407 409 411 412 414 415
2 2 3   5   6	vfwprintf() — Format Argument Data as Wide Characters and Write to a Stream vfwscanf() — Read Formatted Wide Character Data vprintf() — Print Argument Data vscanf() — Read Formatted Data	407 409 411 412 414 415 416
		stricmp() - Compare Strings without Case Sensitivity strlen() — Determine String Length strncasecmp() — Compare Strings without Case Sensitivity strncat() — Concatenate Strings strncmp() — Compare Strings strncmp() — Compare Strings strncmp() — Compare Strings strncmp() — Compare Substrings strncmp() — Compare Substrings Without Case Sensitivity strnset - strset - Set Characters in String strpbrk() — Find Characters in String strptime() — Convert String to Date/Time strrchr() — Locate Last Occurrence of Character in String strspn() — Find Offset of First Non-matching Character. strstr() — Locate Substring strtod() — Convert Character String to Double strtok() — Tokenize String strtok() — Tokenize String (Restartable) strtol() — strtoll() — Convert Character String to Long and Long Long Integer stroul() — strtoull() — Convert Character String to Unsigned Long and Unsigned Long Long Integer strxfrm() — Transform String swprintf() — Format and Write Wide Characters to Buffer swscanf() — Read Wide Character Data system() — Execute a Command tan() — Calculate Tangent time() — Determine Current Time tmpfile() — Create Temporary File tmpnam() — Produce Temporary File Name toascii() — Convert Character to Character Representable by ASCII tolower() - toupper() — Convert Character Case towctrans() — Translate Wide Character towlower() - toupper() — Convert Wide Character Caseultoa - Convert Unsigned Long Integer to String unget() — Push Character onto Input Stream ungetwc() — Push Character onto Input Stream

vswscanf() — Read Formatted Wide Character		wcwidth() — Determine the Display Width of a	
Data	420	Wide Character	<del>1</del> 75
vwprintf() — Format Argument Data as Wide		wfopen() —Open Files	176
Characters and Print	422	wmemchr() —Locate Wide Character in	
vwscanf() — Read Formatted Wide Character Data		Wide-Character Buffer	176
wcrtomb() — Convert a Wide Character to a	423		177 177
Multibyte Character (Restartable)	125		
		wmemcpy() —Copy Wide-Character Buffer 4	
wcscat() — Concatenate Wide-Character Strings		wmemmove() — Copy Wide-Character Buffer 4	
wcschr() — Search for Wide Character		wmemset() — Set Wide Character Buffer to a Value 4	180
wcscmp() — Compare Wide-Character Strings		wprintf() — Format Data as Wide Characters and	
wcscoll() —Language Collation String Comparison		Print	181
wcscpy() — Copy Wide-Character Strings	435	wscanf() — Read Data Using Wide-Character	
wcscspn() — Find Offset of First Wide-Character		Format String	182
Match	436	<u> </u>	
wcsftime() — Convert to Formatted Date and Time		Chapter 3. Run-Time Considerations 4	85
_wcsicmp() — Compare Wide Character Strings		errno Macros	
without Case Sensitivity.	439		100
wcslen() — Calculate Length of Wide-Character	10)	errno Values for Integrated File System Enabled C	405
String	440	Stream I/O	187
wcslocaleconv() — Retrieve Wide Locale	110	Record Input and Output Error Macro to Exception	
	1.11	Mapping	
Information		Signal Handling Action Definitions	
wcsncat() — Concatenate Wide-Character Strings	442	Signal to iSeries Exception Mapping 4	
wcsncmp() — Compare Wide-Character Strings	443	Cancel Handler Reason Codes	193
wcsncpy() — Copy Wide-Character Strings	445	Exception Classes	<del>1</del> 95
_wcsnicmp() — Compare Wide Character Strings		Data Type Compatibility	
without Case Sensitivity	446	Run-time Character Set	503
wcspbrk() — Locate Wide Characters in String	447	Asynchronous Signal Model 5	
wcsptime()— Convert Wide Character String to	1	Unicode Support	
Date/Time	448	Reasons to Use Unicode Support	
wcsrchr() — Locate Last Occurrence of Wide	i	Pseudo CCSID Neutrality	
Character in String	450 ¦		
wcsrtombs() — Convert Wide Character String to		Standard Files	
Multibyte String (Restartable)	451	Considerations	
wcsspn() — Find Offset of First Non-matching	101	Default File CCSID	
Wide Character	453 I	Newline Character	
		Conversion Errors	509
wcsstr() — Locate Wide-Character Substring	433		
wcstod() — Convert Wide-Character String to	4==	Part 2. Appendixes 5	11
Double		Turt 2: Apportuixoo :	• •
wcstok() — Tokenize Wide-Character String	457	A 12 A 12 P 12 1	
wcstol() — wcstoll() — Convert Wide Character		Appendix A. Library Functions and	
String to Long and Long Long Integer	458	Extensions 5	13
wcstombs() — Convert Wide-Character String to		Standard C Library Functions Table, By Name 5	
Multibyte String	460	ILE C Library Extensions to C Library Functions	
wcstoul() — wcstoull() — Convert WideCharacter		Table	529
String to Unsigned Long and Unsigned Long Long		idole	,_,
Integer	463	Association D. Martines	^^
wcswcs() — Locate Wide-Character Substring		Appendix B. Notices 5	
wcswidth() — Determine the Display Width of a	100	Programming Interface Information	
	466	Trademarks	535
	467		
wcsxfrm() — Transform a Wide-Character String		Bibliography 5	37
wctob() — Convert Wide Character to Byte	400		٠.
wctomb() — Convert Wide Character to Multibyte	4.60	Index.	^^
Character		Index	39
wctrans() —Get Handle for Character Mapping	470		
wctype() — Get Handle for Character Property			
Classification	472		

# **Tables**

Grouping Example	70 2	20.	Exception Classes	495
				497
				499
				499
				500
				501
			71 1	
			O	502
•			*	502
	89 2			
				502
· ·				503
				513
			*	
ĕ	94			
	Monetary Formatting Example	Monetary Formatting Example	Monetary Formatting Example	Monetary Formatting Example. 171 21. ILE C Data Type Compatibility with ILE RPG Monetary Fields 171 22. ILE C Data Type Compatibility with ILE CD COBOL

# **About ILE C/C++ Run-time Library Functions (SC41-5607)**

This book provides reference information about:

- Include files
- · Run-time functions
- Run-time considerations

Use this book as a reference when you write Integrated Language Environment (ILE) C and C++ applications.

This book does not describe how to program in the C or C++ programming languages, nor does it explain the concepts of ILE. Companion publications for this reference are:

- C/C++ Legacy Class Libraries Reference, SC09-7652-01
- ILE Concepts, SC41-5606-07
- ILE C/C++ for AS/400 MI Library Reference, SC09-2418-00
- Standard C/C++ Library Reference, SC09-4949-01
- WebSphere Development Studio: ILE C/C++ Compiler Reference, SC09-4816-02
- WebSphere Development Studio: ILE C/C++ Language Reference, SC09-7852-00
- WebSphere Development Studio: ILE C/C++ Programmer's Guide, SC09-2712-04

For other prerequisite and related information, see "Prerequisite and related information" on page x and the "Bibliography" on page 537.

# Who should read this book

This book is intended for programmers who are familiar with the C/C++ programming language and who want to write or maintain ILE C/C++ applications. You must have experience in using applicable iSeries menus, and displays or control language (CL) commands. You also need knowledge of Integrated Language Environment as explained in the *ILE Concepts* manual.

# A note about examples

The examples in this book that illustrate the use of library functions are written in a simple style. The examples do not demonstrate all possible uses of C/C++ language constructs. Some examples are only code fragments and do not compile without additional code.

All complete runnable examples for library functions and machine interface instructions are in library QCPPLE, in source file QACSRC. Each example name is the same as the function name or instruction name. For example, the source code for the example illustrating the use of the <code>Rcommit()</code> function in this book is in library QCPPLE, file QACSRC, member RCOMMIT. The QSYSINC library must be installed.

# Prerequisite and related information

Use the iSeries Information Center as your starting point for iSeries technical information.

You can access the Information Center two ways:

- From the following Web site: http://www.ibm.com/eserver/iseries/infocenter
- From the iSeries Information Center, SK3T-4091-04 CD-ROM. This CD-ROM ships with your new iSeries hardware or IBM Operating System/400 software upgrade order. You can also order the CD-ROM from the IBM Publications Center: http://www.ibm.com/shop/publications/order

The iSeries Information Center contains new and updated iSeries information such as software and hardware installation, Linux, WebSphere, Java, high availability, database, logical partitions, CL commands, and system application programming interfaces (APIs). In addition, it provides advisors and finders to assist in planning, troubleshooting, and configuring your iSeries hardware and software.

With every new hardware order, you receive the iSeries Setup and Operations CD-ROM, SK3T-4098-02. This CD-ROM contains IBM @server IBM e(logo)server iSeries Access for Windows and the EZ-Setup wizard. iSeries Access Family offers a powerful set of client and server capabilities for connecting PCs to iSeries servers. The EZ-Setup wizard automates many of the iSeries setup tasks.

For other related information, see the "Bibliography" on page 537.

# How to send your comments

Your feedback is important in helping to provide the most accurate and high-quality information. If you have any comments about this book or any other iSeries documentation, fill out the readers' comment form at the back of this book.

- · If you prefer to send comments by mail, use the readers' comment form with the address that is printed on the back. If you are mailing a readers' comment form from a country or region other than the United States, you can give the form to the local IBM branch office or IBM representative for postage-paid mailing.
- If you prefer to send comments by FAX, use either of the following numbers:
  - United States, Canada, and Puerto Rico: 1-800-937-3430
  - Other countries or regions: 1-507-253-5192
- If you prefer to send comments electronically, use one of these e-mail addresses:
  - Comments on books:

RCHCLERK@us.ibm.com

Comments on the iSeries Information Center:

RCHINFOC@us.ibm.com

Be sure to include the following:

- The name of the book or iSeries Information Center topic.
- The publication number of a book.
- The page number or topic of a book to which your comment applies.

# **Part 1. Run-Time Library Functions**

# **Chapter 1. Include Files**

The include files that are provided with the run time library contain macro and constant definitions, type definitions, and function declarations. Some functions require definitions and declarations from include files to work properly. The inclusion of files is optional, as long as the necessary statements from the files are coded directly into the source.

This section describes each include file, explains its contents, and lists the functions that are declared in the file.

The QSYSINC (system openness includes) library must be installed on your iSeries system. QSYSINC contains include files useful for C/C++ users, such as system API, Dynamic Screen Manager (DSM), and LE header files. The QSYSINC library contains header files that include the prototypes and templates for the MI built-ins and the ILE C/C++ MI functions. See the ILE C/C++ for AS/400 MI Library Reference for more information about these header files.

# <assert.h>

The <assert.h> include file defines the assert macro. You must include assert.h when you use assert.

The definition of assert is in an #ifndef preprocessor block. If you have not defined the identifier NDEBUG through a #define directive or on the compilation command, the assert macro tests the assertion expression. If the assertion is false, the system prints a message to stderr, and raises an abort signal for the program. The system also does a Dump Job (DMPJOB) OUTPUT(\*PRINT) when the assertion is false.

If NDEBUG is defined, assert is defined to do nothing. You can suppress program assertions by defining NDEBUG.

# <ctype.h>

The <ctype.h> include file defines functions that are used in character classification. The functions that are defined in <ctype.h> are:

isascii <sup>1</sup>	isblank <sup>2</sup>	isgraph	ispunct	$toascii^1$
isalnum	iscntrl	islower	isspace	tolower
isalpha	isdigit	isprint	isupper	toupper
			isxdiait	

**Note:** <sup>1</sup> These functions are not available when LOCALETYPE(\*CLD) is specified on the compilation command..

**Note:** <sup>2</sup> This function is applicable to C++ only.

### <decimal.h>

The <decimal.h> include file contains definitions of constants that specify the ranges of the packed decimal type and its attributes. The <decimal.h> file must be included with a #include directive in your source code if you use the keywords decimal, digitsof, or precisionof.

### <errno.h>

The <errno.h> include file defines macros that are set to the errno variable. The <errno.h> include file defines macros for values that are used for error reporting in the C library functions and defines the macro errno. An integer value can be assigned to errno, and its value can be tested during run time. See "Checking the Errno Value" in the WebSphere Development Studio: ILE C/C++ Programmer's Guide for information about displaying the current errno value.

**Note:** To test the value of errno after library function calls, set it to 0 before the call because its value may not be reset during the call.

# <except.h>

The <except.h> include file declares types and macros that are used in ILE C exception handling.

The definition of \_INTRPT\_Hndlr\_Parms\_T is:

```
typedef Packed struct {
                  Block Size;
  unsigned int
  _INVFLAGS_T
                  Tgt Flags;
                  reserved[8];
  INVPTR
                  Target;
 _INVPTR
                  Source;
  SPCPTR
                  Com_Area;
 char
                  Compare Data[32];
  char
                  Msg Id[7];
  char
                  reserved1;
  INTRPT Mask T Mask;
                  Msg Ref Key;
 unsigned int
 unsigned short Exception Id;
 unsigned short Compare Data Len;
                  Signal Class;
 char
                  Priority;
 char
 short
                  Severity;
 char
                  reserved3[4];
  int
                  Msg Data Len;
                  Mch_Dep_Data[10];
 char
                  Tgt_Inv_Type;
 char
  SUSPENDPTR
                  Tgt Suspend;
                  Ex Data[48];
} INTRPT Hndlr Parms T;
```

#### Element

### Description

#### Block\_Size

The size of the parameter block passed to the exception handler.

#### Tgt\_Flags

Contains flags that are used by the system.

#### reserved

An eight byte reserved field.

**Target** An invocation pointer to the call stack entry that enabled the exception handler.

#### Source

An invocation pointer to the call stack entry that caused the exception. If that call stack entry no longer exists, then this is a pointer to the call stack entry where control resumes when the exception is handled.

#### Com\_Area

A pointer to the communications area variable specified as the second parameter on the #pragma exception\_handler. If a communication area was not specified, this value is NULL.

#### Compare\_Data

The compare data consists of 4 bytes of message prefix, for example CPF, MCH, followed by 28 bytes which are taken from the message data of the related message. In the case where the message data is greater than 28 these are the first 28 bytes. For MCH messages, these are the first 28 bytes of the exception related data that is returned by the system (substitution text).

#### Msg\_Id

A message identifier, for example CPF123D. \*STATUS message types are not updated in this field.

#### reserved1

A 1 byte pad.

**Mask** This is an 8-byte exception mask, identifying the type of the exception that occurred, for example a decimal data error. The possible types are shown in Table 20 on page 495.

#### Msg\_Ref\_Key

A key used to uniquely identify the message.

### Exception\_Id

Binary value of the exception id, for example, 0x123D. To display value, use conversion specifier %x as information is stored in hex value.

#### Compare\_Data\_Len

The length of the compare data.

### Signal\_Class

Internal signal class.

#### **Priority**

The handler priority.

### Severity

The message severity.

#### reserved3

A four-byte reserved field.

#### Msg\_Data\_Len

The length of available message data.

#### Mch\_Dep\_Data

Machine-dependent data.

#### Tgt\_Inv\_Type

Invocation type. Macros are defined in <mimchobs.h>.

# Tgt\_Suspend

Suspend pointer of the target.

#### Ex\_Data

The first 48 bytes of exception data.

The definition of \_CNL\_Hndlr\_Parms\_T is:

#### Element

#### Description

#### Block\_Size

The size of the parameter block passed to the cancel handler.

#### Inv\_Flags

Contains flags that are used by the system.

#### reserved

An eight byte reserved field.

#### Invocation

An invocation pointer to the invocation that is being cancelled.

#### Com Area

A pointer to the handler communications area defined by the cancel handler

**Mask** A 4 byte value indicating the cancel reason.

The following built-ins are defined in <except.h>:

#### **Built-in**

### Description

#### EXBDY

The purpose of the \_\_EXBDY built-in or \_EXBDY macro is to act as a boundary for exception-sensitive operations. An exception-sensitive operation is one that may signal an exception. An EXBDY enables programmers to selectively suppress optimizations that do code motion. For example, a divide is an exception-sensitive operation because it can signal a divide-by-zero. An execution path containing both an EXBDY and a divide will perform the two in the same order with or without optimization. For example:

```
b = exp1;
c = exp2;
...
_EXBDY();
a = b/c;
```

### VBDY

The purpose of a \_\_VBDY built-in or \_VBDY macro is to ensure the home storage locations are current for variables that are potentially used on exception paths. This ensures the visibility of the current values of variables in exception handlers. A VBDY enables programmers to selectively suppress optimizations, such as redundant store elimination and forward store motion to enforce sequential consistency of variable updates. In the following example, the VBDYs ensure that state is in it's home storage location before each block of code that may signal an exception. A VBDY is often used in combination with an EXBDY to ensure that earlier assignments to state variables really update home storage locations and that later exception sensitive operations are not moved before these assignments.

```
state = 1;
 VBDY();
 7* Do stuff that may signal an exception.
                                                        */
 state = 2;
 VBDY();
\overline{/*} More stuff that may signal an exception.
                                                         */
state = 3;
VBDY();
```

For more information on built-ins, see the ILE C/C++ for AS/400 MI Library Reference.

# <float.h>

The <float.h> include file defines constants that specify the ranges of floating-point data types. For example, the maximum number of digits for objects of type double or the minimum exponent for objects of type float.

# <langinfo.h>

The <langinfo.h> include file contains the declarations and definitions that are used by nl\_langinfo.

### limits.h>

The <1imits.h> include file defines constants that specify the ranges of integer and character data types. For example, the maximum value for an object of type char.

# <locale.h>

ı

The <locale.h> include file declares the setlocale(), localeconv(), and wcslocaleconv() library functions. These functions are useful for changing the C locale when you are creating applications for international markets.

The <locale.h> include file also declares the type struct lconv and the following macro definitions:

NULL	LC_ALL	LC_C	LC_C_FRANCE
LC_C_GERMANY	LC_C_ITALY	LC_C_SPAIN	LC_C_UK
LC_C_USA	LC_COLLATE	LC_CTYPE	LC_MESSAGES
LC_MONETARY	LC_NUMERIC	LC_TIME	LC_TOD
LC_UCS2_ALL	LC_UCS2_COLLATE	LC_UCS2_CTYPE	LC_UNI_ALL
LC_UNI_COLLATE	LC_UNI_CTYPE	LC_UNI_TIME	LC_UNI_NUMERIC
LC_UNI_MESSAGES	LC_UNI_MONITARY	LC_UNI_TOD	

# <math.h>

The <math.h> include file declares all the floating-point math functions:

acos	cos	floor	log	sqrt
asin	cosh	fmod	log10	tan
atan	erf	frexp	modf	tanh
atan2	erfc	gamma	pow	
Bessel	exp	hypot	sin	
ceil	fabs	ldexp	sinh	

#### Notes:

- 1. The Bessel functions are a group of functions named j0, j1, jn, y0, y1, and yn
- 2. Floating point numbers are only guaranteed 15 significant digits. This can greatly affect expected results if multiple floating point numbers are used in a calculation.

<math.h> defines the macro HUGE\_VAL, which expands to a positive double expression, and possibly to infinity on systems that support infinity.

For all mathematical functions, a **domain error** occurs when an input argument is outside the range of values that are allowed for that function. In the event of a domain error, errno is set to the value of EDOM.

A range error occurs if the result of the function cannot be represented in a double value. If the magnitude of the result is too large (overflow), the function returns the positive or negative value of the macro HUGE\_VAL, and sets errno to ERANGE. If the result is too small (underflow), the function returns zero.

### <mallocinfo.h>

Include file with \_C\_TS\_malloc\_info and \_C\_TS\_malloc\_debug.

# <monetary.h>

The <monetary.h> header file contains declarations and definitions that are related to the output of monetary quantities. The following monetary functions are defined: strfmon() and wcsfmon(). The strfmon() function is not available when LOCALETYPE(\*CLD) is specified on the compilation command. The wcsfmon() function is available only when LOCALETYPE(\*LOCALEUTF) is specified on the compilation command.

# <nl\_types.h>

The <nl\_types.h> header file contains catalog definitions and the following catalog functions: catclose(), catgets(), and catopen(). These definitions are not available when either LOCALETYPE(\*CLD) or SYSIFCOPT(\*NOIFSIO) is specified on the compilation command.

# <pointer.h>

The <pointer.h> include file contains typedefs and pragma directives for the iSeries<sup>™</sup> pointer types: space pointer, open pointer, invocation pointer, label pointer, system pointer, and suspend pointer. The typedefs \_ANYPTR and \_SPCPTRCN are also defined in <pointer.h>.

### <recio.h>

The <recio.h> include file defines the types and macros, and prototypes functions for all the ILE C record input and output (I/O) operations.

The following functions are defined in <recio.h>:

_Racquire	_Rclose	_Rcommit	_Rdelete
_Rdevatr	_Rfeod	_Rfeov	_Rformat
_Rindara	_Riofbk	_Rlocate	_Ropen

_Ropnfbk	_Rpgmdev	_Rreadd	_Rreadf		
_Rreadindv	_Rreadk	_Rreadl	_Rreadn		
_Rreadnc	_Rreadp	_Rreads	_Rrelease		
_Rrlslck	_Rrollbck	_Rupdate	_Rupfb		
_Rwrite	_Rwrited	_Rwriterd	_Rwrread		
The following posi	tioning macros are de	fined in recio.h:			
END	END_FRC	FIRST	KEY_EQ		
KEY_GE	KEY GT	KEY_LE	KEY_LT		
KEY_NEXTEQ	KEY_NEXTUNQ	KEY_PREVEQ	KEY_PREVUNQ		
KEY_LAST	KEY_NEXT	NO_POSITION	PREVIOUS		
PRIOR	RRN_EQ	START	START_FRC		
LAST	NEXT				
The following mac	ros are defined in rec	io.h:			
DATA_ONLY	DFT	NO_LOCK	NULL_KEY_MAP		
	<del></del>				
The following dire	ctional macros are def	ined in recio.h:			
DE LO MENT	DE LO DDELL				
READ_NEXT	READ_PREV				
The following functions and macros support locate or move mode:					
	1				
_Rreadd	_Rreadf	_Rreadindv	_Rreadk		
_Rreadd _Rreadl	_	_Rreadindv _Rreadnc	_Rreadk _Rreadp		
<del>-</del>	_Rreadf	<del>-</del>			
_Rreadl	_Rreadf _Rreadn	_Rreadnc	_Rreadp		

Any of the record I/O functions that include a buffer parameter may work in move mode or locate mode. In move mode, data is moved between the user user-supplied buffer and the system buffer. In locate mode, the user must access the data in the system buffer. Pointers to the system buffers are exposed in the \_RFILE structure. To specify that locate mode is being used, the buffer parameter of the record I/O function is coded as NULL.

A number of the functions include a size parameter. For move mode, this is the number of data bytes that are copied between the user-supplied buffer and the system buffer. All of the record I/O functions work with one record at a time regardless of the size that is specified. The size of this record is defined by the file description. It may not be equal to the size parameter that is specified by the user on the call to the record I/O functions. The amount of data that is moved between buffers is equal to the record length of the current record format or specified minimum size, whichever is smaller. The size parameter is ignored for locate mode.

The following types are defined in recio.h:

### Information for controlling opened record I/O operations

```
typedef _Packed struct {
 char
                              reserved1[16];
 volatile void *const *const in buf;
```

```
volatile void *const *const out buf;
                               reserved2[48];
 char
  RIOFB T
                               riofb;
 char
                               reserved3[32];
 const unsigned int
                               buf length;
                               reserved4[28];
 volatile char *const
                               in null map;
 volatile char *const
                               out null map;
 volatile char *const
                               null_key_map;
 char
                               reserved5[48];
 const int
                               min length;
 short
                               null map len;
                               null key map len;
 short
 char
                               reserved6[8];
} RFILE;
```

#### **Element** Description

in\_null\_map Specifies which fields are to be considered NULL

when you read from a database file.

out\_null\_map Specifies which fields are to be considered NULL

when you write to a database file.

null\_key\_map
Specifies which fields contain NULL if you are

reading a database by key.

null\_map\_len Specifies the lengths of the in\_null\_map and

out\_null\_map.

**null\_key\_map\_len** Specifies the length of the null\_key\_map.

#### Record I/O Feedback Information

```
typedef struct {
 unsigned char
                   *key;
  Sys Struct T
                   *sysparm;
 unsigned long
                   rrn;
 long
                   num bytes;
 short
                   blk count;
                   blk filled_by;
 char
 int
                   dup key :1;
                  icf locate :1;
 int
                  reserved1 :6;
 int
 char
                  reserved2[20];
}_RIOFB_T;
```

#### **Element** Description

key

If you are processing a file using a keyed sequence access path, this field contains a pointer to the key value of the record successfully positioned to, read

or written

sysparm This field is a pointer to the major and minor

return code for ICF, display, and printer files.

rrn This field contains the relative record number of

the record that was successfully positioned to, read

or written.

**num\_bytes**This field contains the number of bytes that are

read or are written.

blk\_count This field contains the number of records that

remain in the block. If the file is open for input, blkrcd=y is specified, and a read function is called,

this field will be updated with the number of

records remaining in the block.

#### blk\_filled\_by

This field indicates the operation that filled the block. If the file is open for input, blkrcd=y is specified, and a read function is called. This field will be set to the \_\_READ\_NEXT macro if the \_Rreadn function filled the block or to the \_\_READ\_PREV macro if the \_Rreadp function filled the block.

#### System-Specific Information

```
typedef struct {
 void
                    *sysparm ext;
  _Maj_Min_rc_T
                  _Maj_Min;
 char
                   reserved1[12];
} _Sys_Struct_T;
```

#### Major and Minor Return Codes

```
typedef struct {
     char major_rc[2];
     char
            minor_rc[2];
} _Maj_Min_rc_T;
```

The following macros are defined in recio.h:

FILENAME MAX Expands to an integral constant expression that is

> the size of a character array large enough to hold the longest file name. This is the same as the

stream I/O macro.

\_ROPEN\_MAX Expands to an integral constant expression that is

the maximum number of files that can be opened

simultaneously.

The following null field macros are defined in recio.h:

#### Element

### Description

#### \_CLEAR\_NULL\_MAP(file, type)

Clears the null output field map that indicates that there are no null fields in the record to be written to file. type is a typedef that corresponds to the null field map for the current record format.

#### CLEAR UPDATE NULL MAP(file, type)

Clears the null input field map that indicates that no null fields are in the record to be written to file. type is a typedef that corresponds to the null field map for the current record format.

#### \_QRY\_NULL\_MAP(file, type)

Returns the number of fields that are null in the previously read record. type is a typedef that corresponds to the null field map for the current record format.

### \_CLEAR\_NULL\_KEY\_MAP(file, type)

Clears the null key field map so that it indicates no null key fields in the record to be written to file. type is a typedef that corresponds to the null key field map for the current record format.

### \_SET\_NULL\_MAP\_FIELD(file, type, field)

Sets the specified field in the output null field map so that *field* is considered NULL when the record is written to file.

#### \_SET\_UPDATE\_NULL\_MAP\_FIELD(file, type, field)

Sets the specified field in the input null field map so that field is considered null when the record is written to file. type is a typedef that corresponds to the null key field map for the record format.

#### \_QRY\_NULL\_MAP\_FIELD(file, type, field)

Returns 1 if the specified field in the null input field map indicates that the field is to be considered null in the previously read record. If field is not null, it returns zero. type is a typedef that corresponds to the NULL key field map for the current record format.

### \_SET\_NULL\_KEY\_MAP\_FIELD(file, type, field)

Sets the specified field map that indicates that the field will be considered null when the record is read from *file*. type is a typedef that corresponds to the null key field map for the current record format.

#### \_QRY\_NULL\_KEY\_MAP(file, type)

Returns the number of fields that are null in the key of the previously read record. type is a typedef that corresponds to the null field map for the current record format.

#### \_QRY\_NULL\_KEY\_MAP\_FIELD(file, type, field)

Returns 1 if the specified field in the null key field map indicates that field is to be considered null in the previously read record. If field is not null, it returns zero. type is a typedef that corresponds to the null key field map for the current record format.

# <regex.h>

The <regex.h> include file defines the following regular expression functions:

regcomp() regerror() regexec() regfree()

The <regex.h> include file also declares the regmatch\_t type, the regex\_t type, which is capable of storing a compiled regular expression, and the following macros:

Values of the *cflags* parameter of the regcomp() function:

REG\_BASIC REG\_EXTENDED REG\_ICASE REG\_NEWLINE REG NOSUB

Values of the *eflags* parameter of the regexec() function:

REG NOTBOL REG\_NOTEOL

Values of the *errcode* parameter of the regerror() function:

**REG\_NOMATCH REG BADPAT** REG ECOLLATE

REG\_ECTYPE
REG\_ESCAPE
REG\_ESUBREG
REG\_EBRACK
REG\_EPAREN
REG\_EBRACE
REG\_BADBR
REG\_ERANGE
REG\_ESPACE
REG\_BADRPT
REG\_ECHAR
REG\_EBOL
REG\_EEOL
REG\_ECOMP
REG\_ECXEC

REG\_LAST

These declarations and definitions are not available when LOCALETYPE(\*CLD) is specified on the compilation command.

# <setjmp.h>

The <setjmp.h> include file declares the setjmp() macro and longjmp function. It also defines a buffer type, jmp\_buf, that the setjmp() macro and longjmp function use to save and restore the program state.

# <signal.h>

The <signal.h> include file defines the values for signals and declares the signal() and raise() functions.

The <signal.h> include file also defines the following macros:

SIGABRT	SIG_ERR	SIGILL	SIGOTHER	SIGUSR1
SIGALL	SIGFPE	SIGINT	SIGSEGV	SIGUSR2
SIG DFL	SIG IGN	SIGIO	SIGTERM	

<signal.h> also declares the function \_GetExcData, an iSeries extension to the C
standard library.

# <stdarg.h>

The <stdarg.h> include file defines macros that allow you access to arguments in functions with variable-length argument lists: va\_arg(), va\_start(), and va\_end(). The <stdarg.h> include file also defines the type va\_list.

### <stddef.h>

The <stddef.h> include file declares the commonly used pointers, variables, and types as listed below:

### ptrdiff\_t

typedef for the type of the difference of two pointers

size\_t typedef for the type of the value that is returned by sizeof

#### wchar\_t

typedef for a wide character constant.

The <stddef.h> include file also defines the macros NULL and offsetof. NULL is a pointer that is guaranteed not to point to a data object. The offsetof macro expands to the number of bytes between a structure member and the start of the structure. The offsetof macro has the form:

```
offsetof(structure type, member)
```

The <stddef.h> include file also declares the extern variable \_EXCP\_MSGID, an iSeries extension to C.

# <stdio.h>

The <stdio.h> include file defines constants, macros, and types, and declares stream input and output functions. The stream I/O functions are:

_C_Get_Ssn_Handle	fprintf	fwrite	rename	vfwprintf <sup>1</sup>
clearerr	fputc	fwscanf <sup>1</sup>	rewind	$vfwscanf^1$
fclose	_fputchar	getc	scanf	vprintf
fdopen <sup>2</sup>	fputs	getchargets	setbuf	vscanf
feof	fputwc¹	getwc <sup>1</sup>	setvbuf	vsscanfvsnprintf
ferror	fputws <sup>1</sup>	getwchar <sup>1</sup>	snprintf	vsprintf
fflush	fread	perror	sprintf	vwprintf <sup>1</sup>
fgetc	freopen	printf	sscanf	$vwscanf^1$
fgetpos	fscanf	putc	tmpfile	wfopen <sup>2</sup>
fgets	fseek	putchar	tmpnam	wprintf <sup>1</sup>
fgetwc <sup>1</sup>	fsetpos	puts	ungetc	wscanf <sup>1</sup>
fgetws <sup>1</sup>	ftell	putwc <sup>1</sup>	ungetwc <sup>1</sup>	
fileno <sup>2</sup>	fwide <sup>1</sup>	putwchar <sup>1</sup>	vfprintf	
fopen	fwprintf <sup>1</sup>	remove	vfscanf	

**Note:** <sup>1</sup> These functions are not available when either

LOCALETYPE(\*CLD) or SYSIFCOPT(\*NOIFSIO) is specified on the compilation command.

Note: <sup>2</sup> These functions are available when SYSIFCOPT(\*IFSIO) is specified on the compilation command.

The <stdio.h> include file also defines the macros that are listed below. You can use these constants in your programs, but you should not alter their values.

BUFSIZ Specifies the buffer size that the setbuf library function will use when you are allocating buffers for stream I/O. This value establishes the size of system-allocated buffers and is used with setbuf.

E0F The value that is returned by an I/O function when the end of the file (or in some cases, an error) is found.

#### FOPEN MAX

The number of files that can be opened simultaneously.

#### FILENAME MAX

The longest file name that is supported. If there is no reasonable limit, FILENAME MAX will be the recommended size.

#### **L\_tmpnam**

The size of the longest temporary name that can be generated by the tmpnam function.

#### TMP MAX

The minimum number of unique file names that can be generated by the tmpnam function.

**NULL** A pointer guaranteed not to point to a data object.

The FILE structure type is defined in <stdio.h>. Stream I/O functions use a pointer to the FILE type to get access to a given stream. The system uses the information in the FILE structure to maintain the stream.

When integrated file system is enabled with a compilation parameter SYSIFCOPT(\*IFSIO), ifs.h is included into <stdio.h>.

The C standard streams stdin, stdout, and stderr are also defined in <stdio.h>.

The macros SEEK\_CUR, SEEK\_END, and SEEK\_SET expand to integral constant expressions and can be used as the third argument to fseek().

The macros \_IOFBF, \_IOLBF, and \_IONBF expand to integral constant expressions with distinct values suitable for use as the third argument to the setvbuf function.

The type fpos t is defined in <stdio.h> for use with fgetpos() and fsetpos().

See "<stddef.h>" on page 13 for more information on NULL.

# <stdlib.h>

The <stdlib.h> include file declares the following functions:

abort	div	11abs	qsort	strtoul
abs	exit	ldiv	rand	strtoull
atexit	free	lldiv	rand_r	system
atof	$\_{ t gcvt}^1$	malloc	realloc	$\_$ u $1$ toa $^1$
atoi	getenv	mblen	srand	wctomb
atol	_itoa¹	mbstowcs	strtod	wcstombs
bsearch	_ltoa¹	mbtowc	strtol	
calloc	labs	putenv	strtoll	

**Note:** <sup>1</sup> These functions are applicable to C++ only.

The <stdlib.h> include file also contains definitions for the following macros:

**NULL** The NULL pointer value.

### EXIT\_SUCCESS

Expands to 0; used by the atexit function.

#### EXIT FAILURE

Expands to 8; used by the atexit function.

#### RAND MAX

Expands to an integer that represents the largest number that the rand function can return.

### MB\_CUR\_MAX

Expands to an integral expression to represent the maximum number of bytes in a multibyte character for the current locale.

For more information on NULL and the types size\_t and wchar\_t, see "<stddef.h>" on page 13.

# <string.h>

The <string.h> include file declares the string manipulation functions:

memchr	strcat	strcspn	strncmp	$strset^1$
memcmp	strchr	$strdup^1$	strncpy	strspn
memcpy	strcmp	strerror	$strnicmp^1$	strstr
$memicmp^1$	$strcmpi^1$	$stricmp^1$	$strnset^1$	strtok
memmove	strcoll	strlen	strpbrk	strtok r
memset	strcpy	strncat	strrchr	strxfrm

Note: 1 These functions are available for C++ programs. They are available for C only when the program defines the \_\_cplusplus\_\_strings\_\_ macro

The <string.h> include file also defines the macro NULL, and the type size t.

For more information on NULL and the type size\_t, see "<stddef.h>" on page 13.

# <strings.h>

Contains the functions strcasecmp and strncasecmp

# <time.h>

The <time.h> include file declares the time and date functions:

asctime	ctime	gmtime	localtime_r	$strptime^1$
asctime_r	ctime_r	gmtime_r	mktime	time
clock	difftime	localtime	strftime	

Note: These functions are not available when LOCALETYPE(\*CLD) is specified on the compilation command.

The <time.h> include file also provides:

- A structure tm that contains the components of a calendar time. See "gmtime() — Convert Time" on page 151 for a list of the tm structure members.
- A macro CLOCKS PER SEC equal to the number per second of the value that is returned by the clock function.
- Types clock\_t, time\_t, and size\_t.
- The NULL pointer value.

For more information on NULL and the type size\_t, see "<stddef.h>" on page 13.

### <wchar.h>

Ī

The <wchar.h> header file contains declarations and definitions that are related to the manipulation of wide character strings. Any functions which deal with files are accessible if SYSIFCOPT(\*IFSIO) is specified.

btowc1	mbrlen¹	vswscanf <sup>1</sup>	$wcstoull^1$	${\sf wcsxfrm}^1$
fgetwc <sup>2</sup>	mbrtowc <sup>1</sup>	vswprintf <sup>1</sup>	wscanf <sup>2</sup>	$wctob^1$
fgetws <sup>2</sup>	mbsinit <sup>1</sup>	vwprintf <sup>2</sup>	wprintf <sup>2</sup>	wcwidth <sup>1</sup>
fputwc <sup>2</sup>	mbsrtowcs <sup>1</sup>	$wcrtomb^1$	$wcsrtombs^1$	wmemchr
fputws <sup>2</sup>	putwc²	wcscoll <sup>1</sup>	wcsstr	wmemcmp
fwide <sup>2</sup>	putwchar <sup>2</sup>	$wcsftime^1$	$wcstod^1$	wmemcpy
fwprintf <sup>2</sup>	$swprintf^1$	wcsicmp <sup>1</sup>	wcstok	wmemmove
fwscanf <sup>2</sup>	swscanf <sup>2</sup>	wcsnicmp <sup>1</sup>	wcstol <sup>1</sup>	wmemset
getwc <sup>2</sup>	ungetwc <sup>2</sup>	wcsptime <sup>3</sup>	wcstoul <sup>1</sup>	
getwchar <sup>2</sup>	vfwprintf <sup>2</sup>	wcstoll <sup>1</sup>	wcswidth <sup>1</sup>	

Note: 1 These functions are not available when LOCALETYPE(\*CLD) is specified on the compilation command.

Note: <sup>2</sup> These functions are available only when SYSIFCOPT(\*IFSIO) and LOCALETYPE(\*LOCALE) are specified on the compilation command.

Note: <sup>3</sup> These functions are available only when

LOCALETYPE(\*LOCALEUTF) is specified on the compilation command.

### <wcstr.h>

The<wcstr.h> include file declares the multibyte functions:

wcscat	wcscpy	wcsncat	wcspbrk	WCSWCS
wcschr	wcscspn	wcsncmp	wcsspn	
wcscmp	wcslen	wcsncpy	wcsrchr	

<wcstr.h> also defines the types size\_t, NULL, and wchar\_t.

For more information on NULL and the types size t and wchar t, see "<stddef.h>" on page 13.

# <wctype.h>

The <wctype.h> header file declares the following wide character functions:

iswalnum	iswgraph	iswspace	towlower	wctrans
iswalpha	iswlower	iswupper	towupper	
iswcntrl	iswprint	iswxdigit	towctrans	
iswdigit	iswpunct	iswctype	wctype	

The <wctype.h> header file also contains declarations and definitions for wide character classification. These declarations and definitions are not available when LOCALETYPE(\*CLD) is specified on the compilation command.

### <xxcvt.h>

The <xxcvt.h> include file contains the declarations that are used by the QXXDTOP, QXXDTOZ, QXXITOP, QXXITOZ, QXXPTOI, QXXPTOD, QXXZTOD, and QXXZTOI conversion functions.

### <xxdtaa.h>

The <xxdtaa.h> include file contains the declarations for the data area interface functions QXXCHGDA, QXXRTVDA, and the type DTAA NAME T.

```
The definition of _DTAA_NAME_T is:
typedef struct _DTAA_NAME_T {
        char dtaa_name[10];
        char dtaa_lib[10];
} DTAA NAME T;
```

### <xxenv.h>

The <xxenv.h> include file contains the declarations for the QPXXCALL and QPXXDLTE EPM environment handling program. ILE procedures cannot be called from this interface.

```
The definition of _ENVPGM_T is:
typedef struct _ENVPGM_T {
    char pgmname[10];
    char pgmlib[10];
} ENVPGM T;
```

### <xxfdbk.h>

The <xxfdbk.h> include file contains the declarations that are used by the OS/400<sup>®</sup> system feedback areas. To retrieve information from feedback areas, see "\_Riofbk() —Obtain I/O Feedback Information" on page 266 and "\_Ropnfbk() — Obtain Open Feedback Information" on page 275.

The following is an example of a type that is defined in the <xxfdbk.h> include file:

```
typedef _Packed struct _XXIOFB_T {
    short
                file_dep_fb_offset;
    int
                write_count;
                read count;
    int
    int
                write read count;
    int
                other io count;
    char
                reserved1;
    char
                cur operation;
    char
                rec_format[10];
                dev class[2];
    char
    char
                dev name[10];
    int
                last_io_rec_len;
                reserved2[80];
    char
    short
                num recs retrieved;
    short
                last io rec len2;
    char
                reserved3[2];
                cur blk count;
    int
                reserved4[8];
    char
} _XXIOFB_T;
```

For further information on the open feedback areas, see the File Management topic in the Information Center.

# Machine Interface (MI) Include Files

See the ILE C/C++ for AS/400 MI Library Reference for a description of the MI header files.

# **Chapter 2. Library Functions**

This chapter describes the standard C/C++ library functions and the ILE C/C++ extensions to the library functions, except for the ILE C/C++ MI functions. See the ILE C/C++ for AS/400 MI Library Reference for more information about the MI functions.

Each library function that is listed in this section contains:

- A format description that shows the include file that declares the function.
- The data type that is returned by the function.
- The required data types of the arguments to the function.

This example shows the format of the log() function:

```
#include <math.h>
double log(double x);
```

The example shows that:

- you must include the file math.h in the program.
- the log() function returns type double.
- the log() function requires an argument *x* of type double.

Examples throughout the section illustrate the use of library functions and are not necessarily complete.

This chapter lists the library functions in alphabetic order. If you are unsure of the function you want to use, see the summary of the library functions in "The C/C++ Library."

Note: All functions are considered threadsafe unless noted otherwise.

# The C/C++ Library

This chapter summarizes the available C/C++ library functions and their location in this book. It also briefly describes what the function does. Each library function is listed according to the type of function it performs.

# **Error Handling**

Function	Header File	Page	Description
assert()	assert.h	45	Prints diagnostic messages.
atexit()	stdlib.h	48	Registers a function to be executed at program end.
clearerr()	stdio.h	64	Resets error indicators.
feof()	stdio.h	86	Tests end-of-file indicator for stream input.
ferror()	stdio.h	87	Tests the error indicator for a specified stream.

Function	Header File	Page	Description
_GetExcData()	signal.h	145	Retrieves information about an exception from within a C signal handler. This function is not defined when SYSIFCOPT(*SYNCSIGNAL) is specified on the compilation command.
perror()	stdio.h	209	Prints an error message to stderr.
raise()	signal.h	238	Initiates a signal.
signal()	signal.h	330	Allows handling of an interrupt signal from the operating system.
strerror()	string.h	350	Retrieves pointer to system error message.

# **Searching and Sorting**

Function	Header File	Page	Description
bsearch()	stdlib.h	54	Performs a binary search of a sorted array.
qsort()	stdlib.h	228	Performs a quick sort on an array of elements.

# Mathematical

Function	Header File	Page	Description
abs()	stdlib.h	39	Calculates the absolute value of an integer.
ceil()	math.h	63	Calculates the double value representing the smallest integer that is greater than or equal to a number.
div()	stdlib.h	77	Calculates the quotient and remainder of an integer.
erf()	math.h	79	Calculates the error function.
erfc()	math.h	79	Calculates the error function for large numbers.
exp()	math.h	81	Calculates an exponential function.
fabs()	math.h	81	Calculates the absolute value of a floating-point number.
floor()	math.h	99	Calculates the double value representing the largest integer that is less than or equal to a number.
fmod()	math.h	99	Calculates the floating point remainder of one argument divided by another.

Function	Header File	Page	Description
frexp()	math.h	122	Separates a floating-point number into its mantissa and exponent.
gamma()	math.h	140	Calculates the gamma function.
hypot()	math.h	155	Calculates the hypotenuse.
labs()	stdlib.h	164	Calculates the absolute value of a long integer.
11abs()	stdlib.h	164	Calculates the absolute value of a long long integer.
ldexp()	math.h	166	Multiplies a floating-point number by an integral power of 2.
ldiv()	stdlib.h	166	Calculates the quotient and remainder of a long integer.
11div()	stdlib.h	166	Calculates the quotient and remainder of a long long integer.
log()	math.h	175	Calculates natural logarithm.
log10()	math.h	176	Calculates base 10 logarithm.
modf()	math.h	205	Calculates the signed fractional portion of the argument.
pow()	math.h	210	Calculates the value of an argument raised to a power.
sqrt()	math.h	337	Calculates the square root of a number.

# Trigonometric Functions

Function	Header File	Page	Description
acos()	math.h	40	Calculates the arc cosine.
asin()	math.h	44	Calculates the arc sine.
atan()	math.h	47	Calculates the arc tangent.
atan2()	math.h	47	Calculates the arc tangent.
cos()	math.h	66	Calculates the cosine.
cosh()	math.h	67	Calculates the hyperbolic cosine.
sin()	math.h	332	Calculates the sine.
sinh()	math.h	333	Calculates the hyperbolic sine.
tan()	math.h	389	Calculates the tangent.
tanh()	math.h	390	Calculates the hyperbolic tangent.

# **Bessel Functions**

Function	Header File	Page	Description
j0()	math.h	52	0 order differential equation of the first kind.
j1()	math.h	52	1st order differential equation of the first kind.

Function	Header File	Page	Description
jn()	math.h	52	<i>n</i> th order differential equation of the first kind.
y0()	math.h	52	0 order differential equation of the second kind.
y1()	math.h	52	1st order differential equation of the second kind.
yn()	math.h	52	<i>n</i> th order differential equation of the second kind.

# **Time Manipulation**

Function	Header File	Page	Description
asctime()	time.h	41	Converts time stored as a structure to a character string in storage.
asctime_r()	time.h	43	Converts time stored as a structure to a character string in storage. (Restartable version of asctime())
clock()	time.h	65	Determines processor time.
ctime()	time.h	68	Converts time stored as a long value to a character string.
ctime_r()	time.h	69	Converts time stored as a long value to a character string. (Restartable version of ctime())
difftime()	time.h	76	Calculates the difference between two times.
gmtime()	time.h	151	Converts time to Coordinated Universal Time structure.
gmtime_r()	time.h	153	Converts time to Coordinated Universal Time structure. (Restartable version of gmtime())
localtime()	time.h	173	Converts time to local time.
localtime_r()	time.h	174	Converts time to local time. (Restartable version of localtime())
mktime()	time.h	204	Converts local time into calendar time.
time()	time.h	391	Returns the time in seconds.

# **Type Conversion**

Function	Header File	Page	Description
atof()	stdlib.h	49	Converts a character string to a floating-point value.
atoi()	stdlib.h	50	Converts a character string to an integer.
atol()	stdlib.h	51	Converts a character string to a long integer.

Function	Header File	Page	Description
atoll()	stdlib.h	51	Converts a character string to a long integer.
_gcvt()	stdlib.h	141	Converts a floating point value to a string.
_itoa()	stdlib.h	163	Converts an integer to a string.
_ltoa()	stdlib.h	177	Converts a long integer to a string.
strtod()	stdlib.h	376	Converts a character string to a double value.
strtol()	stdlib.h	380	Converts a character string to a long integer.
strtoll()	stdlib.h	380	Converts a character string to a long long integer.
strtoul()	stdlib.h	382	Converts a string to an unsigned long integer.
strtoull()	stdlib.h	382	Converts a string to an unsigned long long integer.
toascii()	ctype.h	394	Converts a character to the corresponding ASCII value.
_ultoa()	stdlib.h	398	Converts an unsigned long integer to a string.
wcstod()	wchar.h	455	Converts a wide-character string to a double floating point.
wcstol()	wchar.h	458	Converts a wide-character string to a long integer.
wcstoll()	wchar.h	458	Converts a wide-character string to a long long integer.
wcstoul()	wchar.h	463	Converts a wide-character string to an unsigned long integer.
wcstuoll()	wchar.h	463	Converts a wide-character string to an unsigned long long integer.

### Conversion

Function	Header File	Page	Description
QXXDTOP()	xxcvt.h	231	Converts a floating-point value to a packed decimal value.
QXXDTOZ()	xxcvt.h	232	Converts a floating-point value to a zoned decimal value.
QXXITOP()	xxcvt.h	233	Converts an integer value to a packed decimal value.
QXXITOZ()	xxcvt.h	233	Converts an integer value to a zoned decimal value.
QXXPTOD()	xxcvt.h	234	Converts a packed decimal value to a floating-point value.
QXXPTOI()	xxcvt.h	235	Converts a packed decimal value to an integer value.

Function	Header File	Page	Description
QXXZTOD()	xxcvt.h	237	Converts a zoned decimal value to a floating-point value.
QXXZTOI()	xxcvt.h	238	Converts a zoned decimal value to an integer value.

## **Record Input/Output**

Function	Header File	Page	Description
_Racquire()	recio.h	240	Prepares a device for record I/O operations.
_Rclose()	recio.h	241	Closes a file that is opened for record I/O operations.
_Rcommit()	recio.h	243	Completes the current transaction, and establishes a new commitment boundary.
_Rdelete()	recio.h	244	Deletes the currently locked record.
_Rdevatr()	recio.h xxfdbk.h	246	Returns a pointer to a copy of the device attributes feedback area for the file reference by fp and the device pgmdev.
_Rfeod()	recio.h	260	Forces an end-of-file condition for the file referenced by fp.
_Rfeov()	recio.h	261	Forces an end-of-volume condition for tapes.
_Rformat()	recio.h	262	Sets the record format to fmt for the file referenced by fp.
_Rindara()	recio.h	264	Sets up the separate indicator area to be used for subsequent record I/O operations.
_Riofbk()	recio.h xxfdbk.h	266	Returns a pointer to a copy of the I/O feedback area for the file referenced by fp.
_Rlocate()	recio.h	268	Positions to the record in the files associated with fp and specified by the key, klen_rrn and opt parameters.
_Ropen()	recio.h	271	Opens a file for record I/O operations.
_Ropnfbk()	recio.h xxfdbk.h	275	Returns a pointer to a copy of the open feedback area for the file referenced by fp.
_Rpgmdev()	recio.h	276	Sets the default program device.
_Rreadd()	recio.h	277	Reads a record by relative record number.
_Rreadf()	recio.h	279	Reads the first record.
_Rreadindv()	recio.h	281	Reads data from an invited device.
_Rreadk()	recio.h	284	Reads a record by key.
_Rreadl()	recio.h	288	Reads the last record.

Function	Header File	Page	Description
_Rreadn()	recio.h	289	Reads the next record.
_Rreadnc()	recio.h	292	Reads the next changed record in the subfile.
_Rreadp()	recio.h	293	Reads the previous record.
_Rreads()	recio.h	296	Reads the same record.
_Rrelease()	recio.h	297	Makes the specified device ineligible for record I/O operations.
_Rrlslck()	recio.h	299	Releases the currently locked record.
_Rrollbck()	recio.h	300	Reestablishes the last commitment boundary as the current commitment boundary.
_Rupdate()	recio.h	302	Writes to the record that is currently locked for update.
_Rupfb()	recio.h	304	Updates the feedback structure with information about the last record I/O operation.
_Rwrite()	recio.h	305	Writes a record to the end of the file.
_Rwrited()	recio.h	307	Writes a record by relative record number. It will only write over deleted records.
_Rwriterd()	recio.h	310	Writes and reads a record.
_Rwrread()	recio.h	311	Functions as _Rwriterd(), except separate buffers may be specified for input and output data.

### Stream Input/Output

### Formatted Input/Output

Function	Header File	Page	Description
fprintf()	stdio.h	108	Formats and prints characters to the output stream.
fscanf()	stdio.h	123	Reads data from a stream into locations given by arguments.
fwprintf()	stdio.h	133	Formats data as wide characters, and writes to a stream.
fwscanf()	stdio.h	137	Reads wide data from stream into locations given by arguments.
printf()	stdio.h	211	Formats and prints characters to stdout.

Function	Header File	Page	Description
scanf()	stdio.h	313	Reads data from stdin into locations given by arguments.
snprintf()	stdio.h	334	Same as sprintf, except that the snprintf() function will stop after <b>n</b> characters have been written to a buffer.
sprintf()	stdio.h	335	Formats and writes characters to a buffer.
sscanf()	stdio.h	339	Reads data from a buffer into locations given by arguments.
swprintf()	wchar.h	385	Formats and writes wide characters to buffer.
swscanf()	wchar.h	387	Reads wide data from a buffer into locations given by arguments.
vfprintf()	stdio.h stdarg.h	404	Formats and prints characters to the output stream using a variable number of arguments.
vfscanf()	stdarg.h stdio.h	406	Reads data from a specified stream into locations given by a variable number of arguments.
vfwprintf()	stdio.h stdarg.h	407	Formats argument data as wide characters and writes to a stream using a variable number of arguments.
vfwscanf()	stdarg.h stdio.h	409	Reads wide data from a specified stream into locations given by a variable number of arguments.

ı
ı
l
ı
١
l
İ
ı
l
l
1

Function	Header File	Page	Description
vprintf()	stdarg.h stdio.h	411	Formats and writes characters to stdout using a variable number of arguments.
vscanf()	stdarg.h stdio.h	412	Reads data from stdin into locations given by a variable number of arguments.
vsnprintf()	stdio.h stdarg.h	414	Same as vsprintf, except that the vsnprintf function will stop after n characters have been written to a buffer.
vsprintf()	stdarg.h stdio.h	415	Formats and writes characters to a buffer using a variable number of arguments.
vsscanf()	stdarg.h stdio.h	416	Reads data from a buffer into locations given by a variable number of arguments.
vswprintf()	wchar.h stdarg.h	418	Formats and writes wide characters to buffer using a variable number of arguments.
vswscanf()	stdarg.h whar.h	412	Reads wide data from a buffer into locations given by a variable number of arguments.
vwprintf()	wchar.h stdarg.h	422	Formats and writes wide characters to stdout using a variable number of arguments.
vwscanf()	stdarg.h stdio.h	423	Reads wide data from stdin into locations given by a variable number of arguments.
wprintf()	stdio.h	481	Formats and writes wide characters to stdout

Function	Header File	Page	Description
wscanf()	stdio.h	482	Reads wide data from stdin into locations given by arguments.

### Character and String Input/Output

Function	Header File	Page	Description
fgetc()	stdio.h	89	Reads a character from a specified input stream.
fgets()	stdio.h	92	Reads a string from a specified input stream.
fgetwc()	stdio.h	94	Reads a wide character from a specified stream.
fgetws()	stdio.h	96	Reads a wide-character string from a specified stream.
fputc()	stdio.h	109	Prints a character to a specified output stream.
_fputchar()	stdio.h	111	Writes a character to stdout.
fputs()	stdio.h	112	Prints a string to a specified output stream.
fputwc()	stdio.h	113	Writes a wide character to a specified stream.
fputws()	stdio.h	115	Writes a wide-character string to a specified stream.
getc()	stdio.h	142	Reads a character from a specified input stream.
getchar()	stdio.h	142	Reads a character from stdin.
gets()	stdio.h	146	Reads a line from stdin.
getwc()	stdio.h	147	Reads a wide character from a specified stream.
getwchar()	stdio.h	149	Gets a wide character from stdin.
putc()	stdio.h	221	Prints a character to a specified output stream.
putchar()	stdio.h	221	Prints a character to stdout.
puts()	stdio.h	224	Prints a string to stdout.
putwc()	stdio.h	225	Writes a wide character to a specified stream.
putwchar()	stdio.h	227	Writes a wide character to stdout.
ungetc()	stdio.h	399	Pushes a character back onto a specified input stream.
ungetwc()	stdio.h	401	Pushes a wide character back onto a specified input stream.

### Direct Input/Output

Function	Header File	Page	Description
fread()	stdio.h	116	Reads items from a specified input stream.
fwrite()	stdio.h	136	Writes items to a specified output stream.

### File Positioning

Function	Header File	Page	Description
fgetpos()	stdio.h	91	Gets the current position of the file pointer.
fseek()	stdio.h	124	Moves the file pointer to a new location.
fseeko()	stdio.h	124	Same as fseek().
fsetpos()	stdio.h	126	Moves the file pointer to a new location.
ftell()	stdio.h	128	Gets the current position of the file pointer.
ftello()	stdio.h	128	Same as ftell().
rewind()	stdio.h	259	Repositions the file pointer to the beginning of the file.

#### File Access

Function	Header File	Page	Description
fclose()	stdio.h	82	Closes a specified stream.
fdopen()	stdio.h	83	Associates an input or output stream with a file.
fflush()	stdio.h	87	Causes the system to write the contents of a buffer to a file.
fopen()	stdio.h	100	Opens a specified stream.
freopen()	stdio.h	120	Closes a file and reassigns a stream.
fwide()	stdio.h	130	Determines stream orientation.
setbuf()	stdio.h	319	Allows control of buffering.
setvbuf()	stdio.h	328	Controls buffering and buffer size for a specified stream.
wfopen()	stdio.h	476	Opens a specified stream, accepting file name and mode as wide characters.

### File Operations

Function	Header File	Page	Description
fileno()	stdio.h	98	Determines the file handle.
remove()	stdio.h	257	Deletes a specified file.
rename()	stdio.h	257	Renames a specified file.
tmpfile()	stdio.h	392	Creates a temporary file and returns a pointer to that file.
tmpnam()	stdio.h	393	Produces a temporary file name.

### **Handling Argument Lists**

Function	Header File	Page	Description
va_arg()	stdarg.h	402	Allows access to variable number of function arguments.
va_end()	stdarg.h	402	Allows access to variable number of function arguments.
va_start()	stdarg.h	402	Allows access to variable number of function arguments.

### **Pseudorandom Numbers**

Function	Header File	Page	Description
rand(), rand_r()	stdlib.h	239	Returns a pseudorandom integer. (rand_r() is the restartable version of rand().)
srand()	stdlib.h	338	Sets the starting point for pseudorandom numbers.

### **Dynamic Memory Management**

Function	Header File	Page	Description
calloc()	stdlib.h	57	Reserves storage space for an array and initializes the values of all elements to 0.
_C_TS_malloc_debug	mallocinfo.h	71	Returns the same information as _C_TS_malloc_info, plus produces a spool file of detailed information about the memory structure used by malloc functions when compiled with teraspace.
_C_TS_malloc_info	mallocinfo.h	73	Returns the current memory usage information.
free()	stdlib.h	118	Frees storage blocks.
malloc()	stdlib.h	180	Reserves storage blocks.
realloc()	stdlib.h	247	Changes storage size allocated for an object.

### **Memory Objects**

Function	Header File	Page	Description
memchr()	string.h	197	Searches a buffer for the first occurrence of a given character.
memcmp()	string.h	198	Compares two buffers.
memcpy()	string.h	199	Copies a buffer.
memicmp()	string.h	200	Compare two buffers without regard to case.
memmove()	string.h	202	Moves a buffer.
memset()	string.h	203	Sets a buffer to a given value.
wmemchr()	wchar.h	476	Locates a wide character in a wide-character buffer.
wmemcmp()	wchar.h	477	Compares two wide-character buffers.
wmemcpy()	wchar.h	478	Copies a wide-character buffer.
wmemmove()	wchar.h	479	Moves a wide-character buffer.
wmemset()	wchar.h	480	Sets a wide-character buffer to a given value.

### **Environment Interaction**

Function	Header File	Page	Description
abort()	stdlib.h	38	Ends a program abnormally.
_C_Get_Ssn_Handle()	stdio.h	57	Returns a handle to the C session for use with DSM APIs.
exit()	stdlib.h	80	Ends the program normally if called in the initial thread.
getenv()	stdlib.h	144	Searches environment variables for a specified variable.
localeconv()	locale.h	168	Formats numeric quantities in struct lconv according to the current locale.
longjmp()	setjmp.h	178	Restores a stack environment.
nl_langinfo()	langinfo.h	206	Retrieves information from the current locale.
<pre>putenv()</pre>	stdlib.h	223	Sets the value of an environment variable by altering an existing variable or creating a new one.
setjmp()	setjmp.h	321	Saves a stack environment.

I
I
I

Function	Header File	Page	Description
setlocale()	locale.h	322	Changes or queries locale.
system()	stdlib.h	388	Passes a string to the operating system's command interpreter.
wcslocaleconv()	locale.h	441	Formats numeric quantities in struct wcslconv according to the current locale.

### **String Operations**

Function	Header File	Page	Description
strcasecmp()	strings.h	340	Compares strings without case sensitivity.
strcat()	string.h	341	Concatenates two strings.
strchr()	string.h	342	Locates the first occurrence of a specified character in a string.
strcmp()	string.h	343	Compares the value of two strings.
strcmpi()	string.h	345	Compares the value of two strings without regard to case.
strcoll()	string.h	346	Compares the locale-defined value of two strings.
strcpy()	string.h	347	Copies one string into another.
strcspn()	string.h	348	Finds the length of the first substring in a string of characters not in a second string.
strdup()	string.h	350	Duplicates a string.
strfmon()	string.h	351	Converts monetary value to string.
strftime()	time.h	354	Converts date and time to a formatted string.
stricmp()	string.h	357	Compares the value of two strings without regard to case.
strlen()	string.h	358	Calculates the length of a string.
strncasecmp()	strings.h	359	Compares strings without case sensitivity.
strncat()	string.h	361	Adds a specified length of one string to another string.
strncmp()	string.h	362	Compares two strings up to a specified length.
strncpy()	string.h	364	Copies a specified length of one string into another.
strnicmp()	string.h	365	Compares the value of two substrings without regard to case.
strnset()	string.h	366	Sets character in a string.
strpbrk()	string.h	367	Locates specified characters in a string.

Function	Header File	Page	Description
strptime()	time.h	369	Converts string to formatted time.
strrchr()	string.h	373	Locates the last occurrence of a character within a string.
strspn()	string.h	374	Locates the first character in a string that is not part of specified set of characters.
strstr()	string.h	375	Locates the first occurrence of a string in another string.
strtok()	string.h	378	Locates a specified token in a string.
strtok_r()	string.h	379	Locates a specified token in a string. (Restartable version of strtok()).
strxfrm()	string.h	384	Transforms strings according to locale.
wcsftime()	wchar.h	437	Converts to formatted date and time.
wcsptime()	wchar.h	448	Converts string to formatted time.
wcsstr()	wchar.h	455	Locates a wide-character substring.
wcstok()	wchar.h	457	Tokenizes a wide-character string.

## **Character Testing**

I

I

|

Function	Header File	Page	Description
isalnum()	ctype.h	156	Tests for alphanumeric characters.
isalpha()	ctype.h	156	Tests for alphabetic characters.
isascii()	ctype.h	158	Tests for ASCII values.
isblank()	ctype.h	159	Tests for blank or tab characters.
iscntrl()	ctype.h	156	Tests for control characters.
isdigit()	ctype.h	156	Tests for decimal digits.
isgraph()	ctype.h	156	Tests for printable characters excluding the space.
islower()	ctype.h	156	Tests for lowercase letters.
isprint()	ctype.h	156	Tests for printable characters including the space.
ispunct()	ctype.h	156	Tests for punctuation characters as defined in the locale.
isspace()	ctype.h	156	Tests for white-space characters.
isupper()	ctype.h	156	Tests for uppercase letters.
isxdigit()	ctype.h	156	Tests for wide hexadecimal digits 0 through 9, a through f, or A through F.

35

Function	Header File	Page	Description
iswalnum()	wctype.h	160	Tests for wide alphanumeric characters.
iswalpha()	wctype.h	160	Tests for wide alphabetic characters.
iswcntrl()	wctype.h	160	Tests for wide control characters.
iswctype()	wctype.h	162	Tests for character property.
iswdigit()	wctype.h	160	Tests for wide decimal digits.
iswgraph()	wctype.h	160	Tests for wide printing characters excluding the space.
iswlower()	wctype.h	160	Tests for wide lowercase letters.
iswprint()	wctype.h	160	Tests for wide printing characters.
iswpunct()	wctype.h	160	Tests for wide punctuation characters as defined in the locale.
iswspace()	wctype.h	160	Tests for wide whitespace characters.
iswupper()	wctype.h	160	Tests for wide uppercase letters.
iswxdigit()	wctype.h	160	Tests for wide hexadecimal digits 0 through 9, a through f, or A through F.

### **Character Case Mapping**

Function	Header File	Page	Description
tolower()	ctype.h	395	Converts a character to lowercase.
toupper()	ctype.h	395	Converts a character to uppercase.
towlower()	ctype.h	397	Converts a wide character to lowercase.
towupper()	ctype.h	397	Converts a wide character to uppercase.

### **Multibyte Character Manipulation**

Function	Header File	Page	Description
btowc()	stdio.h wchar.h	55	Converts a single byte to a wide character.
mblen()	stdlib.h	182	Determines the length of a multibyte character.
mbrlen()	stdlib.h	183	Determines the length of a multibyte character. (Restartable version of mblen())
mbrtowc()	stdlib.h	186	Converts a multibyte character to a wide character. (Restartable version of mbtowc())
mbsinit()	stdlib.h	190	Tests state object for initial state.

Function	Header File	Page	Description
mbsrtowcs()	stdlib.h	191	Converts a multibyte string to a wide character string. (Restartable version of mbstowcs())
mbstowcs()	stdlib.h	192	Converts a multibyte string to a wide character string.
mbtowc()	stdlib.h	196	Converts multibyte characters to a wide character.
towctrans()	wctype.h	396	Translates wide character.
wcrtomb()	stdlib.h	425	Converts a wide character to a multibyte character. (Restartable version of wctomb()).
wcscat()	wcstr.h	430	Concatenates wide character strings.
wcschr()	wcstr.h	431	Searches a wide character string for a wide character.
wcscmp()	wcstr.h	433	Compares two wide character strings.
wcscoll()	wcstr.h	434	Compares the locale-defined value of two wide-character strings.
wcscpy()	wcstr.h	435	Copies a wide character string.
wcscspn()	wcstr.h	436	Searches a wide character string for characters.
wcsicmp()	wcstr.h	439	Compares two wide character strings without regard to case.
wcslen()	wcstr.h	440	Finds length of a wide character string.
wcsncat()	wcstr.h	442	Concatenates a wide character string segment.
wcsncmp()	wcstr.h	443	Compares wide character string segments.
wcsncpy()	wcstr.h	445	Copies wide character string segments.
wcsnicmp()	wcstr.h	446	Compares two wide character substrings without regard to case.
wcspbrk()	wcstr.h	447	Locates wide characters in string.
wcsrchr()	wcstr.h	450	Locates wide character in string.
wcsrtombs()	stdlib.h	451	Converts a wide character string to a multibyte character string. (Restartable version of wcstombs()).
wcsspn()	wcstr.h	453	Finds offset of first non-matching wide character.
wcstombs()	stdlib.h	460	Converts a wide character string to a multibyte character string.
wcswcs()	wcstr.h	465	Locates a wide character string in another wide character string.
wcswidth()	wchar.h	466	Determines the display width of a wide character string.

İ

|

Function	Header File	Page	Description
wcsxfrm()	wcstr.h	467	Transforms wide-character strings according to locale.
wctob()	stdlib.h	468	Converts a wide character to a single byte.
wctomb()	stdlib.h	469	Converts a wide character to multibyte characters.
wctrans()	wctype.h	470	Gets a handle for character mapping.
wctype()	wchar.h	472	Obtains a handle for character property classification.
wcwidth()	wchar.h	475	Determines the display width of a wide character.

### **Data Areas**

Function	Header File	Page	Description
QXXCHGDA()	xxdtaa.h	230	Changes the data area.
QXXRTVDA()	xxdtaa.h		Retrieves a copy of the data area specified by dtname.

### **Message Catalogs**

Function	Header File	Page	Description
catclose()	nl_types.h	59	Closes a message catalog.
catgets()	nl_types.h	60	Reads a message from an opened message catalog.
catopen()	nl_types.h	61	Opens a message catalog.

### **Regular Expression**

Function	Header File	Page	Description
regcomp()	regex.h	250	Compiles a regular expression.
regerror()	regex.h	252	Returns error message for regular expression.
regexec()	regex.h	253	Executes a compiled regular expression.
regfree()	regex.h	256	Frees memory for regular expression.

### abort() — Stop a Program

#### **Format**

#include <stdlib.h> void abort(void);

Language Level: ANSI

Threadsafe: Yes.

#### Description

The abort() function causes an abnormal end of the program and returns control to the host environment. Like the exit() function, the abort() function deletes buffers and closes open files before ending the program.

Calls to the abort() function raise the SIGABRT signal. The abort() function will not result in the ending of the program if SIGABRT is caught by a signal handler, and the signal handler does not return.

**Note:** When compiled with SYSIFCOPT(\*ASYNCSIGNAL), the abort() function cannot be called in a signal handler.

#### Return Value

There is no return value.

#### Example that uses abort()

This example tests for successful opening of the file myfile. If an error occurs, an error message is printed, and the program ends with a call to the abort () function.

```
#include <stdio.h>
#include <stdlib.h>

int main(void)
{
    FILE *stream;
    if ((stream = fopen("mylib/myfile", "r")) == NULL)
    {
        perror("Could not open data file");
        abort();
    }
}
```

#### **Related Information**

- "exit() End Program" on page 80
- "signal() Handle Interrupt Signals" on page 330
- "<stdlib.h>" on page 15
- See the signal () API in the APIs topic in the iSeries Information Center.

### abs() — Calculate Integer Absolute Value

#### **Format**

Ī

```
#include <stdlib.h>
int abs(int n);
```

Language Level: ANSI

Threadsafe: Yes.

#### Description

The abs() function returns the absolute value of an integer argument n.

#### Return Value

There is no error return value. The result is undefined when the absolute value of the argument cannot be represented as an integer. The value of the minimum allowable integer is defined by INT\_MIN in the limits.h> include file.

#### Example that uses abs()

```
This example calculates the absolute value of an integer x and assigns it to y.
```

#### **Related Information**

- "fabs() Calculate Floating-Point Absolute Value" on page 81
- "labs() llabs() Calculate Absolute Value of Long and Long Long Integer" on page 164
- "imits.h>" on page 7
- "<stdlib.h>" on page 15

### acos() — Calculate Arccosine

#### **Format**

```
#include <math.h>
double acos(double x);
```

#### Language Level: ANSI

Threadsafe: Yes.

#### Description

The acos() function calculates the arccosine of x, expressed in radians, in the range 0 to  $\Pi$ .

#### Return Value

The acos() function returns the arccosine of x. The value of x must be between -1 and 1 inclusive. If x is less than -1 or greater than 1, acos() sets errno to EDOM and returns 0.

#### Example that uses acos()

This example prompts for a value for x. It prints an error message if x is greater than 1 or less than -1; otherwise, it assigns the arccosine of x to y.

```
#include <stdio.h>
#include <stdlib.h>
#include <math.h>
#define MAX 1.0
#define MIN -1.0
int main(void)
 double x, y;
 printf( "Enter x\n" );
 scanf( "%1f", &x );
 /* Output error if not in range */
 if (x > MAX)
   printf( "Error: %lf too large for acos\n", x );
 else if ( x < MIN )
   printf( "Error: %lf too small for acos\n", x );
 else {
   y = acos(x);
   printf( "acos( %lf ) = %lf\n", x, y );
/***** Expected output if 0.4 is entered: ******
Fnter x
acos(0.400000) = 1.159279
Related Information
```

- "asin() Calculate Arcsine" on page 44
- "atan() atan2() Calculate Arctangent" on page 47
- "cos() Calculate Cosine" on page 66
- "cosh() Calculate Hyperbolic Cosine" on page 67
- "sin() Calculate Sine" on page 332
- "sinh() Calculate Hyperbolic Sine" on page 333
- "tan() Calculate Tangent" on page 389
- "tanh() Calculate Hyperbolic Tangent" on page 390
- "<math.h>" on page 7

### asctime() — Convert Time to Character String

#### Format

```
#include <time.h>
char *asctime(const struct tm *time);
```

#### Language Level: ANSI

Threadsafe: No. Use asctime\_r() instead.

#### Description

The asctime() function converts time, stored as a structure pointed to by *time*, to a character string. You can obtain the *time* value from a call to the gmtime() function or the localtime() function; either returns a pointer to a tm structure defined in <time.h>.

The string result that asctime() produces contains exactly 26 characters and has the format:

```
"%.3s %.3s%3d %.2d:%.2d:%.2d %d\n"
```

The following are examples of the string returned:

```
Sat Jul 16 02:03:55 1994\n\0
Sat Jul 16 2:03:55 1994\n\0
```

The asctime() function uses a 24-hour-clock format. The days are abbreviated to: Sun, Mon, Tue, Wed, Thu, Fri, and Sat. The months are abbreviated to: Jan, Feb, Mar, Apr, May, Jun, Jul, Aug, Sep, Oct, Nov, and Dec. All fields have constant width. Dates with only one digit are preceded either with a zero or a blank space. The new-line character (\n) and the null character (\0) occupy the last two positions of the string.

The time and date functions begin at 00:00:00 Universal Time, January 1, 1970.

#### Return Value

The asctime() function returns a pointer to the resulting character string. If the function is unsuccessful, it returns NULL.

**Note:** The asctime(), ctime() functions, and other time functions may use a common, statically allocated buffer to hold the return string. Each call to one of these functions may destroy the result of the previous call. The asctime r(), ctime r(), gmtime r(), and localtime r() functions do not use a common, statically-allocated buffer to hold the return string. These functions can be used in the place of the asctime(), ctime(), gmtime(), and localtime() functions if reentrancy is desired.

#### Example that uses asctime()

This example polls the system clock and prints a message that gives the current time.

```
#include <time.h>
#include <stdio.h>
int main(void)
   struct tm *newtime;
   time t ltime;
/* Get the time in seconds */
   time(&ltime);
/* Convert it to the structure tm */
   newtime = localtime(&ltime);
       /* Print the local time as a string */
   printf("The current date and time are %s",
            asctime(newtime));
/****** Output should be similar to: *********
The current date and time are Fri Sep 16 13:29:51 1994
```

#### **Related Information**

• "asctime\_r() — Convert Time to Character String (Restartable)" on page 43

- "ctime() Convert Time to Character String" on page 68
- "ctime\_r() Convert Time to Character String (Restartable)" on page 69
- "gmtime() Convert Time" on page 151
- "gmtime\_r() Convert Time (Restartable)" on page 153
- "localtime() Convert Time" on page 173
- "localtime\_r() Convert Time (Restartable)" on page 174
- "mktime() Convert Local Time" on page 204
- "strftime() Convert Date/Time to String" on page 354
- "time() Determine Current Time" on page 391
- "printf() Print Formatted Characters" on page 211
- "setlocale() Set Locale" on page 322
- "<time.h>" on page 16

### asctime\_r() — Convert Time to Character String (Restartable)

#### **Format**

```
#include <time.h>
char *asctime r(const struct tm *tm, char *buf);
```

Language Level: XPG4

0 0

Threadsafe: Yes.

#### Description

This function is the restartable version of the asctime() function.

The asctime\_r() function converts time, stored as a structure pointed to by tm, to a character string. You can obtain the tm value from a call to  $gmtime_r()$  or  $localtime_r()$ ; either returns a pointer to a tm structure defined in tm.

The string result that asctime\_r() produces contains exactly 26 characters and has the format:

```
"%.3s %.3s%3d %.2d:%.2d:%.2d %d\n"
```

The following are examples of the string returned:

```
Sat Jul 16 02:03:55 1994\n\0 or Sat Jul 16 2:03:55 1994\n\0
```

The asctime\_r() function uses a 24-hour-clock format. The days are abbreviated to: Sun, Mon, Tue, Wed, Thu, Fri, and Sat. The months are abbreviated to: Jan, Feb, Mar, Apr, May, Jun, Jul, Aug, Sep, Oct, Nov, and Dec. All fields have constant width. Dates with only one digit are preceded either with a zero or a blank space. The new-line character (\n) and the null character (\0) occupy the last two positions of the string.

The time and date functions begin at 00:00:00 Universal Time, January 1, 1970.

#### Return Value

The asctime\_r() function returns a pointer to the resulting character string. If the function is unsuccessful, it returns NULL.

#### Example that uses asctime r()

```
This example polls the system clock and prints a message giving the current time.
```

#### **Related Information**

- "asctime() Convert Time to Character String" on page 41
- "ctime() Convert Time to Character String" on page 68
- "ctime\_r() Convert Time to Character String (Restartable)" on page 69
- "gmtime() Convert Time" on page 151
- "gmtime\_r() Convert Time (Restartable)" on page 153
- "localtime() Convert Time" on page 173
- "localtime\_r() Convert Time (Restartable)" on page 174
- "mktime() Convert Local Time" on page 204
- "strftime() Convert Date/Time to String" on page 354
- "time() Determine Current Time" on page 391
- "printf() Print Formatted Characters" on page 211
- "<time.h>" on page 16

### asin() — Calculate Arcsine

#### Format

```
#include <math.h>
double asin(double x);
```

### Language Level: ANSI

Threadsafe: Yes.

#### Description

The asin() function calculates the arcsine of x, in the range  $-\pi/2$  to  $\pi/2$  radians.

#### Return Value

The asin() function returns the arcsine of x. The value of x must be between -1 and 1. If x is less than -1 or greater than 1, the asin() function sets errno to EDOM, and returns a value of 0.

#### Example that uses asin()

This example prompts for a value for x. It prints an error message if x is greater than 1 or less than -1; otherwise, it assigns the arcsine of x to y.

```
#include <stdio.h>
#include <stdlib.h>
#include <math.h>
#define MAX 1.0
#define MIN -1.0
int main(void)
 double x, y;
 printf( "Enter x\n" );
 scanf( "%1f", &x );
  /* Output error if not in range */
 if (x > MAX)
   printf( "Error: %lf too large for asin\n", x );
  else if (x < MIN)
   printf( "Error: %lf too small for asin\n", x );
  else
   y = asin(x);
   printf( "asin( %lf ) = %lf\n", x, y );
}
/****** Output should be similar to **********
asin(0.200000) = 0.201358
```

#### Related Information

- "acos() Calculate Arccosine" on page 40
- "atan() atan2() Calculate Arctangent" on page 47
- "cos() Calculate Cosine" on page 66
- "cosh() Calculate Hyperbolic Cosine" on page 67
- "sin() Calculate Sine" on page 332
- "sinh() Calculate Hyperbolic Sine" on page 333
- "tan() Calculate Tangent" on page 389
- "tanh() Calculate Hyperbolic Tangent" on page 390
- "<math.h>" on page 7

### assert() — Verify Condition

#### **Format**

```
#include <assert.h>
void assert(int expression);
```

#### Language Level: ANSI

#### Threadsafe: No.

#### Description

The assert() function prints a diagnostic message to stderr and aborts the program if *expression* is false (zero). The diagnostic message has the format: Assertion failed: expression, file filename, line line-number.

The assert() function takes no action if the *expression* is true (nonzero).

Use the assert() function to identify program logic errors. Choose an expression that holds true only if the program is operating as you intend. After you have debugged the program, you can use the special no-debug identifier NDEBUG to remove the assert () calls from the program. If you define NDEBUG to any value with a #define directive, the C preprocessor expands all assert calls to void expressions. If you use NDEBUG, you must define it before you include <assert.h> in the program.

#### Return Value

There is no return value.

Note: The assert() function is defined as a macro. Do not use the #undef directive with assert().

#### Example that uses assert()

In this example, the assert () function tests string for a null string and an empty string, and verifies that *length* is positive before processing these arguments.

```
#include <stdio.h>
#include <assert.h>
void analyze (char *, int);
int main(void)
   char *string = "ABC";
  int length = 3;
  analyze(string, length);
  printf("The string %s is not null or empty, "
          "and has length %d \n", string, length);
void analyze(char *string, int length)
   assert(string != NULL);
                             /* cannot be NULL */
                            /* cannot be empty */
/* must be positive */
  assert(*string != '\0');
  assert(length > 0);
/****** Output should be similar to **********
The string ABC is not null or empty, and has length 3
```

- "abort() Stop a Program" on page 38
- "<assert.h>" on page 3

### atan() - atan2() - Calculate Arctangent

#### **Format**

```
#include <math.h>
double atan(double x);
double atan2(double y, double x);
```

Language Level: ANSI

Threadsafe: Yes.

#### Description

The atan() and atan2() functions calculate the arctangent of x and y/x, respectively.

#### Return Value

The atan() function returns a value in the range  $-\pi/2$  to  $\pi/2$  radians. The atan2() function returns a value in the range  $-\pi$  to  $\pi$  radians. If both arguments of the atan2() function are zero, the function sets errno to EDOM, and returns a value of 0.

#### Example that uses atan()

This example calculates arctangents using the atan() and atan2() functions.

- "acos() Calculate Arccosine" on page 40
- "asin() Calculate Arcsine" on page 44
- "cos() Calculate Cosine" on page 66
- "cosh() Calculate Hyperbolic Cosine" on page 67
- "sin() Calculate Sine" on page 332
- "sinh() Calculate Hyperbolic Sine" on page 333
- "tan() Calculate Tangent" on page 389

- "tanh() Calculate Hyperbolic Tangent" on page 390
- "<math.h>" on page 7

### atexit() — Record Program Ending Function

#### **Format**

```
#include <stdlib.h>
int atexit(void (*func)(void));
```

Language Level: ANSI

Threadsafe: Yes.

#### Description

The atexit() function records the function, pointed to by *func*, that the system calls at normal program end. For portability, you should use the atexit() function to register a maximum of 32 functions. The functions are processed in a last-in, first-out order. The atexit() function cannot be called from the OPM default activation group. Most functions can be used with the atexit function; however, if the exit function is used the atexit function will fail.

#### Return Value

The atexit() function returns 0 if it is successful, and nonzero if it fails.

#### Example that uses atexit()

This example uses the atexit() function to call goodbye() at program end.

- "exit() End Program" on page 80
- "signal() Handle Interrupt Signals" on page 330
- "<stdlib.h>" on page 15

### atof() — Convert Character String to Float

#### **Format**

#include <stdlib.h>
double atof(const char \*string);

Language Level: ANSI

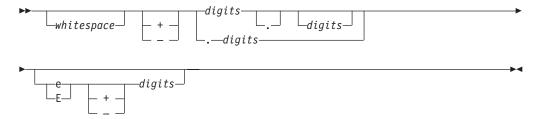
Threadsafe: Yes.

#### Description

The atof() function converts a character string to a double-precision floating-point value.

The input *string* is a sequence of characters that can be interpreted as a numeric value of the specified return type. The function stops reading the input string at the first character that it cannot recognize as part of a number. This character can be the null character that ends the string.

The atof() function expects a *string* in the following form:



The white space consists of the same characters for which the isspace()function is true, such as spaces and tabs. The atof() function ignores leading white-space characters.

For the atof() function, *digits* is one or more decimal digits; if no digits appear before the decimal point, at least one digit must appear after the decimal point. The decimal digits can precede an exponent, introduced by the letter e or E. The exponent is a decimal integer, which may be signed.

The atof() function will not fail if a character other than a digit follows an E or if e is read in as an exponent. For example, 100elf will be converted to the floating-point value 100.0. The accuracy is up to 17 significant character digits.

#### Return Value

The atof() function returns a double value that is produced by interpreting the input characters as a number. The return value is 0 if the function cannot convert the input to a value of that type. In case of overflow, the function sets errno to ERANGE and returns the value -HUGE\_VAL or +HUGE\_VAL.

#### Example that uses atof()

This example shows how to convert numbers that are stored as strings to numeric values.

```
#include <stdlib.h>
#include <stdio.h>
int main(void)
   double x;
   char *s;
   s = "-2309.12E-15";
   x = atof(s); /* x = -2309.12E-15 */
   printf("x = %.4e\n",x);
/******* Output should be similar to: ********
x = -2.3091e-12
*/
```

#### **Related Information**

- "atoi() Convert Character String to Integer"
- "atol() atoll() Convert Character String to Long or Long Long Integer" on page 51
- "strtol() strtoll() Convert Character String to Long and Long Long Integer" on page 380
- "strtod() Convert Character String to Double" on page 376
- "<stdlib.h>" on page 15

### atoi() — Convert Character String to Integer

#### **Format**

```
#include <stdlib.h>
int atoi(const char *string);
```

Language Level: ANSI

Threadsafe: Yes.

#### Description

The atoi () function converts a character string to an integer value. The input string is a sequence of characters that can be interpreted as a numeric value of the specified return type. The function stops reading the input string at the first character that it cannot recognize as part of a number. This character can be the null character that ends the string.

The atoi () function does not recognize decimal points or exponents. The string argument for this function has the form:



where whitespace consists of the same characters for which the isspace() function is true, such as spaces and tabs. The atoi () function ignores leading white-space characters. The value digits represents one or more decimal digits.

#### Return Value

The atoi() function returns an int value that is produced by interpreting the input characters as a number. The return value is 0 if the function cannot convert the input to a value of that type. The return value is undefined in the case of an overflow.

#### Example that uses atoi()

This example shows how to convert numbers that are stored as strings to numeric values.

#### **Related Information**

- "atof() Convert Character String to Float" on page 49
- "atol() atoll() Convert Character String to Long or Long Long Integer"
- "strtod() Convert Character String to Double" on page 376
- "strtol() strtoll() Convert Character String to Long and Long Long Integer" on page 380
- "<stdlib.h>" on page 15

# atol() — atoll() — Convert Character String to Long or Long Long Integer

```
Format (atol())
#include <stdlib.h>
long int atol(const char *string);

Format (atoll())
#include <stdlib.h>
long long int atoll(const char *string);
```

Language Level: ANSI

Threadsafe: Yes.

#### Description

The atol() function converts a character string to a long value. The atoll() function converts a character string to a long long value.

The input *string* is a sequence of characters that can be interpreted as a numeric value of the specified return type. The function stops reading the input string at the first character that it cannot recognize as part of a number. This character can be the null character that ends the string.

The atol() and atoll() functions do not recognize decimal points or exponents. The *string* argument for this function has the form:



where whitespace consists of the same characters for which the isspace() function is true, such as spaces and tabs. The atol() and atoll() functions ignore leading white-space characters. The value digits represents one or more decimal digits.

#### Return Value

The atol() and atoll() functions return a long or a long long value that is produced by interpreting the input characters as a number. The return value is 0L if the function cannot convert the input to a value of that type. The return value is undefined in case of overflow.

#### Example that uses atol()

This example shows how to convert numbers that are stored as strings to numeric values.

```
#include <stdlib.h>
#include <stdio.h>
int main(void)
   long 1;
   char *s;
   s = "98854 dollars";
   1 = atol(s); /* 1 = 98854 */
   printf("1 = %.ld\n",1);
/******* Output should be similar to: ********
1 = 98854
*/
```

#### Related Information

- "atof() Convert Character String to Float" on page 49
- "atoi() Convert Character String to Integer" on page 50
- "strtod() Convert Character String to Double" on page 376
- "strtol() strtoll() Convert Character String to Long and Long Long Integer" on page 380
- "<stdlib.h>" on page 15

#### **Bessel Functions**

#### **Format**

```
#include <math.h>
double j0(double x);
double j1(double x);
double jn(int n, double x);
double y0(double x);
double y1(double x);
double yn(int n, double x);
```

Language Level: ILE C Extension

Threadsafe: Yes.

#### Description

Bessel functions solve certain types of differential equations. The j0(), j1(), and jn() functions are Bessel functions of the first kind for orders 0, 1, and n, respectively. The y0(), y1(), and yn() functions are Bessel functions of the second kind for orders 0, 1, and n, respectively.

The argument x must be positive. The argument n should be greater than or equal to zero. If n is less than zero, it will be a negative exponent.

#### Return Value

For j0(), j1(), y0(), or y1(), if the absolute value of x is too large, the function sets errno to ERANGE, and returns 0. For y0(), y1(), or yn(), if x is negative, the function sets errno to EDOM and returns the value -HUGE\_VAL. For y0, y1(), or yn(), if x causes overflow, the function sets errno to ERANGE and returns the value -HUGE\_VAL.

#### Example that uses Bessel Functions

This example computes y to be the order 0 Bessel function of the first kind for x. It also computes z to be the order 3 Bessel function of the second kind for x.

```
#include <math.h>
#include <stdio.h>
int main(void)
   double x, y, z;
   x = 4.27:
   y = j0(x);
                 /* y = -0.3660 is the order 0 bessel */
                 /* function of the first kind for x */
                /* z = -0.0875 is the order 3 bessel */
   z = yn(3,x);
                 /* function of the second kind for x */
   printf("y = %lf\n", y);
   printf("z = %1f\n", z);
/******* Output should be similar to: **********
y = -0.366022
z = -0.087482
```

- "erf() erfc() Calculate Error Functions" on page 79
- "gamma() Gamma Function" on page 140

### bsearch() — Search Arrays

```
#include <stdlib.h>
void *bsearch(const void *key, const void *base,
              size t num, size t size,
              int (*compare)(const void *key, const void *element));
```

Language Level: ANSI

Threadsafe: Yes.

#### Description

The bsearch() function performs a binary search of an array of *num* elements, each of size bytes. The array must be sorted in ascending order by the function pointed to by *compare*. The *base* is a pointer to the base of the array to search, and *key* is the value being sought.

The *compare* argument is a pointer to a function you must supply that compares two items and returns a value specifying their relationship. The first item in the argument list of the compare() function is the pointer to the value of the item that is being searched for. The second item in the argument list of the compare() function is a pointer to the array *element* being compared with the key. The compare() function must compare the key value with the array element and then return one of the following values:

Value	Meaning
Less than 0	key less than element
0	key identical to element
Greater than 0	key greater than element

#### Return Value

The bsearch() function returns a pointer to key in the array to which base points. If two keys are equal, the element that key will point to is unspecified. If the bsearch() function cannot find the key, it returns NULL.

#### Example that uses bsearch()

This example performs a binary search on the argy array of pointers to the program parameters and finds the position of the argument PATH. It first removes the program name from argy, and then sorts the array alphabetically before calling bsearch(). The compare1() and compare2() functions compare the values pointed to by arg1 and arg2 and return the result to the bsearch() function.

```
#include <stdlib.h>
#include <stdio.h>
#include <string.h>
int compare1(const void *, const void *);
int compare2(const void *, const void *);
main(int argc, char *argv[])
                         /* This program performs a binary
                                                                   */
```

```
char **result;
                        /* search on the argv array of pointers */
 char *key = "PATH";
                        /* to the program parameters. It first
 int i;
                        /* removes the program name from argv
                        /* then sorts the array alphabetically
 argv++;
                        /* before calling bsearch.
                                                                */
 argc--;
 qsort((char *)argv, argc, sizeof(char *), compare1);
  result = (char**)bsearch(&key, (char *)argv, argc, sizeof(char *), compare2);
 if (result != NULL) {
     printf("result =<%s>\n",*result);
 else printf("result is null\n");
        /*This function compares the values pointed to by arg1 */
        /*and arg2 and returns the result to qsort. arg1 and */
        /*arg2 are both pointers to elements of the argv array. */
int compare1(const void *arg1, const void *arg2)
   return (strcmp(*(char **)arg1, *(char **)arg2));
        /*This function compares the values pointed to by arg1 */
        /*and arg2 and returns the result to bsearch
        /*arg1 is a pointer to the key value, arg2 points to
                                                              */
        /*the element of argv that is being compared to the key */
        /*value.
int compare2(const void *arg1, const void *arg2)
    return (strcmp(*(char **)arg1, *(char **)arg2));
/******* Output should be similar to: *******
result = <PATH>
******** When the input on the iSeries command line is ******
CALL BSEARCH PARM(WHERE IS PATH IN THIS PHRASE'?')
*/
Related Information
```

- "qsort() Sort Array" on page 228
- "<stdlib.h>" on page 15

### btowc() — Convert Single Byte to Wide Character

#### **Format**

```
#include <stdio.h>
#include <wchar.h>
wint_t btowc(int c);
```

Language Level: ANSI

Threadsafe: Yes.

Description

The btowc() function converts the single byte value c to the wide-character representation of c. If c does not constitute a valid (one-byte) multibyte character in the initial shift state, the btowc() function returns WEOF.

The behavior of the btowc() function is affected by the LC\_CTYPE category of the current locale. This function is not available when LOCALETYPE(\*CLD) is specified on the compilation command.

#### Return Value

The btowc() function returns WEOF if c has the value EOF, or if (unsigned char) c does not constitute a valid (one-byte) multibyte character in the initial shift state. Otherwise, it returns the wide-character representation of that character.

If a conversion error occurs, errno may be set to ECONVERT.

**Note:** When the program is compiled using LOCALETYPE(\*LOCALE), the wide character produced is wide EBCDIC. When the program is compiled using LOCALETYPE(\*LOCALEUCS2), the wide character produced is UCS2. When the program is compiled using LOCALETYPE(\*LOCALEUTF), the wide character produced is UTF32.

#### Example that uses btowc()

This example scans various types of data.

```
#include <stdio.h>
#include <stdlib.h>
#include <wchar.h>
#include <local.h>
#define UPPER LIMIT
                    0xFF
int main(void)
  int wc;
  int ch;
  if (NULL == setlocale(LC ALL, "/QSYS.LIB/EN US.LOCALE")) {
     printf("Locale could not be loaded\n");
     exit(1);
  for (ch = 0; ch <= UPPER LIMIT; ++ch) {
     wc = btowc(ch);
     if (wc==WEOF)
        printf("%#04x is not a one-byte multibyte character\n", ch);
        printf("%#04x has wide character representation: %#06x\n", ch, wc);
 wc = btowc(EOF);
  if (wc==WEOF) {
     printf("The character is EOF.\n", ch);
     printf("EOF has wide character representation: %\#06x\n", wc);
  return 0;
  If the locale is bound to SBCS, the output should be similar to:
     0000 has wide character representation: 000000
     0x01 has wide character representation: 0x0001
     Oxfe has wide character representation: 0x00fe
```

#### **Related Information**

- "mblen() Determine Length of a Multibyte Character" on page 182
- "mbtowc() Convert Multibyte Character to a Wide Character" on page 196
- "mbrtowc() Convert a Multibyte Character to a Wide Character (Restartable)" on page 186
- "mbsrtowcs() Convert a Multibyte String to a Wide Character String (Restartable)" on page 191
- "setlocale() Set Locale" on page 322
- "wcrtomb() Convert a Wide Character to a Multibyte Character (Restartable)" on page 425
- "wcsrtombs() Convert Wide Character String to Multibyte String (Restartable)" on page 451
- "<stdio.h>" on page 14
- "<wchar.h>" on page 17

### \_C\_Get\_Ssn\_Handle() — Handle to C Session

#### **Format**

```
#include <stdio.h>
_SSN_HANDLE_T _C_Get_Ssn_Handle (void)
```

Language Level: ILE C Extension

Threadsafe: Yes.

#### Description

Returns a handle to the C session for use with Dynamic Screen Manager (DSM) APIs.

#### Return Value

The \_C\_Get\_Ssn\_Handle() function returns a handle to the C session. If an error occurs, \_SSN\_HANDLE\_T is set to zero. See the APIs topic in the iSeries Information Center for more information about using the \_C\_Get\_Ssn\_Handle() function with DSM APIs.

### calloc() — Reserve and Initialize Storage

#### **Format**

```
#include <stdlib.h>
void *calloc(size t num, size t size);
```

Language Level: ANSI

Threadsafe: Yes.

Description

The calloc() function reserves storage space for an array of *num* elements, each of length *size* bytes. The calloc() function then gives all the bits of each element an initial value of 0.

#### Return Value

The calloc() function returns a pointer to the reserved space. The storage space to which the return value points is suitably aligned for storage of any type of object. To get a pointer to a type, use a type cast on the return value. The return value is NULL if there is not enough storage, or if *num* or *size* is 0.

**Note:** To use **Teraspace** storage instead of heap storage without changing the C source code, specify the TERASPACE(\*YES \*TSIFC) parameter on the compiler command. This maps the calloc() library function to C TS calloc(), its Teraspace storage counterpart. The maximum amount of Teraspace storage that can be allocated by each call to \_C\_TS\_calloc() is 2GB - 224, or 2147483424 bytes.

For more information about Teraspace, see the *ILE Concepts* manual.

#### Example that uses calloc()

This example prompts for the number of array entries required, and then reserves enough space in storage for the entries. If calloc() is successful, the example prints out each entry; otherwise, it prints out an error.

```
#include <stdio.h>
#include <stdlib.h>
int main(void)
 long * array;
                                          /* start of the array
  */
                                           /* index variable
 long * index;
  */
 int
                                           /* index variable
        i;
  */
                                          /* number of entries of the array
 int num;
  printf( "Enter the size of the array\n" );
  scanf( "%i", &num);
                                            /* allocate num entries */
  if ( (index = array = (long *) calloc( num, sizeof( long ))) != NULL )
    for ( i = 0; i < num; ++i )
                                           /* put values in arr
       *index++ = i;
                                           /* using pointer no
                                                                   */
   for ( i = 0; i < num; ++i )
                                          /* print the array out */
      printf( "array[%i ] = %i\n", i, array[i] );
  else
  { /* out of storage */
   perror( "Out of storage" );
   abort();
 }
/************ Output should be similar to: ***********
Enter the size of the array
array[ 0 ] = 0
array[ 1 ] = 1
array[2] = 2
```

#### **Related Information**

- "free() Release Storage Blocks" on page 118
- "malloc() Reserve Storage Block" on page 180
- "realloc() Change Reserved Storage Block Size" on page 247
- "<stdlib.h>" on page 15

### catclose() — Close Message Catalog

#### **Format**

#include <nl\_types.h>
int catclose (nl\_catd catd);

Language Level: XPG4

Threadsafe: Yes.

#### Description

The catclose() function closes the previously opened message catalog that is identified by *catd*.

**Note:** This function is not available when either LOCALETYPE(\*CLD) or SYSIFCOPT(\*NOIFSIO) is specified on the compilation command.

#### Return Value

If the close is performed successfully, 0 is returned. Otherwise, -1 is returned indicating failure, which may happen if *catd* is not a valid message catalog descriptor.

The value of errno may be set to:

#### **EBADF**

The catalog descriptor is not valid.

#### **EINTR**

The function was interrupted by a signal.

#### Example that uses catclose()

```
#include <stdio.h>
#include <nl_types.h>
#include <locale.h>

/* Name of the message catalog is "/qsys.lib/mylib.lib/msgs.usrspc" */
int main(void) {
    nl_catd msg_file;
    char * my_msg;
    char * my_locale;

    setlocale(LC_ALL, NULL);
    msg_file = catopen("/qsys.lib/mylib.lib/msgs.usrspc", 0);

    if (msg_file != CATD_ERR) {
        my_msg = catgets(msg_file, 1, 2, "oops");
        printf("%s\n", my_msg);
        catclose(msg_file);
    }
}
```

#### **Related Information**

- "catopen() Open Message Catalog" on page 61
- "catgets() Retrieve a Message from a Message Catalog"

### catgets() — Retrieve a Message from a Message Catalog

#### **Format**

```
#include <nl_types.h>
char *catgets(nl_catd catd, int set_id, int msg_id, char *s);
```

Language Level: XPG4

Threadsafe: Yes.

Description

The catgets() function retrieves message <code>msg\_id</code>, in set <code>set\_id</code> from the message catalog that is identified by <code>catd. catd</code> is a message catalog descriptor that is returned by a previous call to <code>catopen()</code>. The <code>s</code> argument points to a default message which will be returned by <code>catgets()</code> if the identified message cannot be retrieved.

**Note:** This function is not available when either LOCALETYPE(\*CLD) or SYSIFCOPT(\*NOIFSIO) is specified on the compilation command.

### Return Value

| | If the message is retrieved successfully, then catgets() returns a pointer to the message string that is contained in the message catalog. If the message is retrieved unsuccessfully, then a pointer to the default string s is returned.

The value of errno may be set to the following:

### **EBADF**

The catalog descriptor is not valid.

# **ECONVERT**

A conversion error occurred.

#### **EINTR**

The function was interrupted by a signal.

# Example that uses catgets()

```
#include <stdio.h>
#include <nl_types.h>
#include <locale.h>

/* Name of the message catalog is "/qsys.lib/mylib.lib/msgs.usrspc" */
int main(void) {
    nl_catd msg_file;
    char * my_msg;
    char * my_locale;

    setlocale(LC_ALL, NULL);
    msg_file = catopen("/qsys.lib/mylib.lib/msgs.usrspc", 0);

    if (msg_file != CATD_ERR) {
        my_msg = catgets(msg_file, 1, 2, "oops");
        printf("%s\n", my_msg);
        catclose(msg_file);
    }
}
```

### **Related Information**

- "catclose() Close Message Catalog" on page 59
- "catopen() Open Message Catalog"

# catopen() — Open Message Catalog

### **Format**

```
#include <nl types.h>
nl catd catopen(const char *name, int oflag);
```

Language Level: XPG4

Threadsafe: Yes.

# Description

The catopen() function opens a message catalog, which must be done before a message can be retrieved. The NLSPATH environment variable and the LC\_MESSAGES category are used to find the specified message catalog if no slash (/) characters are found in the name. If the name contains one or more slash (/) characters, then the name is interpreted as a path name of the catalog to open.

If there is no NLSPATH environment variable, or if a message catalog cannot be found in the path specified by NLSPATH, then a default path will be used. The default path may be affected by the setting of the LC\_MESSAGES locale category if the value of oflag is NL CAT LOCALE, or by the LANG environment variable if the value of *oflag* is zero.

The message catalog descriptor will remain valid until it is closed by a call to catclose(). If the LC\_MESSAGES locale category is changed, it may invalidate existing open message catalogs.

Note: This function is not available when either LOCALETYPE(\*CLD) or SYSIFCOPT(\*NOIFSIO) is specified on the compilation command. The name of the message catalog must be a valid Integrated File System file name.

# Return Value

If the message catalog is opened successfully, then a valid catalog descriptor is returned. If catopen() is unsuccessful, then it returns CATD\_ERR ((nl\_catd)-1).

The catopen() function might fail under the following conditions, and the value of errno may be set to:

# **EACCES**

Insufficient authority to read the message catalog specified, or to search the component of the path prefix of the message catalog specified.

### **ECONVERT**

A conversion error occurred.

### **EMFILE**

NL\_MAXOPEN message catalogs are currently open.

# **ENAMETOOLONG**

The length of the path name of the message catalog exceeds PATH MAX, or a path name component is longer than NAME\_MAX.

# **ENFILE**

Too many files are currently open in the system.

# **ENOENT**

The message catalog does not exist, or the name argument points to an empty string.

# Example that uses catopen()

```
#include <stdio.h>
#include <nl_types.h>
#include <locale.h>

/* Name of the message catalog is "/qsys.lib/mylib.lib/msgs.usrspc" */
int main(void) {
    nl_catd msg_file;
    char * my_msg;
    char * my_locale;

    setlocale(LC_ALL, NULL);
    msg_file = catopen("/qsys.lib/mylib.lib/msgs.usrspc", 0);

    if (msg_file != CATD_ERR) {
        my_msg = catgets(msg_file, 1, 2, "oops");
        printf("%s\n", my_msg);
        catclose(msg_file);
    }
}
```

# **Related Information**

- "catclose() Close Message Catalog" on page 59
- "catgets() Retrieve a Message from a Message Catalog" on page 60

# ceil() — Find Integer >=Argument

# **Format**

```
#include <math.h>
double ceil(double x);
```

# Language Level: ANSI

Threadsafe: Yes.

### Description

The ceil() function computes the smallest integer that is greater than or equal to x.

# Return Value

The ceil() function returns the integer as a double value.

# Example that uses ceil()

This example sets *y* to the smallest integer greater than 1.05, and then to the smallest integer greater than -1.05. The results are 2.0 and -1.0, respectively.

```
#include <math.h>
#include <stdio.h>
int main(void)
  double y, z;
                     /* y = 2.0 */
/* z = -1.0 */
  y = ceil(1.05);
  z = ceil(-1.05);
  printf("y = %.2f; z = %.2f\n", y, z);
/************* Output should be similar to: ****************
y = 2.00; z = -1.00
```

### **Related Information**

- "floor() —Find Integer <=Argument" on page 99
- "fmod() Calculate Floating-Point Remainder" on page 99
- "<math.h>" on page 7

# clearerr() — Reset Error Indicators

### **Format**

```
#include <stdio.h>
void clearerr (FILE *stream);
```

Language Level: ANSI

Threadsafe: Yes.

# Description

The clearerr() function resets the error indicator and end-of-file indicator for the specified stream. Once set, the indicators for a specified stream remain set until your program calls the clearerr() function or the rewind() function. The fseek() function also clears the end-of-file indicator. The ILE C/C++ run-time environment does not automatically clear error or end of file indicators.

### Return Value

There is no return value.

The value of errno may be set to:

# Value Meaning

### **EBADF**

The file pointer or descriptor is not valid.

# **ENOTOPEN**

The file is not open.

### **ESTDIN**

stdin cannot be opened.

### **EIOERROR**

A non-recoverable I/O error occurred.

#### **EIORECERR**

A recoverable I/O error occurred.

# Example that uses clearerr()

This example reads a data stream, and then checks that a read error has not occurred.

# **Related Information**

- "feof() Test End-of-File Indicator" on page 86
- "ferror() Test for Read/Write Errors" on page 87
- "fseek() fseeko() Reposition File Position" on page 124
- "perror() Print Error Message" on page 209
- "rewind() Adjust Current File Position" on page 259
- "strerror() Set Pointer to Run-Time Error Message" on page 350
- "<stdio.h>" on page 14

# clock() — Determine Processor Time

# **Format**

```
#include <time.h>
clock_t clock(void);
```

Language Level: ANSI

Threadsafe: Yes.

# Description

The clock() function returns an approximation of the processor time used by the program since the beginning of an implementation-defined time-period that is related to the process invocation. To obtain the time in seconds, divide the value that is returned by clock() by the value of the macro CLOCKS\_PER\_SEC.

# Return Value

If the value of the processor time is not available or cannot be represented, the clock() function returns the value (clock\_t)-1.

To measure the time spent in a program, call clock() at the start of the program, and subtract its return value from the value returned by subsequent calls to clock(). On other platforms, you can not always rely on the clock()function because calls to the system() function may reset the clock.

# Example that uses clock()

This example prints the time that has elapsed since the program was called.

### **Related Information**

- "difftime() Compute Time Difference" on page 76
- "time() Determine Current Time" on page 391
- "<time.h>" on page 16

# cos() — Calculate Cosine

#### **Format**

```
#include <math.h>
double cos(double x);
```

Language Level: ANSI

Threadsafe: Yes.

# Description

The cos() function calculates the cosine of x. The value x is expressed in radians. If x is too large, a partial loss of significance in the result may occur.

# Return Value

The cos() function returns the cosine of x. The value of errno may be set to either EDOM or ERANGE.

### Example that uses cos()

This example calculates y to be the cosine of x.

# **Related Information**

- "acos() Calculate Arccosine" on page 40
- "cosh() Calculate Hyperbolic Cosine"
- "sin() Calculate Sine" on page 332
- "sinh() Calculate Hyperbolic Sine" on page 333
- "tan() Calculate Tangent" on page 389
- "tanh() Calculate Hyperbolic Tangent" on page 390
- "<math.h>" on page 7

# cosh() — Calculate Hyperbolic Cosine

# **Format**

```
#include <math.h>
double cosh(double x);
```

# Language Level: ANSI

Threadsafe: Yes.

# Description

The cosh() function calculates the hyperbolic cosine of x. The value x is expressed in radians.

# Return Value

The cosh() function returns the hyperbolic cosine of x. If the result is too large, cosh() returns the value HUGE\_VAL and sets errno to ERANGE.

# Example that uses cosh()

This example calculates y to be the hyperbolic cosine of x.

#### **Related Information**

- "acos() Calculate Arccosine" on page 40
- "cos() Calculate Cosine" on page 66
- "sin() Calculate Sine" on page 332
- "sinh() Calculate Hyperbolic Sine" on page 333
- "tan() Calculate Tangent" on page 389
- "tanh() Calculate Hyperbolic Tangent" on page 390
- "<math.h>" on page 7

# ctime() — Convert Time to Character String

# Format

```
#include <time.h>
char *ctime(const time_t *time);
```

Language Level: ANSI

**Threadsafe:** No. Use ctime\_r() instead.

# Description

The ctime() function converts the time value pointed to by *time* to local time in the form of a character string. A time value is usually obtained by a call to the time() function.

The string result that is produced by ctime() contains exactly 26 characters and has the format:

```
"%.3s %.3s%3d %.2d:%.2d:%.2d %d\n"
```

For example:

```
Mon Jul 16 02:03:55 1987\n\0
```

The ctime() function uses a 24-hour clock format. The days are abbreviated to: Sun, Mon, Tue, Wed, Thu, Fri, and Sat. The months are abbreviated to: Jan, Feb, Mar, Apr, May, Jun, Jul, Aug, Sep, Oct, Nov, and Dec. All fields have a constant width. Dates with only one digit are preceded with a zero. The new-line character (\n) and the null character (\0) occupy the last two positions of the string.

### Return Value

The ctime() function returns a pointer to the character string result. If the function is unsuccessful, it returns NULL. A call to the ctime() function is equivalent to: asctime(localtime(&anytime))

Note: The asctime() and ctime() functions, and other time functions may use a common, statically allocated buffer to hold the return string. Each call to one of these functions may destroy the result of the previous call. The asctime\_r(), ctime\_r(), gmtime\_r(), and localtime\_r() functions do not use a common, statically-allocated buffer to hold the return string. These functions can be used in the place of asctime(), ctime(), gmtime(), and localtime() if reentrancy is desired.

# Example that uses ctime()

|

1

This example polls the system clock using time(). It then prints a message giving the current date and time.

```
#include <time.h>
#include <stdio.h>

int main(void)
{
   time_t ltime;
   time(&ltime);
   printf("the time is %s", ctime(&ltime));
}
```

# **Related Information**

- "asctime() Convert Time to Character String" on page 41
- "asctime\_r() Convert Time to Character String (Restartable)" on page 43
- "ctime\_r() Convert Time to Character String (Restartable)"
- "gmtime() Convert Time" on page 151
- "gmtime\_r() Convert Time (Restartable)" on page 153
- "localtime() Convert Time" on page 173
- "localtime\_r() Convert Time (Restartable)" on page 174
- "mktime() Convert Local Time" on page 204
- "setlocale() Set Locale" on page 322
- "strftime() Convert Date/Time to String" on page 354
- "time() Determine Current Time" on page 391
- "printf() Print Formatted Characters" on page 211
- "<time.h>" on page 16

# ctime\_r() — Convert Time to Character String (Restartable)

# **Format**

```
#include <time.h>
char *ctime_r(const time_t *time, char *buf);
```

Language Level: XPG4

Threadsafe: Yes.

# Description

This function is the restartable version of the ctime() function.

The ctime\_r() function converts the time value pointed to by *time* to local time in the form of a character string. A time value is usually obtained by a call to the time() function.

The string result that is produced by the ctime\_r() function contains exactly 26 characters and has the format:

```
"%.3s %.3s%3d %.2d:%.2d:%.2d %d\n"
```

For example:

```
Mon Jul 16 02:03:55 1987\n\0
```

The ctime\_r() function uses a 24-hour clock format. The days are abbreviated to: Sun, Mon, Tue, Wed, Thu, Fri, and Sat. The months are abbreviated to: Jan, Feb, Mar, Apr, May, Jun, Jul, Aug, Sep, Oct, Nov, and Dec. All fields have a constant width. Dates with only one digit are preceded with a zero. The new-line character (\n) and the null character (\0) occupy the last two positions of the string.

### Return Value

The ctime\_r() function returns a pointer to the character string result. If the function is unsuccessful, it returns NULL. A call to ctime\_r() is equivalent to: asctime r(localtime r(&anytime, buf2), buf)

where buf is a pointer to char.

# Example that uses ctime\_r()

This example polls the system clock using ctime\_r(). It then prints a message giving the current date and time.

```
#include <time.h>
#include <stdio.h>

int main(void)
{
    time_t ltime;
    char buf[50];

    time(&ltime);
    printf("the time is %s", ctime_r(&ltime, buf));
}
```

- "asctime() Convert Time to Character String" on page 41
- "asctime\_r() Convert Time to Character String (Restartable)" on page 43
- "ctime() Convert Time to Character String" on page 68
- "gmtime() Convert Time" on page 151
- "gmtime\_r() Convert Time (Restartable)" on page 153
- "localtime\_r() Convert Time (Restartable)" on page 174
- "localtime() Convert Time" on page 173
- "mktime() Convert Local Time" on page 204

- "strftime() Convert Date/Time to String" on page 354
- "time() Determine Current Time" on page 391
- "<time.h>" on page 16

# \_C\_TS\_malloc\_debug() — Determine amount of teraspace memory used (with optional dumps and verification)

### **Format**

Language Level: Extended

Threadsafe: Yes.

# Description

The \_C\_TS\_malloc\_debug() function determines the amount of teraspace memory used and returns the information within the given output\_record structure. If the given dump\_level parameter is greater than 0, it also dumps the internal memory structures used to stdout. If the given verify\_level parameter is greater than 0, it also performs verification checks for the internal memory structures. If a verification fails, a message is generated to stdout indicating the failure. If both the dump\_level and verify\_level parameters are 0, this function provides the same behavior as the \_C\_TS\_malloc\_info function.

The following macros are defined within the <mallocinfo.h> include file to be specified for the dump\_level parameter:

_C_NO_DUMPS	No information is dumped
_C_DUMP_TOTALS	Overall totals and totals for each chunk are printed
_C_DUMP_CHUNKS	Additional information about each chunk is printed
_C_DUMP_NODES	Additional information for all nodes within each chunk is printed
_C_DUMP_TREE	Additional information for the cartesian tree used to track free nodes is printed
_C_DUMP_ALL	All available information is printed

The following macros are defined within the <mallocinfo.h> include file to be specified for the verify\_level parameter:

_C_NO_CHECKS	No verification checks are performed
_C_CHECK_TOTALS	Totals are verified for correctness
_C_CHECK_CHUNKS	Additional verifications are performed for each chunk
_C_CHECK_NODES	Additional verifications are performed for all nodes within each chunk
_C_CHECK_TREE	Additional verifications are performed for the cartesian tree used to track free nodes

I	_C_CHECK_ALL	All verifications are performed
1 1 1	_C_CHECK_ALL_AND_ABORT	All verifications are performed, and if any verification fails, the abort() function is called
1	Note: This function is for low-level debug	g of teraspace memory usage within an

# Return Value

If successful, the function returns 0. If an error occurs, the function returns a negative value.

Example that uses \_C\_TS\_malloc\_debug()

This example prints the information returned from \_C\_TS\_malloc\_debug() to stdout . This program is compiled with TERASPACE(\*YES \*TSIFC).

```
#include <stdio.h>
#include <stdlib.h>
#include <mallocinfo.h>
int main (void)
   C mallinfo_t info;
  int
              rc;
  void
              *m;
  /* Allocate a small chunk of memory */
  m = malloc(500);
  rc = _C_TS_malloc_debug(_C_DUMP_TOTALS,
                         C NO CHECKS,
                        &info, sizeof(info));
  if (rc == 0) {
     Printf("_C_TS_malloc_debug successful\n");
  else {
     printf("_C_TS_malloc_debug failed (rc = %d)\n", rc);
  free(m);
/**************
 The output should be similar to:
    total bytes
                     = 524288
    allocated_bytes = 688
    unallocated bytes = 523600
    allocated blocks = 1
    unallocated blocks = 1
    requested_bytes = 500
                     = 12
    pad_bytes
    overhead bytes = 176
  Number of memory chunks = 1
                         = 524288
  Total bytes
  Total allocated bytes = 688
  Total unallocated bytes = 523600
  Total allocated blocks = 1
  Total unallocated blocks = 1
  Total requested bytes = 500
  Total pad bytes
                         = 12
  Total overhead bytes
                         = 176
   C TS malloc debug successful
 **************
Related Information
• "_C_TS_malloc_info() — Determine amount of teraspace memory used"
• "calloc() — Reserve and Initialize Storage" on page 57
• "free() — Release Storage Blocks" on page 118
• "malloc() — Reserve Storage Block" on page 180
```

# \_C\_TS\_malloc\_info() — Determine amount of teraspace memory used

• "realloc() — Change Reserved Storage Block Size" on page 247

Format

"<mallocinfo.h>" on page 8

#include <mallocinfo.h> int C TS malloc info(struct C mallinfo t \*output record, size t sizeofoutput); Language Level: Extended Threadsafe: Yes. Description The \_C\_TS\_malloc\_info() function determines the amount of teraspace memory used and returns the information within the given output\_record structure. Note: This function is for low-level debug of teraspace memory usage within an application. Return Value If successful, the function returns 0. If an error occurs, the function returns a negative value. Example that uses \_C\_TS\_malloc\_info() This example prints the information returned from \_C\_TS\_malloc\_info() to stdout . This program is compiled with TERASPACE(\*YES \*TSIFC).

```
#include <stdio.h>
#include <stdlib.h>
#include <mallocinfo.h>
int main (void)
   C mallinfo_t info;
  int
               rc;
  void
               *m;
   /* Allocate a small chunk of memory */
  m = malloc(500);
  rc = _C_TS_malloc_info(&info, sizeof(info));
  if (rc == 0) {
                                    = %11u\n",
     printf("Total bytes
            info.total bytes);
     printf("Total allocated bytes
                                    = %11u\n",
            info.allocated bytes);
     printf("Total unallocated bytes = %llu\n",
            info.unallocated bytes);
     printf("Total allocated blocks
                                    = %11u\n",
            info.allocated blocks);
     printf("Total unallocated blocks = %llu\n",
            info.unallocated_blocks);
     printf("Total requested bytes
                                    = %11u\n",
            info.requested bytes);
     printf("Total pad bytes
                                    = %11u\n",
            info.pad bytes);
     printf("Total overhead bytes
                                    = %11u\n",
            info.overhead_bytes);
   }
     printf("_C_TS_malloc_info failed (rc = %d)\n", rc);
   free(m);
/*****************
 The output should be similar to:
  Total bytes
                          = 524288
  Total allocated bytes
                         = 688
  Total unallocated bytes = 523600
  Total allocated blocks = 1
   Total unallocated blocks = 1
  Total requested bytes = 500
  Total pad bytes
                         = 12
  Total overhead bytes
                          = 176
                                ******
```

- "\_C\_TS\_malloc\_debug() Determine amount of teraspace memory used (with optional dumps and verification)" on page 71
- "calloc() Reserve and Initialize Storage" on page 57
- "free() Release Storage Blocks" on page 118
- "malloc() Reserve Storage Block" on page 180
- "realloc() Change Reserved Storage Block Size" on page 247
- "<mallocinfo.h>" on page 8

# difftime() — Compute Time Difference

# **Format**

```
#include <time.h>
double difftime(time_t time2, time_t time1);
```

Language Level: ANSI

Threadsafe: Yes.

# Description

The difftime() function computes the difference in seconds between *time2* and *time1*.

# Return Value

The difftime() function returns the elapsed time in seconds from *time1* to *time2* as a double precision number. Type time\_t is defined in <time.h>.

# Example that uses difftime()

This example shows a timing application that uses difftime(). The example calculates how long, on average, it takes to find the prime numbers from 2 to 10000.

```
#include <time.h>
#include <stdio.h>
#define RUNS 1000
#define SIZE 10000
int mark[SIZE];
int main(void)
  time t start, finish;
  int \overline{i}, loop, n, num;
   time(&start);
   /* This loop finds the prime numbers between 2 and SIZE */
   for (loop = 0; loop < RUNS; ++loop)
     for (n = 0; n < SIZE; ++n)
        mark [n] = 0;
      /* This loops marks all the composite numbers with -1 */
     for (num = 0, n = 2; n < SIZE; ++n)
        if ( ! mark[n])
           for (i = 2 * n; i < SIZE; i += n)
               mark[i] = -1;
           ++num;
   time(&finish);
  printf("Program takes an average of %f seconds "
                 "to find %d primes.\n",
                  difftime(finish,start)/RUNS, num);
/******* Output should be similar: *********
The program takes an average of 0.106000 seconds to find 1229 primes.
*/
Related Information
• "asctime() — Convert Time to Character String" on page 41
• "asctime_r() — Convert Time to Character String (Restartable)" on page 43
• "ctime() — Convert Time to Character String" on page 68
• "ctime_r() — Convert Time to Character String (Restartable)" on page 69
• "gmtime() — Convert Time" on page 151
• "gmtime_r() — Convert Time (Restartable)" on page 153
• "localtime() — Convert Time" on page 173
• "localtime_r() — Convert Time (Restartable)" on page 174
• "mktime() — Convert Local Time" on page 204

    "strftime() — Convert Date/Time to String" on page 354

• "time() — Determine Current Time" on page 391
```

# div() — Calculate Quotient and Remainder

• "<time.h>" on page 16

Format

```
#include <stdlib.h>
div t div(int numerator, int denominator);
```

# Language Level: ANSI

**Threadsafe:** Yes. However, only the function version is threadsafe. The macro version is NOT threadsafe.

# Description

The div() function calculates the quotient and remainder of the division of *numerator* by *denominator*.

### Return Value

The div() function returns a structure of type div\_t, containing both the quotient int quot and the remainder int rem. If the return value cannot be represented, its value is undefined. If *denominator* is 0, an exception will be raised.

# Example that uses div()

This example uses div() to calculate the quotients and remainders for a set of two dividends and two divisors.

```
#include <stdlib.h>
#include <stdio.h>
int main(void)
   int num[2] = \{45, -45\};
   int den[2] = \{7,-7\};
   div_t ans; /* div_t is a struct type containing two ints:
                     'quot' stores quotient; 'rem' stores remainder */
   short i,j;
   printf("Results of division:\n");
   for (i = 0; i < 2; i++)
       for (j = 0; j < 2; j++)
          ans = div(num[i],den[j]);
          printf("Dividend: %6d Divisor: %6d", num[i], den[j]);
          printf(" Quotient: %6d Remainder: %6d\n", ans.quot, ans.rem);
/****** Output should be similar to: ********
Results of division:
Dividend: 45 Divisor: 7 Quotient: 6 Remainder: 3
Dividend: 45 Divisor: -7 Quotient: -6 Remainder: 3
Dividend: -45 Divisor: 7 Quotient: -6 Remainder: -3
Dividend: -45 Divisor: -7 Quotient: 6 Remainder: -3
```

- "ldiv() lldiv() Perform Long and Long Long Division" on page 166
- "<stdlib.h>" on page 15

# erf() - erfc() - Calculate Error Functions

### **Format**

```
#include <math.h>
double erf(double x);
double erfc(double x);
```

Language Level: ILE C Extension

Threadsafe: Yes.

### Description

The erf() function calculates the error function of:

$$2\pi^{-1/2}\int_{0}^{x}e^{-t^{2}}dt$$

The erfc() function computes the value of 1.0 - erf(x). The erfc() function is used in place of erf() for large values of x.

### Return Value

The erf() function returns a double value that represents the error function. The erfc() function returns a double value representing 1.0 - erf.

# Example that uses erf()

This example uses erf() and erfc() to compute the error function of two numbers.

- "Bessel Functions" on page 52
- "gamma() Gamma Function" on page 140

# exit() — End Program

#### **Format**

```
#include <stdlib.h>
void exit(int status);
```

Language Level: ANSI

Threadsafe: Yes.

# Description

The exit() function returns control to the host environment from the program. It first calls all functions that are registered with the atexit() function, in reverse order; that is, the last one that is registered is the first one called. It deletes all buffers and closes all open files before ending the program.

The argument *status* can have a value from 0 to 255 inclusive, or be one of the macros EXIT\_SUCCESS or EXIT\_FAILURE. A *status* value of EXIT\_SUCCESS or 0 indicates a normal exit; otherwise, another status value is returned.

**Note:** When compiled with SYSIFCOPT(\*ASYNCSIGNAL), exit() cannot be called in a signal handler.

#### Return Value

The exit() function returns both control and the value of *status* to the operating system.

# Example that uses exit()

This example ends the program after deleting buffers and closing any open files if it cannot open the file myfile.

- "abort() Stop a Program" on page 38
- "atexit() Record Program Ending Function" on page 48
- "signal() Handle Interrupt Signals" on page 330
- "<stdlib.h>" on page 15

# exp() — Calculate Exponential Function

### **Format**

```
#include <math.h>
double exp(double x);
```

Language Level: ANSI

Threadsafe: Yes.

# Description

The exp() function calculates the exponential value of a floating-point argument x (  $e^x$  , where e equals 2.17128128...).

### Return Value

If an overflow occurs, the exp() function returns HUGE\_VAL. If an underflow occurs, it returns 0. Both overflow and underflow set errno to ERANGE. The value of errno may also be set to EDOM.

# Example that uses exp()

This example calculates y as the exponential function of x:

### **Related Information**

- "log() Calculate Natural Logarithm" on page 175
- "log10() Calculate Base 10 Logarithm" on page 176
- "<math.h>" on page 7

# fabs() — Calculate Floating-Point Absolute Value

### **Format**

```
#include <math.h>
double fabs(double x);
```

Language Level: ANSI

Threadsafe: Yes.

# Description

The fabs() function calculates the absolute value of the floating-point argument x.

# Return Value

The fabs() function returns the absolute value. There is no error return value.

# Example that uses fabs()

This example calculates y as the absolute value of x:

```
#include <math.h>
#include <stdio.h>
int main(void)
  double x, y;
  x = -5.6798;
  y = fabs(x);
  printf("fabs(%\fint{lf}) = %\fint{lf}\n", x, y);
/******* Output should be similar to: ********
fabs(-5.679800) = 5.679800
```

### **Related Information**

- "abs() Calculate Integer Absolute Value" on page 39
- "labs() llabs() Calculate Absolute Value of Long and Long Long Integer" on page 164
- "<math.h>" on page 7

# fclose() — Close Stream

# **Format**

```
#include <stdio.h>
int fclose(FILE *stream);
```

Language Level: ANSI

Threadsafe: Yes.

# Description

The fclose() function closes a stream pointed to by stream. This function deletes all buffers that are associated with the stream before closing it. When it closes the stream, the function releases any buffers that the system reserved. When a binary stream is closed, the last record in the file is padded with null characters (\0) to the end of the record.

### Return Value

The fclose() function returns 0 if it successfully closes the stream, or EOF if any errors were detected.

The value of errno may be set to:

# Value Meaning

# **ENOTOPEN**

The file is not open.

# **EIOERROR**

A non-recoverable I/O error occurred.

# **EIORECERR**

A recoverable I/O error occurred.

# **ESCANFAILURE**

The file was marked with a scan failure.

**Note:** The storage pointed to by the FILE pointer is freed by the fclose() function. After the use of the fclose() function, any attempt to use the FILE pointer is not valid.

# Example that uses fclose()

This example opens a file myfile for reading as a stream; then it closes this file. #include <stdio.h>

```
#define NUM_ALPHA 26
int main(void)
{
    FILE *stream;
    char buffer[NUM_ALPHA];
    if (( stream = fopen("mylib/myfile", "r"))!= NULL )
    {
        fread( buffer, sizeof( char ), NUM_ALPHA, stream );
        printf( "buffer = %s\n", buffer );
    }
    if (fclose(stream)) /* Close the stream. */
        perror("fclose error");
    else printf("File mylib/myfile closed successfully.\n");
}
```

### **Related Information**

- "fflush() Write Buffer to File" on page 87
- "fopen() Open Files" on page 100
- "freopen() Redirect Open Files" on page 120
- "<stdio.h>" on page 14

# fdopen() — Associates Stream With File Descriptor

#### **Format**

```
#include <stdio.h>
FILE *fdopen(int handle, char *type);
```

Language Level: XPG4

Threadsafe: Yes.

Description

The fdopen() function is made available by specifying SYSIFCOPT(\*IFSIO) on the compilation command.

The fdopen() function associates an input or output stream with the file that is identified by handle. The type variable is a character string specifying the type of access that is requested for the stream.

# Mode Description

- Create a stream to read a text file. The file pointer is set to the beginning of the file.
- Create a stream to write to a text file. The file pointer is set to the w beginning of the file.
- Create a stream to write, in append mode, at the end of the text file. The file pointer is set to the end of the file.
- Create a stream for reading and writing a text file. The file pointer is set to r+ the beginning of the file.
- Create a stream for reading and writing a text file. The file pointer is set to the beginning of the file.
- Create a stream for reading or writing, in append mode, at the end of the a+text file. The file pointer is set to the end of the file.
- Create a stream to read a binary file. The file pointer is set to the beginning rb of the file.
- Create a stream to write to a binary file. The file pointer is set to the wb beginning of the file.
- Create a stream to write to a binary file in append mode. The file pointer ah is set to the end of the file.

### r+b or rb+

Create a stream for reading and writing a binary file. The file pointer is set to the beginning of the file.

# w+b or wb+

Create a stream for reading and writing a binary file. The file pointer is set to the beginning of the file.

### a+b or ab+

Create a stream for reading and writing to a binary file in append mode. The file pointer is set to the end of the file.

Note: Use the w, w+, wb, wb+, and w+b modes with care; they can destroy existing files.

The specified *type* must be compatible with the access method you used to open the file. If the file was opened with the O\_APPEND flag, the stream mode must be a, a+, ab, a+b, or ab+. To use the fdopen() function you need a file descriptor. To get a descriptor use the POSIX function open(). The O\_APPEND flag is a mode for open(). Modes for open() are defined in QSYSINC/H/FCNTL. For further information see the APIs topic in the iSeries Information Center.

If fdopen() returns NULL, use close() to close the file. If fdopen() is successful, you must use fclose() to close the stream and file.

# Return Value

The fdopen() function returns a pointer to a file structure that can be used to access the open file. A NULL pointer return value indicates an error.

# Example that uses fdopen()

This example opens the file sample.dat and associates a stream with the file using fdopen(). It then reads from the stream into the buffer.

```
/* compile with SYSIFCOPT(*IFSIO) */
#include <stdio.h>
#include <stdlib.h>
#include <fcntl.h>
#include <string.h>
int main(void)
  long length;
  int fh;
  char buffer[20];
  FILE *fp;
  printf("\nCreating sample.dat.\n");
   if ((fp= fopen("/sample.dat", "w")) == NULL) {
      perror(" File was not created: ");
      exit(1);
  fputs("Sample Program", fp);
  fclose(fp);
  memset(buffer, '\0', 20);
                                                       /* Initialize buffer*/
   if (-1 == (fh = open("/sample.dat", O RDWR O APPEND))) {
     perror("Unable to open sample.dat");
     exit(1);
   if (NULL == (fp = fdopen(fh, "r"))) {
     perror("fdopen failed");
     close(fh);
     exit(1);
  if (14 != fread(buffer, 1, 14, fp)) {
     perror("fread failed");
     fclose(fp);
     exit(1);
  printf("Successfully read from the stream the following:\n%s.\n", buffer);
  fclose(fp);
  return 1;
   * The output should be:
   * Creating sample.dat.
   * Successfully read from the stream the following:
   * Sample Program.
}
```

- "fclose() Close Stream" on page 82
- "fopen() Open Files" on page 100
- "fseek() fseeko() Reposition File Position" on page 124
- "fsetpos() Set File Position" on page 126

- "rewind() Adjust Current File Position" on page 259
- "<stdio.h>" on page 14
- open API in the APIs topic in the iSeries Information Center.
- close API in the APIs topic in the iSeries Information Center.

# feof() — Test End-of-File Indicator

# **Format**

```
#include <stdio.h>
int feof(FILE *stream);
```

Language Level: ANSI

Threadsafe: Yes.

# Description

The feof() function indicates whether the end-of-file flag is set for the given *stream*. The end-of-file flag is set by several functions to indicate the end of the file. The end-of-file flag is cleared by calling the rewind(), fsetpos(), fseek(), or clearerr() functions for this stream.

#### Return Value

The feof() function returns a nonzero value if and only if the EOF flag is set; otherwise, it returns 0.

# Example that uses feof()

This example scans the input stream until it reads an end-of-file character.

```
#include <stdio.h>
#include <stdlib.h>

int main(void)
{
    char string[100];
    FILE *stream;
    memset(string, 0, sizeof(string));
    stream = fopen("qcpple/qacsrc(feof)", "r");

    fscanf(stream, "%s", string);
    while (!feof(stream))
    {
        printf("%s\n", string);
        memset(string, 0, sizeof(string));
        fscanf(stream, "%s", string);
    }
}
```

- "clearerr() Reset Error Indicators" on page 64
- "ferror() Test for Read/Write Errors" on page 87
- "fseek() fseeko() Reposition File Position" on page 124
- "fsetpos() Set File Position" on page 126
- "perror() Print Error Message" on page 209
- "rewind() Adjust Current File Position" on page 259

# ferror() — Test for Read/Write Errors

### **Format**

```
#include <stdio.h>
int ferror(FILE *stream);
```

# Language Level: ANSI

Threadsafe: Yes.

# Description

The ferror() function tests for an error in reading from or writing to the given *stream*. If an error occurs, the error indicator for the *stream* remains set until you close *stream*, call the rewind() function, or call the clearerr() function.

# Return Value

The ferror() function returns a nonzero value to indicate an error on the given *stream*. A return value of 0 means that no error has occurred.

# Example that uses ferror()

This example puts data out to a stream, and then checks that a write error has not occurred.

```
#include <stdio.h>
int main(void)
{
    FILE *stream;
    char *string = "Important information";
    stream = fopen("mylib/myfile", "w");

    fprintf(stream, "%s\n", string);
    if (ferror(stream))
    {
        printf("write error\n");
        clearerr(stream);
    }
    if (fclose(stream))
        perror("fclose error");
}
```

# **Related Information**

- "clearerr() Reset Error Indicators" on page 64
- "feof() Test End-of-File Indicator" on page 86
- "fopen() Open Files" on page 100
- "perror() Print Error Message" on page 209
- "strerror() Set Pointer to Run-Time Error Message" on page 350
- "<stdio.h>" on page 14

# fflush() — Write Buffer to File

# **Format**

```
#include <stdio.h>
int fflush(FILE *stream);
```

Language Level: ANSI

Threadsafe: Yes.

# Description

The fflush() function causes the system to empty the buffer that is associated with the specified output stream, if possible. If the stream is open for input, the fflush() function undoes the effect of any ungetc() function. The stream remains open after the call.

If *stream* is NULL, the system flushes all open streams.

Note: The system automatically deletes buffers when you close the stream, or when a program ends normally without closing the stream.

# Return Value

The fflush() function returns the value 0 if it successfully deletes the buffer. It returns EOF if an error occurs.

The value of errno may be set to:

# Value Meaning

# **ENOTOPEN**

The file is not open.

### **ERECIO**

The file is opened for record I/O.

### **ESTDIN**

stdin cannot be opened.

# **EIOERROR**

A non-recoverable I/O error occurred.

# **EIORECERR**

A recoverable I/O error occurred.

The fflush() function is not supported for files that are opened with type=record.

### Example that uses fflush()

This example deletes a stream buffer.

# **Related Information**

- "fclose() Close Stream" on page 82
- "fopen() Open Files" on page 100
- "setbuf() Control Buffering" on page 319
- "ungetc() Push Character onto Input Stream" on page 399
- "<stdio.h>" on page 14

# fgetc() — Read a Character

# Format

```
#include <stdio.h>
int fgetc(FILE *stream);
```

Language Level: ANSI

Threadsafe: Yes.

# Description

The fgetc() function reads a single unsigned character from the input *stream* at the current position and increases the associated file pointer, if any, so that it points to the next character.

**Note:** The fgetc()function is identical to getc(), but it is always defined as a function call; it is never replaced by a macro.

### Return Value

The fgetc() function returns the character that is read as an integer. An EOF return value indicates an error or an end-of-file condition. Use the feof() or the ferror() function to determine whether the EOF value indicates an error or the end of the file.

The value of errno may be set to:

# Value Meaning

#### **EBADF**

The file pointer or descriptor is not valid.

# **ECONVERT**

A conversion error occurred.

#### **ENOTREAD**

The file is not open for read operations.

# **EGETANDPUT**

An read operation that was not allowed occurred after a write operation.

### **ERECIO**

The file is open for record I/O.

### **ESTDIN**

stdin cannot be opened.

### **EIOERROR**

A non-recoverable I/O error occurred.

### **EIORECERR**

A recoverable I/O error occurred.

The fgetc() function is not supported for files that are opened with type=record.

# Example that uses fgetc()

This example gathers a line of input from a stream.

```
#include <stdio.h>
#define MAX LEN 80
int main(void)
  FILE *stream;
  char buffer[MAX_LEN + 1];
  int i, ch;
  stream = fopen("mylib/myfile", "r");
  for (i = 0; (i < (sizeof(buffer)-1) &&
      ((ch = fgetc(stream)) != EOF) && (ch != '\n')); i++)
    buffer[i] = ch;
  buffer[i] = '\0';
  if (fclose(stream))
    perror("fclose error");
  printf("line: %s\n", buffer);
If FILENAME contains: one two three
    The output should be:
    line: one two three
```

- "feof() Test End-of-File Indicator" on page 86
- "ferror() Test for Read/Write Errors" on page 87
- "fgetwc() Read Wide Character from Stream" on page 94

- "fputc() Write Character" on page 109
- "getc() getchar() Read a Character" on page 142
- "getwc() Read Wide Character from Stream" on page 147
- "getwchar() Get Wide Character from stdin" on page 149
- "<stdio.h>" on page 14

# fgetpos() — Get File Position

### **Format**

```
#include <stdio.h>
int fgetpos(FILE *stream, fpos t *pos);
```

Language Level: ANSI

Threadsafe: YES

# Description

The fgetpos() function stores the current position of the file pointer that is associated with *stream* into the object pointed to by *pos*. The value pointed to by *pos* can be used later in a call to fsetpos() to reposition the *stream*.

### Return Value

The fgetpos() function returns 0 if successful; on error, it returns nonzero and sets errno to a nonzero value.

The value of errno may be set to:

# Value Meaning

# **EBADF**

The file pointer or descriptor is not valid.

### **EBADSEEK**

Bad offset for a seek operation.

### **ENODEV**

Operation was attempted on a wrong device.

# **ENOTOPEN**

The file is not open.

# **ERECIO**

The file is open for record I/O.

#### **ESTDERR**

stderr cannot be opened.

# **ESTDIN**

stdin cannot be opened.

### **ESTDOUT**

stdout cannot be opened.

### **EIOERROR**

A non-recoverable I/O error occurred.

# EIORECERR

A recoverable I/O error occurred.

The fgetpos() function is not supported for files that are opened with type=record.

# Example that uses fgetpos()

This example opens the file myfile for reading and stores the current file pointer position into the variable pos.

```
#include <stdio.h>
FILE *stream:
int main(void)
  int retcode;
  fpos_t pos;
  stream = fopen("mylib/myfile", "rb");
  /* The value returned by fgetpos can be used by fsetpos */
  /* to set the file pointer if 'retcode' is 0
  if ((retcode = fgetpos(stream, Point-of-Sale)) == 0)
     printf("Current position of file pointer found\n");
   fclose(stream);
```

### **Related Information**

- "fseek() fseeko() Reposition File Position" on page 124
- "fsetpos() Set File Position" on page 126
- "ftell() ftello() Get Current Position" on page 128
- "<stdio.h>" on page 14

# fgets() — Read a String

### **Format**

```
#include <stdio.h>
char *fgets (char *string, int n, FILE *stream);
```

### Language Level: ANSI

Threadsafe: Yes.

# Description

The fgets() function reads characters from the current *stream* position up to and including the first new-line character (\n), up to the end of the stream, or until the number of characters read is equal to n-1, whichever comes first. The fgets() function stores the result in string and adds a null character (\0) to the end of the string. The *string* includes the new-line character, if read. If n is equal to 1, the string is empty.

#### Return Value

The fgets() function returns a pointer to the string buffer if successful. A NULL return value indicates an error or an end-of-file condition. Use the feof() or ferror() functions to determine whether the NULL value indicates an error or the end of the file. In either case, the value of the string is unchanged.

The fgets() function is not supported for files that are opened with type=record.

The value of errno may be set to:

# Value Meaning

### **EBADF**

| | The file pointer or descriptor is not valid.

# **ECONVERT**

A conversion error occurred.

### **ENOTREAD**

The file is not open for read operations.

# **EGETANDPUT**

An read operation that was not allowed occurred after a write operation.

### **ERECIO**

The file is open for record I/O.

# **ESTDIN**

stdin cannot be opened.

### **EIOERROR**

A non-recoverable I/O error occurred.

#### **EIORECERR**

A recoverable I/O error occurred.

# Example that uses fgets()

This example gets a line of input from a data stream. The example reads no more than MAX\_LEN - 1 characters, or up to a new-line character from the stream.

```
#include <stdio.h>
#define MAX_LEN 100
int main(void)
{
   FILE *stream;
   char line[MAX_LEN], *result;
   stream = fopen("mylib/myfile","rb");
   if ((result = fgets(line,MAX_LEN,stream)) != NULL)
        printf("The string is %s\n", result);
   if (fclose(stream))
        perror("fclose error");
}
```

- "feof() Test End-of-File Indicator" on page 86
- "ferror() Test for Read/Write Errors" on page 87
- "fgetws() Read Wide-Character String from Stream" on page 96
- "fputs() Write String" on page 112
- "gets() Read a Line" on page 146
- "puts() Write a String" on page 224
- "<stdio.h>" on page 14

# fgetwc() — Read Wide Character from Stream

### **Format**

```
#include <wchar.h>
#include <stdio.h>
wint t fgetwc(FILE *stream);
```

Language Level: ANSI

Threadsafe: Yes.

### Description

The fgetwc() reads the next multibyte character from the input stream pointed to by stream, converts it to a wide character, and advances the associated file position indicator for the stream (if defined).

Using non-wide-character functions with fgetwc() on the same stream results in undefined behavior. After calling fgetwc(), flush the buffer or reposition the stream pointer before calling a write function for the stream, unless EOF has been reached. After a write operation on the stream, flush the buffer or reposition the stream pointer before calling fgetwc().

#### Notes:

- 1. The behavior of the fgetwc() function is affected by the LC\_CTYPE category of the current locale. If you change the category between subsequent read operations on the same stream, undefined results can occur.
- 2. This function is not available when either LOCALETYPE(\*CLD) or SYSIFCOPT(\*NOIFSIO) is specified on the compilation command.

### Return Value

The fgetwc() function returns the next wide character that corresponds to the multibyte character from the input stream pointed to by stream. If the stream is at EOF, the EOF indicator for the stream is set, and fgetwc() returns WEOF.

If a read error occurs, the error indicator for the stream is set, and the fgetwc() function returns WEOF. If an encoding error occurs (an error converting the multibyte character into a wide character), the fgetwc() function sets errno to EILSEQ and returns WEOF.

Use the ferror() and feof() functions to distinguish between a read error and an EOF. EOF is only reached when an attempt is made to read past the last byte of data. Reading up to and including the last byte of data does not turn on the EOF indicator.

The value of errno may be set to:

Value Meaning

**EBADF** 

The file pointer or descriptor is not valid.

**ENOTREAD** 

The file is not open for read operations.

**EGETANDPUT** 

An read operation that was not allowed occurred after a write operation.

#### **ERECIO**

The file is open for record I/O.

# **ESTDIN**

stdin cannot be opened.

#### **EIOERROR**

A non-recoverable I/O error occurred.

### **EIORECERR**

A recoverable I/O error occurred.

#### **EILSEO**

An invalid multibyte character sequence was encountered.

### **ECONVERT**

A conversion error occurred.

# Example that uses fgetwc()

This example opens a file, reads in each wide character, and prints out the characters.

```
#include <stdio.h>
#include <stdlib.h>
#include <wchar.h>
#include <errno.h>
int main(void)
  FILE *stream;
  wint t wc;
  if (NULL == (stream = fopen("fgetwc.dat", "r"))) {
     printf("Unable to open: \"fgetwc.dat\"\n");
     exit(1);
  errno = 0;
  while (WEOF != (wc = fgetwc(stream)))
     printf("wc = %lc\n", wc);
  if (EILSEQ == errno) {
     printf("An invalid wide character was encountered.\n");
     exit(1);
  fclose(stream);
  return 0;
* * * End of File * * *
```

- "fgetc() Read a Character" on page 89
- "fputwc() Write Wide Character" on page 113
- "fgetws() Read Wide-Character String from Stream" on page 96
- "getc() getchar() Read a Character" on page 142
- "getwc() Read Wide Character from Stream" on page 147
- "getwchar() Get Wide Character from stdin" on page 149
- "<stdio.h>" on page 14
- "<wchar.h>" on page 17

# fgetws() — Read Wide-Character String from Stream

### **Format**

```
#include <wchar.h>
#include <stdio.h>
wchar_t *fgetws(wchar_t *wcs, int n, FILE *stream);
```

Language Level: ANSI

Threadsafe: Yes.

### Description

The fgetws () function reads at most one less than the number of wide characters specified by n from the stream pointed to by stream. The fgetws () function stops reading characters after WEOF, or after it reads a new-line wide character (which is retained). It adds a null wide character immediately after the last wide character read into the array. The fgetws () function advances the file position unless there is an error. If an error occurs, the file position is undefined.

Using non-wide-character functions with the fgetws () function on the same stream results in undefined behavior. After calling the fgetws() function, flush the buffer or reposition the stream pointer before calling a write function for the stream, unless WEOF has been reached. After a write operation on the stream, flush the buffer or reposition the stream pointer before calling the fgetws() function.

#### **Notes:**

- 1. The behavior of the fgetws() function is affected by the LC\_CTYPE category of the current locale. If you change the category between subsequent read operations on the same stream, undefined results can occur.
- 2. This function is not available when either LOCALETYPE(\*CLD) or SYSIFCOPT(\*NOIFSIO) is specified on the compilation command.

# Return Value

If successful, the fgetws() function returns a pointer to the wide-character string wcs. If WEOF is encountered before any wide characters have been read into wcs, the contents of wcs remain unchanged and the fgetws() function returns a null pointer. If WEOF is reached after data has already been read into the string buffer, the fgetws() function returns a pointer to the string buffer to indicate success. A subsequent call would return NULL because WEOF would be reached without any data being read.

If a read error occurs, the contents of wcs are indeterminate, and the fgetws() function returns NULL. If an encoding error occurs (in converting a wide character to a multibyte character), the fgetws() function sets errno to EILSEQ and returns NULL.

If *n* equals 1, the *wcs* buffer has only room for the ending null character, and nothing is read from the stream. (Such an operation is still considered a read operation, so it cannot immediately follow a write operation unless the buffer is flushed or the stream pointer repositioned first.) If n is greater than 1, the fgetws() function fails only if an I/O error occurs, or if WEOF is reached before data is read from the stream.

Use the ferror() and feof() functions to distinguish between a read error and a WEOF. A WEOF error is only reached when an attempt is made to read past the last byte of data. Reading up to and including the last byte of data does not turn on the WEOF indicator.

For information about errno values for fgetws(), see "fgetwc() — Read Wide Character from Stream" on page 94.

# Example that uses fgetws()

I

ı

This example opens a file, reads in the file contents, then prints the file contents.

```
#include <errno.h>
#include <stdio.h>
#include <stdlib.h>
#include <wchar.h>
int main(void)
  FILE
        *stream;
  wchar_t wcs[100];
  if (NULL == (stream = fopen("fgetws.dat", "r"))) {
     printf("Unable to open: \"fgetws.dat\"\n");
     exit(1);
  errno = 0;
  if (NULL == fgetws(wcs, 100, stream)) {
     if (EILSEQ == errno) {
        printf("An invalid wide character was encountered.\n");
        exit(1);
     else if (feof(stream))
            printf("End of file reached.\n");
            perror("Read error.\n");
  printf("wcs = \"%ls\"\n", wcs);
  fclose(stream);
  return 0;
  /*********************
     Assuming the file fgetws.dat contains:
     This test string should not return -1
     The output should be similar to:
     wcs = "This test string should not return -1"
  ***********************************
```

# **Related Information**

- "fgetc() Read a Character" on page 89
- "fgets() Read a String" on page 92
- "fgetwc() Read Wide Character from Stream" on page 94
- "fputws() Write Wide-Character String" on page 115
- "<stdio.h>" on page 14
- "<wchar.h>" on page 17

# fileno() — Determine File Handle

#### **Format**

```
#include <stdio.h>
int fileno(FILE *stream);
```

Language Level: XPG4

Threadsafe: Yes.

# Description

The fileno() function only works in ILE C when the Integrated File System has been enabled. The fileno() function determines the file handle that is currently associated with *stream*.

#### Return Value

If the environment variable QIBM\_USE\_DESCRIPTOR\_STDIO is set to Yes, the fileno()function returns 0 for stdin, 1 for stdout, and 2 for stderr.

With QIBM\_USE\_DESCRIPTOR\_STDIO set to No, the ILE C session files stdin, stdout, and stderr do not have a file descriptor associated with them. The fileno() function will return a value of -1 in this case.

The value of errno can be set to EBADF.

# Example that uses fileno()

This example determines the file handle of the stderr data stream.

### **Related Information**

- "fopen() Open Files" on page 100
- "freopen() Redirect Open Files" on page 120
- "<stdio.h>" on page 14

# floor() —Find Integer <=Argument

# **Format**

```
#include <math.h>
double floor(double x);
```

Language Level: ANSI

Threadsafe: Yes.

# Description

The floor() function calculates the largest integer that is less than or equal to x.

#### Return Value

The floor() function returns the floating-point result as a double value.

The result of floor() cannot have a range error.

# Example that uses floor()

This example assigns y value of the largest integer less than or equal to 2.8 and z the value of the largest integer less than or equal to -2.8.

# **Related Information**

- "ceil() Find Integer >= Argument" on page 63
- "fmod() Calculate Floating-Point Remainder"
- "<math.h>" on page 7

# fmod() — Calculate Floating-Point Remainder

## **Format**

```
#include <math.h>
double fmod(double x, double y);
```

Language Level: ANSI

Threadsafe: Yes.

# Description

The fmod() function calculates the floating-point remainder of x/y. The absolute value of the result is always less than the absolute value of y. The result will have the same sign as x.

### Return Value

The fmod() function returns the floating-point remainder of x/y. If y is zero or if x/y causes an overflow, fmod() returns 0. The value of errno may be set to EDOM.

## Example that uses fmod()

This example computes z as the remainder of x/y; here, x/y is -3 with a remainder of -1.

#### **Related Information**

- "ceil() Find Integer >= Argument" on page 63
- "fabs() Calculate Floating-Point Absolute Value" on page 81
- "floor() —Find Integer <=Argument" on page 99</li>
- "<math.h>" on page 7

# fopen() — Open Files

### **Format**

```
#include <stdio.h>
FILE *fopen(const char *filename, const char *mode);
```

Language Level: ANSI

Threadsafe: Yes.

#### Description

The fopen() function opens the file that is specified by *filename*. The *mode* parameter is a character string specifying the type of access that is requested for the file. The *mode* variable contains one positional parameter followed by optional keyword parameters.

**Note:** When the program is compiled with SYSIFCOPT(\*IFSIO) or SYSIFCOPT(\*IFS64IO), and fopen() creates an IFS file, the owner of the file, the owner's group, and public is given read, write, and execute authority to the file.

The possible values for the positional parameters are:

## Mode Description

- r Open a text file for reading. The file must exist.
- **w** Create a text file for writing. If the given file exists, its contents are destroyed unless it is a logical file.
- a Open a text file in append mode for writing at the end of the file. The fopen() function creates the file if it does not exist and is not a logical file.
- r+ Open a text file for both reading and writing. The file must exist.
- **w+** Create a text file for both reading and writing. If the given file exists, its contents are cleared unless it is a logical file.
- a+ Open a text file in append mode for reading or updating at the end of the file. The fopen() function creates the file if it does not exist.
- **rb** Open a binary file for reading. The file must exist.
- **wb** Create an empty binary file for writing. If the file exists, its contents are cleared unless it is a logical file.
- **ab** Open a binary file in append mode for writing at the end of the file. The fopen function creates the file if it does not exist.

#### r+b or rb+

Open a binary file for both reading and writing. The file must exist.

## w+b or wb+

Create an empty binary file for both reading and writing. If the file exists, its contents will be cleared unless it is a logical file.

#### a+b or ab+

Open a binary file in append mode for writing at the end of the file. The fopen() function creates the file if it does not exist.

#### Notes:

- 1. The fopen() function is not supported for files that are opened with the attributes type=record and ab+, rb+, or wb+
- 2. Use the w, w+, wb, w+b, and wb+ parameters with care; data in existing files of the same name will be lost.

Text files contain printable characters and control characters that are organized into lines. Each line ends with a new-line character, except possibly the last line, depending on the compiler. The system may insert or convert control characters in an output text stream. The fopen() function mode "a" and "a+" can not be used for the QSYS.LIB file system. There are implementation restrictions when using the QSYS.LIB file system for text files in all modes. Seeking beyond the start of files cannot be relied on to work with streams opened in text mode.

**Note:** When you use fopen() to create a file in the QSYS.LIB file system, specifying a library name of \*LIBL or blank causes the file to be created in QTEMP library.

| | |

# CRTSRCPF FILE(MYLIB/MYFILE) RCDLEN(LRECL) MBR(MYMBR) **SYSTEM(\*FILETYPE)**

**Note:** Data output to a text stream may not compare as equal to the same data on input. The QSYS.LIB file system treats database files as a directory of members. The database file must exist before a member can be dynamically created when using the fopen() function.

See Large file support in the Files and file systems, Integrated File System topic in the iSeries Information Center. for the current file system limit for the Integrated File System. There are three methods you can use to allow your application programs access to 64-bit C runtime functions for IFS files larger than 2 gigabytes:

- Specify SYSIFCOPT(\*IFS64IO) on a compilation command, which causes the native C compiler to define \_IFS64\_IO\_. This causes the macros \_LARGE\_FILES and \_LARGE\_FILE\_API to be defined.
- Define the macro \_LARGE\_FILES, either in the program source or by specifying DEFINE('\_LARGE\_FILES') on a compilation command. The existing C runtime functions and the relevant data types in the code will all be automatically mapped or redefined to their 64-bit versions.
- Define the macro \_LARGE\_FILE\_API, either in the program source or by specifying DEFINE('\_LARGE\_FILE\_API') on a compilation command. This makes visible the set of of new 64-bit C runtime functions and data types. The application must explicitly specify the name of the C runtime functions, both existing version and 64-bit version, to use.

The 64-bit C runtime functions include the following: int fgetpos64(), FILE \*fopen64(), FILE \*freopen64(), FILE \*wfopen64(), int fsetpos64(FILE \*, const fpost64 t \*), FILE \*tmpfile64(), int fseeko(FILE \*, off\_t, int), int fseeko64(FILE \*, off64\_t, int), off\_t ftello(FILE \*), and off64\_t ftello64().

Binary files contain a series of characters. For binary files, the system does not translate control characters on input or output.

If a binary file does not exist, you can create one using the following command:

# CRTPF FILE(MYLIB/MYFILE) RCDLEN(LRECL) MBR(MYMBR) MAXMBRS(\*NOMAX) SYSTEM(\*FILETYPE)

When you open a file with a, a+, ab, a+b or ab+ mode, all write operations take place at the end of the file. Although you can reposition the file pointer using the fseek() function or the rewind() function, the write functions move the file pointer back to the end of the file before they carry out any operation. This action prevents you from overwriting existing data.

When you specify the update mode (using + in the second or third position), you can both read from and write to the file. However, when switching between reading and writing, you must include an intervening positioning function such as the fseek(), fsetpos(), rewind(), or fflush(). Output may immediately follow input if the end-of-file was detected.

### Keyword parameters for non-Integrated File System

blksize=value

Specifies the maximum length, in bytes, of a physical block of records.

#### **lrecl=**value

Specifies the length, in bytes, for fixed-length records and the maximum length for variable-length records.

#### recfm=value

value can be:

F fixed-length, deblocked records

FB fixed-length, blocked records

V variable-length, deblocked records

**VB** variable-length, blocked records

VBS variable-length, blocked, spanned records for tape files

VS variable-length, deblocked, spanned records for tape files

D variable-length, deblocked, unspanned records for ASCII D format for tape files

**DB** variable-length, blocked, unspanned records for ASCII D format for tape files

U undefined format for tape files

**FA** fixed-length that uses first character forms control data for printer files

**Note:** If the file is created using CTLCHAR(\*FCFC), the first character form control will be used. If it is created using CTLCHAR(\*NONE), the first character form control will not be used.

### commit=value

value can be:

N This parameter identifies that this file is not opened under commitment control. This is the default.

Y This parameter identifies that this file is opened under commitment control.

# ccsid=value

If a CCSID that is not supported by the iSeries is specified, it is ignored by data management.

When LOCALETYPE(\*LOCALEUTF) is specified on the compilation command, the default value is the LC\_CTYPE CCSID value, which is determine by your current locale setting. See "setlocale() — Set Locale" on page 322 for further information about locale settings. When LOCALETYPE(\*LOCALEUTF) is not specified on the compilation command, the default value is the job CCSID value.

## arrseq=value

value can be:

N This parameter identifies that this file is processed in the way it was created. This is the default.

Y This parameter identifies that this file is processed in arrival sequence.

#### indicators=value

value can be:

N This parameter identifies that indicators in display, ICF, or printer files are stored in the file buffer. This is the default.

Y This parameter identifies that indicators in display, ICF, or printer files are stored in a separate indicator area, not in the file buffer. A file buffer is the area the iSeries system uses to transfer data to and from the user program and the operating system when writing and reading. You must store indicators in a separate indicator area when processing ICF files.

## type=value

value can be:

**memory** This parameter identifies this file as a memory file that is available only from C programs. This is the default.

record This parameter specifies that the file is to be opened for sequential record I/O. The file must be opened as a binary file; otherwise, the fopen() function fails. Read and write operations are done with the fread() function and the fwrite() functions.

## Keyword parameters for Integrated File System only

# type=value

value can be:

record The file is opened for sequential record I/O. (File has to be opened as binary stream.)

#### ccsid=value

ccsid is converted to a code page value. The default is to use the job CCSID value as the code page. The CCSID and codepage option cannot both be specified. The CCSID option provides compatibility with iSeries and Data management based stream I/O.

**Note:** Mixed data (the data contains both single and double-byte characters) is not supported for a file data processing mode of text. Mixed data is supported for a file processing mode of binary.

If you specify the ccsid keyword, you cannot specify the o\_ccsid keyword or the codepage keyword.

Because of the possible expansion or contraction of converted data, making assumptions about data size and the current file offset is dangerous. For example, a file might have a physical size of 100 bytes, but after an application has read 100 bytes from the file, the current file offset may be only 50. In order to read the whole file, the application might have to read 200 bytes or more, depending on the CCSIDs involved. Therefore, file positioning functions such as ftell(), fseek(), fgetpos(), and fsetpos() will not work. These functions will fail with ENOTSUP. Read functions also will not work if buffering is on, as it is by default. To turn buffering off, use the setvbuf function with the \_IONBF keyword.

The fopen() function will fail with the ECONVERT error when all of the following three conditions occur:

- The file data processing mode is text.
- The code page is not specified.
- The CCSID of the job is 'mixed-data' (the data contains both single- and double-byte characters).

o ccsid=value

When LOCALETYPE(\*LOCALEUTF) is specified on the compilation command, the default value is the LC\_CTYPE CCSID value, which is determine by your current locale setting. See "setlocale() — Set Locale" on page 322 for further information about locale settings. When LOCALETYPE(\*LOCALEUTF) is not specified on the compilation command, the default value is the job CCSID value.

This parameter is similar to the *ccsid* parameter, except that the value specified is not converted to a code page. Also, mixed data is supported. If the file is created, it is tagged with the specified CCSID. If the file already exists, data will be converted from the CCSID of the file to the specified CCSID on read operations. On write operations, the data is assumed to be in the specified CCSID, and is converted to the CCSID of the file.

Because of the possible expansion or contraction of converted data, making assumptions about data size and the current file offset is dangerous. For example, a file might have a physical size of 100 bytes, but after an application has read 100 bytes from the file, the current file offset may be only 50. In order to read the whole file, the application might have to read 200 bytes or more, depending on the CCSIDs involved. Therefore, file positioning functions such as ftell(), fseek(), fgetpos(), and fsetpos() will not work. These functions will fail with ENOTSUP. Read functions also will not work if buffering is on, as it is by default. To turn buffering off, use the setvbuf function with the \_IONBF keyword.

```
Example that uses o_ccsid
```

```
/* Create a file that is tagged with CCSID 37 */
if ((fp = fopen("/MYFILE" , "w, o ccsid=37")) == NULL) {
   printf("Failed to open file with o ccsid=37\n");
fclose(fp);
/* Now reopen the file with CCSID 13488, because your application
wants to deal with the data in UNICODE */
if ((fp = fopen("/MYFILE", "r+, o ccsid=13488")) == NULL) {
   printf("Failed to open file with o ccsid=13488\n");
/* Turn buffering off because read functions do not work when
buffering is on */
if (setbuf(fp, NULL, _IONBF, 0) != 0){
    printf("Unable to turn buffering off\n");
/* Because you opened with o ccsid = 13488, you must provide
all input data as unicode.
If this program is compiled with LOCALETYPE(*LOCALEUCS2),
L constrants will be unicode. */
funcreturn = fputws(L"ABC", fp); /* Write a unicode ABC to the file. */
if (funcreturn < 0) {
   printf("Error with 'fputws' on line %d\n", LINE );
/* Because the file was tagged with CCSID 37, the unicode ABC was
converted to EBCDIC ABC when it was written to the file. */
```

#### codepage=value

The code page that is specified by *value* is used.

If you specify the codepage keyword, you cannot specify the ccsid keyword or the o\_ccsid keyword.

If the file to be opened does not exist, and the open mode specifies that the file should be created, the file is created and tagged with the calculated code page. If the file already exists, the data read from the file is converted from the files code page to the calculated code page during the read operation. Data written to the file is assumed to be in the calculated code page and is converted to the code page of the file during the write operation.

#### **crln=**value

value can be:

Y The line terminator to be used is carriage return [CR], new line [NL] combination. When data is read, all carriage returns [CR] are stripped for string functions. When data is written to a file, carriage returns [CR] are added before each new line [NL] character. Line terminator processing only occurs when a file is open with text mode. This is the default.

N The line terminator to be used is new line [NL] only.

The keyword parameters are not case sensitive and should be separated by a comma.

The fopen() function generally fails if parameters are mismatched.

### Return Value

The fopen() function returns a pointer to a FILE structure type that can be used to access the open file.

**Note:** To use stream files (type = record) with record I/O functions, you must cast the FILE pointer to an RFILE pointer.

A NULL pointer return value indicates an error.

The value of errno may be set to:

### Value Meaning

#### **EBADMODE**

The file mode that is specified is not valid.

#### **EBADNAME**

The file name that is specified is not valid.

## **ECONVRT**

Conversion error.

### **ENOENT**

No file or library.

#### **ENOMEM**

Storage allocation request failed.

### **ENOTOPEN**

The file is not open.

## **EIOERROR**

A non-recoverable I/O error occurred.

#### **EIORECERR**

١

A recoverable I/O error occurred.

### **ESCANFAILURE**

The file was marked with a scan failure.

If the mode string passed to fopen() is correct, fopen() will not set errno to EBADMODE, regardless of the file type.

If the mode string that is passed to fopen() is not valid, fopen() will set errno to EBADMODE, regardless of the file type.

If the mode string passed to fopen() is correct, but is invalid to that specific type of file, fopen() will set errno to ENOTOPEN, EIOERROR, or EIORECERR, regardless of the file type.

# Example that uses fopen()

This example attempts to open a file for reading.

```
#include <stdio.h>
#define MAX LEN 60
int main(void)
  FILE *stream;
  fpos t pos;
  char line1[MAX LEN];
  char line2[MAX LEN];
  char *result;
  char ch;
  int num;
   /* The following call opens a text file for reading.
  if ((stream = fopen("mylib/myfile", "r")) == NULL)
      printf("Could not open data file\n");
  else if ((result = fgets(line1,MAX_LEN,stream)) != NULL)
            printf("The string read from myfile: %s\n", result);
            fclose(stream);
  /* The following call opens a fixed record length file */
   /* for reading and writing.
  if ((stream = fopen("mylib/myfile2", "rb+, lrecl=80. \
                 blksize=240, recfm=f")) == NULL)
         printf("Could not open data file\n");
  else {
         fgetpos(stream, Point-of-Sale);
         if (!fread(line2,sizeof(line2),1,stream))
         perror("fread error");
else printf("1st record read from myfile2: %s\n", line2);
         fsetpos(stream, Point-of-Sale);
                                            /* Reset pointer to start of file */
         fputs(result, stream); /* The line read from myfile is */
                                    /* written to myfile2.
         fclose(stream);
```

## **Related Information**

• "fclose() — Close Stream" on page 82

- "fflush() Write Buffer to File" on page 87
- "fread() Read Items" on page 116
- "freopen() Redirect Open Files" on page 120
- "fseek() fseeko() Reposition File Position" on page 124
- "fsetpos() Set File Position" on page 126
- "fwrite() Write Items" on page 136
- "rewind() Adjust Current File Position" on page 259
- "wfopen() —Open Files" on page 476
- "<stdio.h>" on page 14
- open() API in the APIs in the iSeries Information Center.

# fprintf() — Write Formatted Data to a Stream

### **Format**

```
#include <stdio.h>
int fprintf(FILE *stream, const char *format-string, argument-list);
```

Language Level: ANSI

Threadsafe: Yes.

# Description

The fprintf() function formats and writes a series of characters and values to the output stream. The fprintf() function converts each entry in argument-list, if any, and writes to the stream according to the corresponding format specification in the format-string.

The format-string has the same form and function as the format-string argument for the printf() function.

#### Return Value

The fprintf() function returns the number of bytes that are printed or a negative value if an output error occurs.

For information about errno values for fprintf(), see "printf() — Print Formatted Characters" on page 211.

### Example that uses fprintf()

This example sends a line of asterisks for each integer in the array count to the file myfile. The number of asterisks that are printed on each line corresponds to an integer in the array.

```
#include <stdio.h>
int count [10] = \{1, 5, 8, 3, 0, 3, 5, 6, 8, 10\};
int main(void)
  int i,j;
  FILE *stream;
  stream = fopen("mylib/myfile", "w");
                 /* Open the stream for writing */
   for (i=0; i < sizeof(count) / sizeof(count[0]); i++)</pre>
     for (j = 0; j < count[i]; j++)
        fprintf(stream,"*");
                 /* Print asterisk
                                               */
        fprintf(stream,"\n");
                 /* Move to the next line
                                               */
   fclose (stream);
/******** Output should be similar to: ********
****
*****
****
*****
*****
*****
*/
```

- "fscanf() Read Formatted Data" on page 123
- "fwprintf() Format Data as Wide Characters and Write to a Stream" on page 133
- "printf() Print Formatted Characters" on page 211
- "sprintf() Print Formatted Data to Buffer" on page 335
- "vfprintf() Print Argument Data to Stream" on page 404
- "vprintf() Print Argument Data" on page 411
- "vsprintf() Print Argument Data to Buffer" on page 415
- "<stdio.h>" on page 14

# fputc() — Write Character

#### **Format**

```
#include <stdio.h>
int fputc(int c, FILE *stream);
```

Language Level: ANSI

Threadsafe: Yes.

Description

The fputc() function converts c to an unsigned char and then writes c to the output stream at the current position and advances the file position appropriately. If the stream is opened with one of the append modes, the character is appended to the end of the stream.

The fputc() function is identical to putc(); it always is defined as a function call; it is never replaced by a macro.

### Return Value

The fputc() function returns the character that is written. A return value of EOF indicates an error.

The value of errno may be set to:

# Value Meaning

#### **ECONVERT**

A conversion error occurred.

### **ENOTWRITE**

The file is not open for write operations.

# **EPUTANDGET**

A write operation that was not permitted occurred after a read operation.

#### **ERECIO**

The file is open for record I/O.

### **ESTDERR**

stderr cannot be opened.

# **ESTDOUT**

stdout cannot be opened.

#### **EIOERROR**

A non-recoverable I/O error occurred.

# **EIORECERR**

A recoverable I/O error occurred.

The fputc() function is not supported for files that are opened with type=record.

## Example that uses fputc()

This example writes the contents of buffer to a file that is called *myfile*.

Note: Because the output occurs as a side effect within the second expression of the for statement, the statement body is null.

- "fgetc() Read a Character" on page 89
- "putc() putchar() Write a Character" on page 221
- "<stdio.h>" on page 14

# \_fputchar - Write Character

## Format

```
#include <stdio.h>
int _fputchar(int c);
```

### Language Level: Extension

Threadsafe: Yes.

# Description

\_fputchar writes the single character c to the stdout stream at the current position. It is equivalent to the following fputc call:

```
fputc(c, stdout);
```

For portability, use the ANSI/ISO fputc function instead of \_fputchar.

#### Return Value

\_fputchar returns the character written. A return value of EOF indicates that a write error has occurred. Use ferror and feof to tell whether this is an error condition or the end of the file.

For information about errno values for \_fputchar, see "fputc() — Write Character" on page 109.

# Example that uses \_fputchar()

This example writes the contents of buffer to stdout:

```
#include <stdio.h>
int main(void)
    char buffer[80];
    int i,ch = 1;
    for (i = 0; i < 80; i++)
       buffer[i] = 'c';
    for (i = 0; (i < 80) \&\& (ch != EOF); i++)
       ch = _fputchar(buffer[i]);
    printf("\overline{\setminus}n");
    return 0;
```

The output should be similar to:

#### **Related Information:**

- "getc() getchar() Read a Character" on page 142
- "fputc() Write Character" on page 109
- "putc() putchar() Write a Character" on page 221
- "<stdio.h>" on page 14

# fputs() — Write String

#### **Format**

```
#include <stdio.h>
int fputs(const char *string, FILE *stream);
```

Language Level: ANSI

Threadsafe: Yes.

# Description

The fputs() function copies string to the output stream at the current position. It does not copy the null character (\0) at the end of the string.

#### Return Value

The fputs() function returns EOF if an error occurs; otherwise, it returns a non-negative value.

The fputs() function is not supported for files that are opened with type=record.

For information about errno values for fputs(), see "fputc() — Write Character" on page 109.

# Example that uses fputs()

This example writes a string to a stream.

```
#include <stdio.h>
#define NUM ALPHA 26
int main(void)
 FILE * stream;
 int num;
  /* Do not forget that the '\0' char occupies one character */
  static char buffer[NUM ALPHA + 1] = "abcdefghijklmnopqrstuvwxyz";
  if ((stream = fopen("mylib/myfile", "w")) != NULL )
     /* Put buffer into file */
     if ( (num = fputs( buffer, stream )) != EOF )
       /* Note that fputs() does not copy the \0 character */
      printf( "Total number of characters written to file = %i\n", num );
       fclose( stream );
    else /* fputs failed */
      perror( "fputs failed" );
  }
 else
     perror( "Error opening myfile" );
```

- "fgets() Read a String" on page 92
- "fputws() Write Wide-Character String" on page 115
- "gets() Read a Line" on page 146
- "puts() Write a String" on page 224
- "<stdio.h>" on page 14

# fputwc() — Write Wide Character

#### **Format**

```
#include <wchar.h>
#include <stdio.h>
wint t fputwc(wint t wc, FILE *stream);
```

Language Level: ANSI

Threadsafe: Yes.

### Description

The fputwc() function writes the wide character *wc* to the output stream pointed to by *stream* at the current position. It also advances the file position indicator appropriately. If the file cannot support positioning requests, or if the stream was opened with append mode, the character is appended to the stream.

Using non-wide-character functions with the fputwc() function on the same stream will result in undefined behavior. After calling the fputwc() function, delete the buffer or reposition the stream pointer before calling a read function for the stream. After reading from the stream, delete the buffer or reposition the stream pointer before calling the fputwc() function, unless EOF has been reached.

| | | |

#### Notes:

- 1. The behavior of the fputwc() function is affected by the LC\_CTYPE category of the current locale. If you change the category between subsequent operations on the same stream, undefined results can occur.
- 2. This function is not available when either LOCALETYPE(\*CLD) or SYSIFCOPT(\*NOIFSIO) is specified on the compilation command.

### Return Value

The fputwc() function returns the wide character that is written. If a write error occurs, the error indicator for the stream is set, and the fputwc() function returns WEOF. If an encoding error occurs during conversion from wide character to a multibyte character, fputwc() sets errno to EILSEQ and returns WEOF.

For information about errno values for putwc(), see "fputc() — Write Character" on page 109.

## Example that uses fputwc()

This example opens a file and uses the fputwc() function to write wide characters to the file.

```
#include <stdio.h>
#include <stdlib.h>
#include <wchar.h>
#include <errno.h>
int main(void)
  FILE
        *stream;
  wchar_t *wcs = L"A character string.";
  if (NULL == (stream = fopen("fputwc.out", "w")))
     printf("Unable to open: \"fputwc.out\".\n");
     exit(1);
  }
  for (i = 0; wcs[i] != L' \setminus 0'; i++) {
     errno = 0;
     if (WEOF == fputwc(wcs[i], stream)) {
        printf("Unable to fputwc() the wide character.\n"
              "wcs[%d] = 0x%.4lx\n", i, wcs[i]);
        if (EILSEQ == errno)
          printf("An invalid wide character was encountered.\n");
        exit(1);
  fclose(stream):
  return 0;
  /**********************
     The output file fputwc.out should contain:
     A character string.
  *************************
```

### **Related Information**

• "fgetwc() — Read Wide Character from Stream" on page 94

1

- "fputc() Write Character" on page 109
- "fputwc() Write Wide Character" on page 113
- "putc() putchar() Write a Character" on page 221
- "putwchar() Write Wide Character to stdout" on page 227
- "putwc() Write Wide Character" on page 225
- "<stdio.h>" on page 14
- "<wchar.h>" on page 17

# fputws() — Write Wide-Character String

#### **Format**

```
#include <wchar.h>
#include <stdio.h>
int fputws(const wchar_t *wcs, FILE *stream);
```

Language Level: XPG4

Threadsafe: Yes.

# Description

The fputws() function writes the wide-character string *wcs* to a *stream*. It does not write the ending null wide characters.

Using non-wide-character functions with the fputws() function on the same stream will result in undefined behavior. After calling the fputws() function, flush the buffer or reposition the stream pointer before calling a read function for the stream. After a read operation, flush the buffer or reposition the stream pointer before calling the fputws() function, unless EOF has been reached.

#### Notes:

1

ı

| |

- The behavior of the fputws() function is affected by the LC\_CTYPE category of the current locale. If you change the category between subsequent operations on the same stream, undefined results can occur.
- 2. This function is not available when either LOCALETYPE(\*CLD) or SYSIFCOPT(\*NOIFSIO) is specified on the compilation command.

## Return Value

The fputws() function returns a non-negative value if successful. If a write error occurs, the error indicator for the stream is set, and the fputws() function returns -1. If an encoding error occurs in converting the wide characters to multibyte characters, the fputws() function sets error to EILSEQ and returns -1.

For information about errno values for fputws(), see "fputc() — Write Character" on page 109.

# Example that uses fputws()

This example opens a file and writes a wide-character string to the file using the fgetws() function.

```
#include <stdio.h>
#include <stdlib.h>
#include <wchar.h>
#include <errno.h>
int main(void)
  FILE
       *stream;
  wchar t *wcs = L"This test string should not return -1";
  if (NULL == (stream = fopen("fputws.out", "w"))) {
   printf("Unable to open: \"fputws.out\".\n");
     exit(1);
  }
  errno = 0;
  if (EOF == fputws(wcs, stream)) {
     printf("Unable to complete fputws() function.\n");
     if (EILSEQ == errno)
        printf("An invalid wide character was encountered.\n");
     exit(1);
  fclose(stream);
  return 0;
  /*********************
     The output file fputws.out should contain:
     This test string should not return -1
```

- "fgetws() Read Wide-Character String from Stream" on page 96
- "fputs() Write String" on page 112
- "fputwc() Write Wide Character" on page 113
- "puts() Write a String" on page 224
- "<stdio.h>" on page 14
- "<wchar.h>" on page 17

# fread() — Read Items

#### **Format**

```
size_t fread(void *buffer, size_t size, size_t count, FILE *stream);
```

Language Level: ANSI

Threadsafe: Yes.

### Description

The fread() function reads up to *count* items of *size* length from the input *stream* and stores them in the given buffer. The position in the file increases by the number of bytes read.

#### Return Value

The fread() function returns the number of full items successfully read, which can be less than *count* if an error occurs, or if the end-of-file is met before reaching

count. If size or count is 0, the fread() function returns zero, and the contents of the array and the state of the stream remain unchanged.

The value of errno may be set to:

### Value Meaning

### **EGETANDPUT**

A read operation that was not permitted occurred after a write operation.

#### **ENOREC**

Record is not found.

#### **ENOTREAD**

The file is not open for read operations.

### **ERECIO**

The file is open for record I/O.

#### **ESTDIN**

stdin cannot be opened.

### **ETRUNC**

Truncation occurred on the operation.

#### **EIOERROR**

A non-recoverable I/O error occurred.

### EIORECERR

A recoverable I/O error occurred.

Use the ferror() and feof() functions to distinguish between a read error and an end-of-file.

When using fread() for record input, set size to 1 and count to the maximum expected length of the record, to obtain the number of bytes. If you do not know the record length, you should set size to 1 and count to a large value. You can read only one record at a time when using record I/O.

# Example that uses fread()

This example attempts to read NUM\_ALPHA characters from the file myfile. If there are any errors with either fread() or fopen(), a message is printed.

```
#include <stdio.h>
#define NUM ALPHA 26
int main(void)
 FILE * stream;
                /* number of characters read from stream */
 int num;
  /* Do not forget that the '\0' char occupies one character too! */
 char buffer[NUM ALPHA + 1];
 if (( stream = fopen("mylib/myfile", "r"))!= NULL )
   memset(buffer, 0, sizeof(buffer));
   num = fread( buffer, sizeof( char ), NUM ALPHA, stream );
   if ( num ) { /* fread success */
     printf( "Number of characters has been read = %i\n", num );
     printf( "buffer = %s\n", buffer );
     fclose( stream );
   else { /* fread failed */
     if ( ferror(stream) )
                              /* possibility 1 */
       perror( "Error reading myfile" );
     else if (feof(stream)) /* possibility 2 */
       perror( "EOF found" );
 else
    perror( "Error opening myfile" );
```

- "feof() Test End-of-File Indicator" on page 86
- "ferror() Test for Read/Write Errors" on page 87
- "fopen() Open Files" on page 100
- "fwrite() Write Items" on page 136
- "<stdio.h>" on page 14

# free() — Release Storage Blocks

#### **Format**

#include <stdlib.h> void free(void \*ptr);

Language Level: ANSI

Threadsafe: Yes.

# Description

The free() function frees a block of storage. The ptr argument points to a block that is previously reserved with a call to the calloc(), malloc(), realloc(), C TS calloc(), C TS malloc(), C TS realloc(), or C TS malloc64() functions. The number of bytes freed is the number of bytes specified when you reserved (or reallocated, in the case of the realloc() function) the block of storage. If ptr is NULL, free() simply returns.

Note: Attempting to free a block of storage not allocated with calloc(), malloc(), or realloc() (or previously freed storage) can affect the subsequent reserving of storage and lead to undefined results. Storage that is allocated with the ILE bindable API CEEGTST can be freed with free().

To use **Teraspace** storage instead of heap storage without changing the C source code, specify the TERASPACE(\*YES \*TSIFC) parameter on the CRTCMOD compiler command. This maps the free() library function to \_C\_TS\_free(), its Teraspace storage counterpart.

**Note:** Whenever an invalid pointer is passed to the free() function, a C2M1212 message is signalled. Usually an MCH message associated with the C2M1212 message appears immediately prior to the C2M1212 message in the job log. The MCH message usually has additional information that can be used to debug the problem.

If a C2M1212 message is signalled and the data area QGPL/QC2M1212 exists, the program stack at the point that the C2M1212 message is signalled is spooled to a spool file. You can create the QGPL/QC2M1212 data area using the CRTDTAARA (Create Data Area) command. You can specify any type and length for the data area.

Following are some of the problems that can cause a C2M1212 message to be signalled:

- A pointer that was never set to point to storage reserved by the malloc() function is passed to the free() function.
- A pointer was set to point to storage reserved by the malloc() function, was subsequently modified, and then is passed to the free() function.
- A pointer was set to point to storage reserved by the malloc() function, was passed to the free() function, and then is passed to the free() function..

When a C2M1212 message is generated, the hexadecimal value of the pointer passed to the free() function is included as part of the message description. This hexadecimal value can provide clues as to the origin of the problem. The malloc() function returns only pointers that end in hexadecimal 0. Any pointer that does not end in hexadecimal 0 was either never set to point to storage reserved by the malloc() function or was modified since it was set to point to storage reserved by the malloc() function. If the pointer ends in hexadecimal 0, then the cause of the C2M1212 message is uncertain, and the program code that calls free() should be examined.

#### Return Value

| |

ı

ı

There is no return value.

#### Example that uses free()

This example uses the calloc() function to allocate storage for x array elements, and then calls the free() function to free them.

```
#include <stdio.h>
#include <stdlib.h>
int main(void)
{
```

```
long * array;
               /* start of the array
long * index;
               /* index variable
               /* index variable
int i;
int num;
               /* number of entries of the array */
printf( "Enter the size of the array\n" );
scanf( "%i", &num );
/* allocate num entries */
if ( (index = array = calloc( num, sizeof( long ))) != NULL )
 for ( i = 0; i < num; ++i )
                                      /* put values in array
    *index++ = i;
                                      /* using pointer notation */
  free( array );
                                      /* deallocates array
else
{ /* Out of storage */
 perror( "Error: out of storage" );
 abort();
```

- "calloc() Reserve and Initialize Storage" on page 57
- "malloc() Reserve Storage Block" on page 180
- "realloc() Change Reserved Storage Block Size" on page 247
- "<stdlib.h>" on page 15

# freopen() — Redirect Open Files

# **Format**

```
#include <stdio.h>
FILE *freopen(const char *filename, const char *mode, FILE *stream);
```

Language Level: ANSI

Threadsafe: Yes.

### Description

The freopen() function closes the file that is currently associated with *stream* and reassigns *stream* to the file that is specified by *filename*. The freopen() function opens the new file associated with *stream* with the given *mode*, which is a character string specifying the type of access requested for the file. You can also use the freopen() function to redirect the standard stream files stdin, stdout, and stderr to files that you specify.

For database files, if *filename* is an empty string, the freopen() function closes and reopens the stream to the new open mode, rather than reassigning it to a new file or device. You can use the freopen() function with no file name specified to change the mode of a standard stream from text to binary without redirecting the stream, for example:

```
fp = freopen("", "rb", stdin);
```

You can use the same method to change the mode from binary back to text.

You cannot use the freopen() function with *filename* as an empty string in modules created with SYSIFCOPT(\*IFSIO).

You can use the same method to change the mode from binary back to text.

#### Return Value

The freopen() function returns a pointer to the newly opened stream. If an error occurs, the freopen() function closes the original file and returns a NULL pointer value.

The value of errno may be set to:

# Value Meaning

### **EBADF**

The file pointer or descriptor is not valid.

## **EBADMODE**

The file mode that is specified is not valid.

# **EBADNAME**

The file name that is specified is not valid.

### **ENOENT**

No file or library.

### **ENOTOPEN**

The file is not open.

### **EIOERROR**

A non-recoverable I/O error occurred.

# **EIORECERR**

A recoverable I/O error occurred.

# Example that uses freopen()

This example closes the *stream1* data stream and reassigns its stream pointer. *stream1* and *stream2* will have the same value, but they will not necessarily have the same value as *stream*.

```
#include <stdio.h>
#define MAX LEN 100
int main(void)
  FILE *stream, *stream1, *stream2;
  char line[MAX LEN], *result;
  int i;
   stream = fopen("mylib/myfile","r");
   if ((result = fgets(line, MAX LEN, stream)) != NULL)
       printf("The string is %s√n", result);
   /* Change all spaces in the line to '*'. */
   for (i=0; i<=sizeof(line); i++)</pre>
     if (line[i] == ' ')
         line[i] = '*';
   stream1 = stream;
   stream2 = freopen("", "w+", stream1);
   fputs( line, stream2 );
   fclose( stream2);
```

- "fclose() Close Stream" on page 82
- "fopen() Open Files" on page 100
- "<stdio.h>" on page 14

# frexp() — Separate Floating-Point Value

## **Format**

```
#include <math.h>
double frexp(double x, int *expptr);
```

Language Level: ANSI

Threadsafe: Yes.

# Description

The frexp() function breaks down the floating-point value x into a term m for the mantissa and another term n for the exponent. It is done such that  $x=m*2^n$ , and the absolute value of m is greater than or equal to 0.5 and less than 1.0 or equal to 0. The frexp() function stores the integer exponent n at the location to which expptr points.

#### Return Value

The frexp() function returns the mantissa term m. If x is 0, frexp() returns 0 for both the mantissa and exponent. The mantissa has the same sign as the argument x. The result of the frexp() function cannot have a range error.

### Example that uses frexp()

This example separates the floating-point value of x, 16.4, into its mantissa 0.5125, and its exponent 5. It stores the mantissa in y and the exponent in n.

- "ldexp() Multiply by a Power of Two" on page 166
- "modf() Separate Floating-Point Value" on page 205
- "<math.h>" on page 7

# fscanf() — Read Formatted Data

## **Format**

```
#include <stdio.h>
int fscanf (FILE *stream, const char *format-string, argument-list);
```

Language Level: ANSI

Threadsafe: Yes.

# Description

The fscanf() function reads data from the current position of the specified *stream* into the locations that are given by the entries in *argument-list*, if any. Each entry in *argument-list* must be a pointer to a variable with a type that corresponds to a type specifier in *format-string*.

The *format-string* controls the interpretation of the input fields and has the same form and function as the *format-string* argument for the scanf() function.

#### Return Value

The fscanf() function returns the number of fields that it successfully converted and assigned. The return value does not include fields that the fscanf() function read but did not assign.

The return value is EOF if an input failure occurs before any conversion, or the number of input items assigned if successful.

#### Example that uses fscanf()

This example opens the file *myfile* for reading and then scans this file for a string, a long integer value, a character, and a floating-point value.

```
#include <stdio.h>
#define MAX LEN 80
int main(void)
  FILE *stream;
  long 1;
  float fp;
  char s[MAX_LEN + 1];
  char c;
  stream = fopen("mylib/myfile", "r");
  /* Put in various data. */
  fscanf(stream, "%s", &s [0]);
  fscanf(stream, "%1d", &1);
fscanf(stream, "%c", &c);
fscanf(stream, "%f", &fp);
  printf("string = %s\n", s);
  printf("long double = %ld\n", 1);
  printf("char = %c\n", c);
  printf("float = %f\n", fp);
****** abcdefqhijklmnopgrstuvwxyz 343.2 *******
****** expected output is: **********
string = abcdefghijklmnopqrstuvwxyz
long double = 343
char = .
float = 2.000000
```

- "fprintf() Write Formatted Data to a Stream" on page 108
- "fwscanf() Read Data from Stream Using Wide Character" on page 137
- "scanf() Read Data" on page 313
- "sscanf() Read Data" on page 339
- "swscanf() Read Wide Character Data" on page 387
- "wscanf() Read Data Using Wide-Character Format String" on page 482
- "<stdio.h>" on page 14

# fseek() — fseeko() — Reposition File Position

#### **Format**

```
#include <stdio.h>
int fseek(FILE *stream, long int offset, int origin);
int fseeko(FILE *stream, off t offset, int origin);
```

Language Level: ANSI

Threadsafe: Yes.

Description

The fseek() and fseeko() functions change the current file position that is associated with *stream* to a new location within the file. The next operation on stream takes place at the new location. On a stream open for update, the next operation can be either a reading or a writing operation.

The fseeko() function is identical to fseek() except that the offset argument is of type off t.

The *origin* must be one of the following constants that are defined in <stdio.h>:

## Origin Definition

SEEK SET

Beginning of file

SEEK\_CUR

Current position of file pointer

**SEEK END** 

End of file

For a binary stream, you can also change the position beyond the end of the file. An attempt to position before the beginning of the file causes an error. If successful, the fseek() or fseeko() function clears the end-of-file indicator, even when *origin* is SEEK\_END, and undoes the effect of any preceding the ungetc() function on the same stream.

Note: For streams opened in text mode, the fseek() and fseeko() functions have limited use because some system translations (such as those between carriage-return-line-feed and new line) can produce unexpected results. The only fseek() and fseeko() operations that can be relied upon to work on streams opened in text mode are seeking with an offset of zero relative to any of the origin values, or seeking from the beginning of the file with an offset value returned from a call to the ftell()or ftello() functions. Calls to the ftell() and ftello() functions are subject to their restrictions.

### Return Value

The fseek() or fseeko function returns 0 if it successfully moves the pointer. A nonzero return value indicates an error. On devices that cannot seek, such as terminals and printers, the return value is nonzero.

The value of errno may be set to:

Value Meaning

**EBADF** 

The file pointer or descriptor is invalid.

**EBADSEEK** 

Bad offset for a seek operation.

**ENODEV** 

Operation was attempted on a wrong device.

**ENOTOPEN** 

The file is not open.

**ERECIO** 

The file is open for record I/O.

#### **ESTDERR**

stderr cannot be opened.

### **ESTDIN**

stdin cannot be opened.

#### **ESTDOUT**

stdout cannot be opened.

### **EIOERROR**

A non-recoverable I/O error occurred.

#### **EIORECERR**

A recoverable I/O error occurred.

The fseek() and fseeko() functions are not supported for files that are opened with type=record.

# Example that uses fseek()

This example opens a file myfile for reading. After performing input operations, fseek() moves the file pointer to the beginning of the file.

```
#include <stdio.h>
#define MAX LEN 10
int main(void)
  FILE *stream;
  char buffer[MAX_LEN + 1];
  int result;
  int i;
  char ch;
  stream = fopen("mylib/myfile", "r");
   for (i = 0; (i < (sizeof(buffer)-1) &&
       ((ch = fgetc(stream)) != EOF) && (ch != '\n')); i++)
          buffer[i] = ch;
   result = fseek(stream, OL, SEEK SET); /* moves the pointer to the */
                                          /* beginning of the file
   if (result == 0)
     printf("Pointer successfully moved to the beginning of the file.\n");
     printf("Failed moving pointer to the beginning of the file.\n");
```

## **Related Information**

- "ftell() ftello() Get Current Position" on page 128
- "fgetpos() Get File Position" on page 91
- "fsetpos() Set File Position"
- "rewind() Adjust Current File Position" on page 259
- "ungetc() Push Character onto Input Stream" on page 399
- "fseek() fseeko() Reposition File Position" on page 124
- "<stdio.h>" on page 14

# fsetpos() — Set File Position

#### **Format**

```
#include <stdio.h>
int fsetpos(FILE *stream, const fpos t *pos);
```

# Language Level: ANSI

Threadsafe: Yes.

### Description

The fsetpos() function moves any file position that is associated with *stream* to a new location within the file according to the value pointed to by *pos*. The value of *pos* was obtained by a previous call to the fgetpos() library function.

If successful, fsetpos() clears the end-of-file indicator, and undoes the effect of any previous ungetc() function on the same stream.

After the fsetpos() call, the next operation on a stream in update mode may be input or output.

#### Return Value

If fsetpos() successfully changes the current position of the file, it returns 0. A nonzero return value indicates an error.

The value of errno may be set to:

## Value Meaning

#### **EBADF**

The file pointer or descriptor is invalid.

#### **EBADPOS**

The position that is specified is not valid.

#### **EINVAL**

The value specified for the argument is not correct. You may receive this errno when you compile your program with \*IFSIO, and you are working with a file in the QSYS file system. For example,

"/qsys.lib/qtemp.lib/myfile.file/mymem.mbr"

### **ENODEV**

Operation was attempted on a wrong device.

# **ENOPOS**

No record at the specified position.

#### **ERECIO**

The file is open for record I/O.

#### **ESTDERR**

stderr cannot be opened.

#### **ESTDIN**

stdin cannot be opened.

#### **ESTDOUT**

stdout cannot be opened.

#### **EIOERROR**

A non-recoverable I/O error occurred.

#### **EIORECERR**

A recoverable I/O error occurred.

The fsetpos() function cannot be used for files that are opened with type=record. Also, the fsetpos() function can only support setting the position to the beginning of the file if:

- your program is compiled with \*IFSIO, and
- you are working on a file in the QSYS file system.

## Example that uses fsetpos()

This example opens a file mylib/myfile for reading. After performing input operations, fsetpos() moves the file pointer to the beginning of the file and rereads the first byte.

```
#include <stdio.h>
FILE *stream:
int main(void)
  int retcode;
  fpos_t pos;
  char ptr[20]; /* existing file 'mylib/myfile' has 20 byte records */
  /* Open file, get position of file pointer, and read first record */
  stream = fopen("mylib/myfile", "rb");
   fgetpos(stream, Point-of-Sale);
  if (!fread(ptr,sizeof(ptr),1,stream))
       perror("fread error");
  else printf("1st record: %s\n", ptr);
  /* Perform another read operation on the second record
   /* - the value of 'pos' changes
   if (!fread(ptr,sizeof(ptr),1,stream))
  perror("fread error");
else printf("2nd record: %s\n", ptr);
   /* Re-set pointer to start of file and re-read first record */
   fsetpos(stream, Point-of-Sale);
  if (!fread(ptr,sizeof(ptr),1,stream))
      perror("fread error");
  else printf("1st record again: %s\n", ptr);
  fclose(stream);
```

#### **Related Information**

- "fgetpos() Get File Position" on page 91
- "fseek() fseeko() Reposition File Position" on page 124
- "ftell() ftello() Get Current Position"
- "rewind() Adjust Current File Position" on page 259
- "<stdio.h>" on page 14

# ftell() — ftello() — Get Current Position

#### **Format**

```
#include <stdio.h>
long int ftell(FILE *stream);
off_t ftello(FILE *stream);
```

Language Level: ANSI

Threadsafe: Yes.

# Description

The ftell() and ftello() functions find the current position of the file associated with stream. For a fixed-length binary file, the value that is returned is an offset relative to the beginning of the stream.

For file in the QSYS library system, the ftell() and ftello() functions return a relative value for fixed-format binary files and an encoded value for other file types. This encoded value must be used in calls to the fseek() and fseeko() functions to positions other than the beginning of the file.

Note: The ftello() function is available only when SYSIFCOPT(\*IFSIO) is specified on the compilation command.

#### Return Value

The ftell() and ftello() functions return the current file position. On error, ftell() and ftello() return -1, cast to long and off t respectively, and set errno to a nonzero value.

The value of errno may be set to:

## Value Meaning

#### **ENODEV**

Operation was attempted on a wrong device.

## **ENOTOPEN**

The file is not open.

### **ENUMMBRS**

The file is open for multi-member processing.

# **ENUMRECS**

Too many records.

# **ERECIO**

The file is open for record I/O.

#### **ESTDERR**

stderr cannot be opened.

# **ESTDIN**

stdin cannot be opened.

#### **ESTDOUT**

stdout cannot be opened.

#### **EIOERROR**

A non-recoverable I/O error occurred.

## **EIORECERR**

A recoverable I/O error occurred.

The ftell() and ftello() functions are not supported for files that are opened with type=record.

# Example that uses ftell()

This example opens the file **mylib/myfile** for reading. It reads enough characters to fill half of the buffer and prints out the position in the stream and the buffer.

```
#include <stdio.h>
#define NUM ALPHA 26
#define NUM_CHAR
int main(void)
 FILE * stream;
 int i;
 char ch;
 char buffer[NUM ALPHA];
 long position;
 if (( stream = fopen("mylib/myfile", "r")) != NULL )
    /* read into buffer */
    for ( i = 0; ( i < NUM_ALPHA/2 ) && ((buffer[i] = fgetc(stream)) != EOF ); ++i )
       if (i==NUM_CHAR-1) /* We want to be able to position the
                                    /* file pointer to the character in */
                                     /* position NUM_CHAR
          position = ftell(stream);
   buffer[i] = '\0';
 } printf("Current file position is %d\n", position);
   printf("Buffer contains: %s\n", buffer);
```

## **Related Information**

- "fseek() fseeko() Reposition File Position" on page 124
- "fgetpos() Get File Position" on page 91
- "fopen() Open Files" on page 100
- "fsetpos() Set File Position" on page 126
- "ftell() ftello() Get Current Position" on page 128
- "<stdio.h>" on page 14

# fwide() — Determine Stream Orientation

#### **Format**

```
#include <stdio.h>
#include <wchar.h>
int fwide(FILE *stream, int mode);
```

Language Level: ANSI

Threadsafe: Yes.

# Description

The fwide() function determines the orientation of the stream pointed to by *stream*. If *mode* is greater than 0, the fwide() function first attempts to make the stream wide oriented. If *mode* is less than 0, the fwide() function first attempts to make the stream byte oriented. Otherwise, *mode* is 0, and the fwide() function does not alter the orientation of the stream.

### **Notes:**

I

- 1. If the orientation of the stream has already been determined, the fwide() function does not change it.
- 2. This function is not available when either LOCALETYPE(\*CLD) or SYSIFCOPT(\*NOIFSIO) is specified on the compilation command

### Return Value

If, after the call, the stream has wide orientation, the fwide() function returns a value greater than 0. If the stream has byte orientation, it returns a value less than 0. If the stream has no orientation, it returns 0.

Example that uses fwide()

```
#include <stdio.h>
#include <math.h>
#include <wchar.h>
void check orientation(FILE *stream)
  int rc;
                            /* check the orientation */
  rc = fwide(stream,0);
  if (rc<0)
     printf("Stream has byte orientation.\n");
  } else if (rc>0) {
   printf("Stream has wide orientation.\n");
   } else {
     printf("Stream has no orientation.\n");
  return;
int main(void)
  FILE *stream;
  /* Demonstrate that fwide can be used to set the orientation,
     but cannot change it once it has been set. */
  stream = fopen("test.dat", "w");
  printf("After opening the file: ");
  check_orientation(stream);
  fwide(stream, -1);
                           /* Make the stream byte oriented */
  printf("After fwide(stream, -1): ");
  check orientation(stream);
                           /* Try to make the stream wide oriented */
  fwide(stream, 1);
  printf("After fwide(stream, 1): ");
  check orientation(stream);
  fclose(stream);
  printf("Close the stream\n");
  /* Check that a wide character output operation sets the orientation
     as expected. */
  stream = fopen("test.dat", "w");
  printf("After opening the file: ");
  check orientation(stream);
  fwprintf(stream, L"pi = %.5f\n", 4* atan(1.0));
  printf("After fwprintf(): ");
  check orientation(stream);
  fclose(stream);
  return 0;
  The output should be similar to :
     After opening the file: Stream has no orientation.
     After fwide(stream, -1): Stream has byte orientation. After fwide(stream, 1): Stream has byte orientation.
     Close the stream
     After opening the file: Stream has no orientation.
     After fwprintf(): Stream has wide orientation.
   }
```

- "fgetwc() Read Wide Character from Stream" on page 94
- "fgetws() Read Wide-Character String from Stream" on page 96
- "fputwc() Write Wide Character" on page 113
- "fputws() Write Wide-Character String" on page 115
- "<stdio.h>" on page 14
- "<wchar.h>" on page 17

# fwprintf() — Format Data as Wide Characters and Write to a Stream

#### **Format**

```
#include <stdio.h>
#include <wchar.h>
int fwprintf(FILE *stream, const wchar t *format, argument-list);
```

Language Level: ANSI

Threadsafe: Yes.

#### Description

The fwprintf() function writes output to the stream pointed to by stream, under control of the wide string pointed to by format. The format string specifies how subsequent arguments are converted for output.

The fwprintf() function converts each entry in argument-list according to the corresponding wide-character format specifier in format.

If insufficient arguments exist for the format, the behavior is undefined. If the format is exhausted while arguments remain, the fwprintf() function evaluates the excess arguments, but otherwise ignores them. The fwprintf() function returns when it encounters the end of the format string.

The format comprises zero or more directives: ordinary wide characters (not %) and conversion specifications. Conversion specifications are processed as if they were replaced in the format string by wide-character strings. The wide-character strings are the result of fetching zero or more subsequent arguments and then converting them, if applicable, according to the corresponding conversion specifier. The fwprintf() function then writes the expanded wide-character format string to the output stream.

The format for the fwprintf() function has the same form and function as the format string for printf(), with the following exceptions:

- %c (without an l prefix) converts an integer argument to wchar\_t, as if by calling the btowc() function.
- %s (without an 1 prefix) converts an array of multibyte characters to an array of wchar\_t, as if by calling the mbrtowc() function. The array is written up to, but not including, the terminating null character, unless the precision specifies a shorter output.
- %ls and %S write an array of wchar\_t. The array is written up to, but not including, the ending null character, unless the precision specifies a shorter output.

If a conversion specification is invalid, the behavior is undefined.

If any argument is, or points to, an union or an aggregate (except for an array of char type using %s conversion, an array of wchar\_t type using %ls conversion, or a pointer using %p conversion), the behavior is undefined.

In no case does a nonexistent, or small field width, cause truncation of a field; if the conversion result is wider than the field width, the field is expanded to contain the conversion result.

### Return Value

The fwprintf() function returns the number of wide characters transmitted. If an output error occurred, it returns a negative value.

# Example that uses fwprintf()

**Note:** When writing wide characters, the file should be opened in binary mode, or the file must be opened with the **o\_ccsid** or **codepage** parameters. This ensures that no conversions occur on your wide characters. Since there are no valid double-byte job CCSIDS on the iSeries, any conversion would be invalid.

```
#include <stdio.h>
#include <wchar.h>
#include <locale.h>
int count [10] = \{1, 5, 8, 3, 0, 3, 5, 6, 8, 10\};
int main(void)
   int i,j;
   FILE *stream;
                                         /* Open the stream for writing */
   if (NULL == (stream = fopen("/QSYS.LIB/LIB.LIB/WCHAR.FILE/WCHAR.MBR","wb")))
      perror("fopen error");
   for (i=0; i < sizeof(count) / sizeof(count[0]); i++)</pre>
      for (j = 0; j < count[i]; j++)
         fwprintf(stream, L"*");  /* Print asterisk
fwprintf(stream, L"\n");  /* Move to the next line
                                                                          */
   fclose (stream);
/* The member WCHAR of file WCHAR will contain:
   *
   ****
   *****
   ***
   ***
   ****
   ******
   *******
```

Unicode example that uses fwprintf()

```
#include <stdio.h>
#include <stdlib.h>
#include <locale.h>
/* This program is compile LOCALETYPE(*LOCALEUCS2) and
/* SYSIFCOPT(*IFSIO)
int main(void)
   FILE *stream;
   wchar_t wc = 0x0058;
                         /* UNICODE X */
   char c1 = 'c';
   char *s1 = "123";
   wchar_t ws[4];
   setlocale(LC ALL,
     "/QSYS.LIB/EN_US.LOCALE"); /* a CCSID 37 locale */
   ws[0] = 0x0041;
                        /* UNICODE A */
   ws[1] = (wchar_t)0x0042; /* UNICODE B */
                                  /* UNICODE C */
   ws[2] = (wchar_t)0x0043;
   ws[3] = (wchar t)0x0000;
   stream = fopen("myfile.dat", "wb+");
   /* lc and ls take wide char as input and just copies then */
   /* to the file. So the file would look like this
   /* after the below fwprintf statement:
                                                            */
   /* 0058002000200020004100420043
                                                            */
   /* 0020 is UNICODE blank
                                                            */
   fwprintf(stream, L"%lc %ls",wc,ws);
   /* c and s take multibyte as input and produce UNICODE
   /* In this case c1 and s1 are CCSID 37 characters based
                                                            */
   /st on the setlocale above. So the characters are
                                                            */
   /\ast converted from CCSID 37 to UNICODE and will look
                                                            */
   /* like this in hex after the following fwprintf
                                                            */
                  0063002000200020003100320033
   /* 0063 is a UNICODE c 0031 is a UNICODE 1 and so on
   fwprintf(stream, L"%c %s",c1,s1);
   /* Now lets try width and precision. 61s means write */
   /* 6 wide characters so we will pad with 3 UNICODE
                                                          */
   /* blanks and %.2s means write no more then 2 wide
                                                          */
   /* characters. So we get an output that looks like
   /* this: 00200020002000410042004300310032
   fwprintf(stream, L"%61s%.2s",ws,s1);
```

- "fprintf() Write Formatted Data to a Stream" on page 108
- "printf() Print Formatted Characters" on page 211
- "vfprintf() Print Argument Data to Stream" on page 404
- "vprintf() Print Argument Data" on page 411
- "btowc() Convert Single Byte to Wide Character" on page 55
- "mbrtowc() Convert a Multibyte Character to a Wide Character (Restartable)" on page 186
- "vfwprintf() Format Argument Data as Wide Characters and Write to a Stream" on page 407
- "vswprintf() Format and Write Wide Characters to Buffer" on page 418
- "wprintf() Format Data as Wide Characters and Print" on page 481
- "<stdarg.h>" on page 13
- "<wchar.h>" on page 17

# fwrite() — Write Items

#### **Format**

Language Level: ANSI

Threadsafe: Yes.

#### Description

The fwrite() function writes up to *count* items, each of *size* bytes in length, from *buffer* to the output *stream*.

### Return Value

The fwrite() function returns the number of full items successfully written, which can be fewer than *count* if an error occurs.

When using fwrite() for record output, set *size* to 1 and *count* to the length of the record to obtain the number of bytes written. You can only write one record at a time when using record I/O.

The value of errno may be set to:

# Value Meaning

#### **ECONVERT**

A conversion error occurred.

#### **ENOTWRITE**

The file is not open for write operations.

**EPAD** Padding occurred on a write operation.

### **EPUTANDGET**

An illegal write operation occurred after a read operation.

#### **ESTDERR**

stderr cannot be opened.

# **ESTDIN**

stdin cannot be opened.

# **ESTDOUT**

stdout cannot be opened.

#### **ETRUNC**

Truncation occurred on I/O operation.

#### **EIOERROR**

A non-recoverable I/O error occurred.

### **EIORECERR**

A recoverable I/O error occurred.

### Example that uses fwrite()

This example writes NUM long integers to a stream in binary format.

```
#include <stdio.h>
#define NUM 100

int main(void)
{
   FILE *stream;
   long list[NUM];
   int numwritten;
   int i;

   stream = fopen("MYLIB/MYFILE", "w+b");

   /* assign values to list[] */
   for (i=0; i<=NUM; i++)
        list[i]=i;

   numwritten = fwrite(list, sizeof(long), NUM, stream);
   printf("Number of items successfully written = %d\n", numwritten);
}</pre>
```

- "fopen() Open Files" on page 100
- "fread() Read Items" on page 116
- "<stdio.h>" on page 14

# fwscanf() — Read Data from Stream Using Wide Character

#### **Format**

```
#include <stdio.h>
#include <wchar.h>
int fwscanf(FILE *stream, const wchar_t *format, argument-list);
```

Language Level: ANSI

Threadsafe: Yes.

#### Description

The fwscanf() function reads input from the stream pointed to by *stream*, under control of the wide string pointed to by *format*. The format string specifies the admissible input sequences and how they are to be converted for assignment. To receive the converted input, the fwscanf() function uses subsequent arguments as pointers to the objects.

Each argument in *argument-list* must point to a variable with a type that corresponds to a type specifier in format.

If insufficient arguments exist for the format, the behavior is undefined. If the format is exhausted while arguments remain, the fwscanf() function evaluates the excess arguments, but otherwise ignores them.

The format consists of zero or more directives: one or more white-space wide characters; an ordinary wide character (neither % nor a white-space wide character); or a conversion specification. Each conversion specification is introduced by a %.

The format has the same form and function as the format string for the scanf() function, with the following exceptions:

- %c (with no l prefix) converts one or more wchar\_t characters (depending on precision) to multibyte characters, as if by calling wcrtomb().
- %lc and %C convert one or more wchar\_t characters (depending on precision) to an array of wchar\_t.
- %s (with no l prefix) converts a sequence of non-white-space wchar\_t characters to multibyte characters, as if by calling the wortomb() function. The array includes the ending null character.
- %ls and %S copy an array of wchar\_t, including the ending null wide character, to an array of wchar\_t.

If the data is from stdin, and stdin has not been overridden, the data is assumed to be in the CCSID of the job. The data is converted as required by the format specifications. If the file that is being read is not opened with file mode rb, then invalid conversion can occur as there are no valid wide job CCSIDs.

If a conversion specification is invalid, the behavior is undefined. If the fwscanf() function encounters end-of-file during input, conversion is ended. If end-of-file occurs before the fwscanf() function reads any characters matching the current directive (other than leading white space, where permitted), execution of the current directive ends with an input failure. Otherwise, unless execution of the current directive terminates with a matching failure, execution of the following directive (other than %n, if any) ends with an input failure.

The fwscanf() function leaves trailing white space (including new-line wide characters) unread, unless matched by a directive. You cannot determine the success of literal matches and suppressed assignments other than through the %n directive.

Note: This function is not available when either LOCALETYPE(\*CLD) or SYSIFCOPT(\*NOIFSIO) is specified on the compilation command.

#### Return Value

The fwscanf() function returns the number of input items assigned, which can be fewer than provided for, in the event of an early matching failure.

If an input failure occurs before any conversion, the fwscanf() function returns EOF.

### Example that uses fwscanf()

This example opens the file myfile.dat for input, and then scans this file for a string, a long integer value, a character, and a floating point value.

```
#include <stdio.h>
#include <wchar.h>
#define MAX_LEN
                     80
int main(void)
  FILE *stream;
  long 1;
  float fp;
  char s[MAX LEN+1];
  char c;
  stream = fopen("myfile.dat", "r");
   /* Read data from file. */
  fwscanf(stream, L"%s", &s[0]);
  fwscanf(stream, L"%ld", &1);
  fwscanf(stream, L"%c", &c);
fwscanf(stream, L"%f", &fp);
  printf("string = %s\n", s);
  printf("long integer = %ld\n", 1);
  printf("char = %c\n", c);
  printf("float = %f\n", fp);
  return 0;
  /**************
     If myfile.dat contains:
     abcdefghijklmnopqrstuvwxyz 343.2.
     The output should be:
     string = abcdefghijklmnopqrstuvwxyz
     long integer = 343
     char = .
     float = 2.000000
  }
```

# Unicode example that uses fwscanf()

This example reads a Unicode string from **unicode.dat** and prints it to the screen. The example is compiled with LOCALETYPE(\*LOCALEUCS2) SYSIFCOPT(\*IFSIO):

```
void main(void)
FILE *stream;
wchar t buffer[20];
stream=fopen("unicode.dat","rb");
fwscanf(stream,L"%1s", buffer);
wprintf(L"The string read was :%ls\n",buffer);
fclose(stream);
/* If the input in unicode.dat is :
 and ABC is in unicode which in hex would be 0x0041, 0x0042, 0x0043
 then the output will be similiar to:
 The string read was :ABC
```

- "fscanf() Read Formatted Data" on page 123
- "fwprintf() Format Data as Wide Characters and Write to a Stream" on page
- "scanf() Read Data" on page 313
- "swprintf() Format and Write Wide Characters to Buffer" on page 385
- "swscanf() Read Wide Character Data" on page 387
- "wscanf() Read Data Using Wide-Character Format String" on page 482
- "<stdio.h>" on page 14
- "<wchar.h>" on page 17

# gamma() — Gamma Function

#### **Format**

#include <math.h> double gamma(double x);

Language Level: ILE C Extension

Threadsafe: Yes.

### Description

The gamma () function computes the natural logarithm of the absolute value of G(x) $(\ln(|G(x)|))$ , where

$$G(x) = \int_{0}^{\infty} e^{-t} \times t^{x-1} dt$$

The argument x must be a positive real value.

#### Return Value

The gamma() function returns the value of ln(|G(x)|). If x is a negative value, errno is set to EDOM. If the result causes an overflow, gamma() returns HUGE\_VAL and sets errno to ERANGE.

# Example that uses gamma()

This example uses gamma() to calculate ln(|G(x)|), where x = 42.

#### **Related Information**

- "Bessel Functions" on page 52
- "erf() erfc() Calculate Error Functions" on page 79
- "<math.h>" on page 7

# gcvt - Convert Floating-Point to String

#### Format

```
#include <stdlib.h>
char *_gcvt(double value, int ndec, char *buffer);
```

**Note:** The gcvt function is supported only for C++, not for C.

Language Level: Extension

Threadsafe: Yes.

# Description

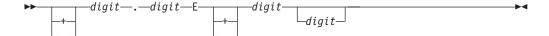
\_gcvt() converts a floating-point value to a character string pointed to by *buffer*. The *buffer* should be large enough to hold the converted value and a null character (\0) that \_gcvt() automatically adds to the end of the string. There is no provision for overflow.

\_gcvt() attempts to produce *ndec* significant digits in FORTRAN F format. Failing that, it produces *ndec* significant digits in FORTRAN E format. Trailing zeros might be suppressed in the conversion if they are insignificant.

A FORTRAN F number has the following format:



A FORTRAN E number has the following format:



\_gcvt also converts NaN and infinity values to the strings NAN and INFINITY, respectively.

### Return Value

\_gcvt() returns a pointer to the string of digits. If it cannot allocate memory to perform the conversion, gcvt() returns an empty string and sets errno to ENOMEM.

### Example that uses \_gcvt()

This example converts the value -3.1415e3 to a character string and places it in the character array buffer1.

```
#include <stdio.h>
#include <stdlib.h>
int main(void)
    char buffer1[10];
    _gcvt(-3.1415e3, 7, buffer1);
   printf("The first result is %s \n", buffer1);
    return 0;
```

The output should be:

The first result is -3141.5

### **Related Information:**

- Infinity and NaN Support
- "<stdlib.h>" on page 15

# getc() - getchar() - Read a Character

#### **Format**

```
#include <stdio.h>
int getc(FILE *stream);
int getchar(void);
```

### Language Level: ANSI

Threadsafe: No. #undef getc or #undef getchar allows the getc or getchar function to be called instead of the macro version of these functions. The functions are threadsafe.

# Description

The getc() function reads a single character from the current stream position and advances the stream position to the next character. The getchar() function is identical to getc(stdin).

The difference between the getc() and fgetc() functions is that getc() can be implemented so that its arguments can be evaluated multiple times. Therefore, the stream argument to getc() should not be an expression with side effects.

### Return Value

The getc() and getchar() functions return the character read. A return value of EOF indicates an error or end-of-file condition. Use ferror() or feof() to determine whether an error or an end-of-file condition occurred.

The value of errno may be set to:

# Value Meaning

### **EBADF**

Ι

The file pointer or descriptor is not valid.

#### **ECONVERT**

A conversion error occurred.

# **EGETANDPUT**

An illegal read operation occurred after a write operation.

### **EIOERROR**

A non-recoverable I/O error occurred.

### **EIORECERR**

A recoverable I/O error occurred.

The getc() and getchar() functions are not supported in record mode.

### Example that uses getc()

This example gets a line of input from the stdin stream. You can also use getc(stdin) instead of getchar() in the for statement to get a line of input from stdin.

```
#include <stdio.h>
#define LINE 80
int main(void)
 char buffer[LINE+1];
 int i;
 int ch;
 printf( "Please enter string\n" );
  /* Keep reading until either:
    1. the length of LINE is exceeded or
     2. the input character is EOF or
    3. the input character is a new-line character
 for ( i = 0; ( i < LINE ) && (( ch = getchar()) != EOF) && ( ch !='\n' ); ++i )
    buffer[i] = ch;
 buffer[i] = '\0'; /* a string should always end with '\0'! */
 printf( "The string is %s\n", buffer );
```

- "fgetc() Read a Character" on page 89
- "fgetwc() Read Wide Character from Stream" on page 94
- "gets() Read a Line" on page 146
- "getwc() Read Wide Character from Stream" on page 147
- "getwchar() Get Wide Character from stdin" on page 149
- "putc() putchar() Write a Character" on page 221
- "ungetc() Push Character onto Input Stream" on page 399
- "<stdio.h>" on page 14

# getenv() — Search for Environment Variables

### **Format**

#include <stdlib.h> char \*getenv(const char \*varname);

Language Level: ANSI

Threadsafe: Yes.

# Description

The getenv() function searches the list of environment variables for an entry corresponding to varname.

Note: This function accepts and returns only EBCDIC character strings. When LOCALETYPE(\*LOCALEUTF) is specified on the compilation command, the user may need to convert any non-EBCDIC character strings to EBCDIC before calling this function and convert any resulting EBCDIC character strings to the correct CCSID.

#### Return Value

The getenv() function returns a pointer to the string containing the value for the specified varname in the current environment. If getenv() cannot find the environment string, NULL is returned, and errno is set to indicate the error.

### Example that uses getenv()

```
#include <stdlib.h>
#include <stdio.h>
/* Where the environment variable 'PATH' is set to a value. */
int main(void)
  char *pathvar;
  pathvar = getenv("PATH");
  printf("pathvar=%s",pathvar);
```

### **Related Information**

- "<stdlib.h>" on page 15
- "putenv() Change/Add Environment Variables" on page 223
- Environment Variable APIs in the APIs topic in the iSeries Information Center.

# GetExcData() — Get Exception Data

#### **Format**

```
#include <signal.h>
void _GetExcData(_INTRPT_Hndlr Parms T *parms);
```

Language Level: ILE C Extension

Threadsafe: Yes.

### Description

The \_GetExcData() function returns information about the current exception from within a C signal handler. The caller of the \_GetExcData() function must allocate enough storage for a structure of type \_INTRPT\_Hndlr\_Parms\_T. If the GetExcData() function is called from outside a signal handler, the storage pointed to by parms is not updated.

This function is not available when SYSIFCOPT(\*ASYNCSIGNAL) is specified on the compilation commands. When SYSIFCOPT(\*ASYNCSIGNAL) is specified, a signal handler established with the ILE C signal() function has no way to access any exception information that may have caused the signal handler to be invoked. An extended signal handler established with the sigaction() function, however, does have access to this exception information. The extended signal handler has the following function prototype:

```
void func( int signo, siginfo t *info, void *context )
```

The exception information is appended to the siginfo t structure, which is then passed as the second parameter to the extended signal handler.

The format of the exception data appended to the siginfo\_t structure is defined by the \_INTRPT\_Hndlr\_Parms\_T structure in except.h.

**Note:** The character data returned within the exception data structure is in EBCDIC. When LOCALETYPE(\*LOCALEUTF) is specified on the compilation command, the user may need to convert any resulting EBCDIC character strings to the correct CCSID.

#### Return Value

There is no return value.

# Example that uses GetExcData()

This example shows how exceptions from MI library functions can be monitored and handled using a signal handling function. The signal handler my\_signal\_handler is registered before the rslvsp() function signals a 0x2201 exception. When a SIGSEGV signal is raised, the signal handler is called. If an 0x2201 exception occurred, the signal handler calls the QUSRCRTS API to create a space.

```
#include <signal.h>
#include <OSYSINC/MIH/RSLVSP>
#include <QSYSINC/H/QUSCRTUS>
#include <string.h>
#define CREATION SIZE 65500
void my signal handler(int sig) {
   _INTRPT_Hndlr_Parms_T excp_data;
  int
                        error_code = 0;
  /* Check the message id for exception 0x2201 */
  _GetExcData(&excp_data);
   if (!memcmp(excp data.Msg Id, "MCH3401", 7))
      QUSCRTUS ("MYSPACE QTEMP
               "MYSPACE
               CREATION SIZE,
               "\0",
               "*ALL
               "MYSPACE example for Programmer's Reference
               "*YES
               &error_code);
```

#### **Related Information**

- "signal() Handle Interrupt Signals" on page 330
- "<except.h>" on page 4

# gets() — Read a Line

### Format

```
#include <stdio.h>
char *gets(char *buffer);
```

# Language Level: ANSI

Threadsafe: Yes.

### Description

The gets() function reads a line from the standard input stream stdin and stores it in buffer. The line consists of all characters up to but not including the first new-line character (\n) or EOF. The gets() function then replaces the new-line character, if read, with a null character (\0) before returning the line.

#### Return Value

If successful, the gets () function returns its argument. A NULL pointer return value indicates an error, or an end-of-file condition with no characters read. Use the ferror() function or the feof() function to determine which of these conditions occurred. If there is an error, the value that is stored in buffer is undefined. If an end-of-file condition occurs, buffer is not changed.

### Example that uses gets()

This example gets a line of input from stdin.

```
#include <stdio.h>
#define MAX LINE 100
int main(void)
  char line[MAX LINE];
  char *result;
  printf("Please enter a string:\n");
   if ((result = gets(line)) != NULL)
     printf("The string is: %s\n", line);
   else if (ferror(stdin))
     perror("Error");
```

### **Related Information**

- "fgets() Read a String" on page 92
- "fgetws() Read Wide-Character String from Stream" on page 96
- "feof() Test End-of-File Indicator" on page 86
- "ferror() Test for Read/Write Errors" on page 87
- "fputs() Write String" on page 112
- "getc() getchar() Read a Character" on page 142
- "puts() Write a String" on page 224
- "<stdio.h>" on page 14

# getwc() — Read Wide Character from Stream

### **Format**

```
#include <stdio.h>
#include <wchar.h>
wint t getwc(FILE *stream);
```

Language Level: ANSI

Threadsafe: Yes.

### Description

The getwc() function reads the next multibyte character from stream, converts it to a wide character, and advances the associated file position indicator for stream.

The getwc() function is equivalent to the fgetwc() function except that, if it is implemented as a macro, it can evaluate stream more than once. Therefore, the argument should never be an expression with side effects.

The behavior of the getwc() function is affected by the LC\_CTYPE category of the current locale. If you change the category between subsequent read operations on the same stream, undefined results can occur. Using non-wide-character functions with the getwc() function on the same stream results in undefined behavior.

After calling the getwc() function, flush the buffer or reposition the stream pointer before calling a write function for the stream, unless EOF has been reached. After a write operation on the stream, flush the buffer or reposition the stream pointer before calling the getwc() function.

**Note:** This function is not available when either LOCALETYPE(\*CLD) or SYSIFCOPT(\*NOIFSIO) is specified on the compilation command.

# Return Value

The getwc() function returns the next wide character from the input stream, or WEOF. If an error occurs, the getwc() function sets the error indicator. If the getwc() function encounters the end-of-file, it sets the EOF indicator. If an encoding error occurs during conversion of the multibyte character, the getwc() function sets errno to EILSEQ.

Use the ferror() or feof() functions to determine whether an error or an EOF condition occurred. EOF is only reached when an attempt is made to read past the last byte of data. Reading up to and including the last byte of data does not turn on the EOF indicator.

For information about errno values for getwc(), see "fgetwc() — Read Wide Character from Stream" on page 94.

Example that uses getwc()

```
#include <stdio.h>
#include <stdlib.h>
#include <wchar.h>
#include <errno.h>
int main(void)
  FILE *stream;
  wint_t wc;
  if (NULL == (stream = fopen("getwc.dat", "r"))) {
     printf("Unable to open: \"getwc.dat\"\n");
     exit(1);
  errno = 0;
  while (WEOF != (wc = getwc(stream)))
     printf("wc = %lc\n", wc);
  if (EILSEQ == errno) {
     printf("An invalid wide character was encountered.\n");
     exit(1);
  fclose(stream);
  return 0;
  /*****************
     Assuming the file getwc.dat contains:
     Hello world!
     The output should be similar to:
     wc = H
     wc = e
     wc = 1
     wc = 1
     WC = 0
  }
```

- "fgetwc() Read Wide Character from Stream" on page 94
- "getwchar() Get Wide Character from stdin"
- "getc() getchar() Read a Character" on page 142
- "putwc() Write Wide Character" on page 225
- "ungetwc() Push Wide Character onto Input Stream" on page 401
- "<stdio.h>" on page 14
- "<wchar.h>" on page 17

# getwchar() — Get Wide Character from stdin

#### **Format**

```
#include <wchar.h>
wint_t getwchar(void);
```

Language Level: ANSI

Threadsafe: Yes.

# Description

The getwchar() function reads the next multibyte character from stdin, converts it to a wide character, and advances the associated file position indicator for stdin. A call to the getwchar() function is equivalent to a call to getwc(stdin).

The behavior of the getwchar() function is affected by the LC\_CTYPE category of the current locale. If you change the category between subsequent read operations on the same stream, undefined results can occur. Using non-wide-character functions with the getwchar() function on stdin results in undefined behavior.

Note: This function is not available when either LOCALETYPE(\*CLD) or SYSIFCOPT(\*NOIFSIO) is specified on the compilation command.

#### Return Value

The getwchar() function returns the next wide character from stdin or WEOF. If the getwchar() function encounters EOF, it sets the EOF indicator for the stream and returns WEOF. If a read error occurs, the error indicator for the stream is set, and the getwchar() function returns WEOF. If an encoding error occurs during the conversion of the multibyte character to a wide character, the getwchar() function sets errno to EILSEQ and returns WEOF.

Use the ferror() or feof() functions to determine whether an error or an EOF condition occurred. EOF is only reached when an attempt is made to read past the last byte of data. Reading up to and including the last byte of data does not turn on the EOF indicator.

For information about errno values for getwchar(), see "fgetwc() — Read Wide Character from Stream" on page 94.

# Example that uses getwchar()

This example uses the getwchar() to read wide characters from the keyboard, then prints the wide characters.

```
#include <errno.h>
#include <stdio.h>
#include <stdlib.h>
#include <wchar.h>
int main(void)
  wint t wc;
  errno = 0;
  while (WEOF != (wc = getwchar()))
    printf("wc = %lc\n", wc);
  if (EILSEQ == errno) {
    printf("An invalid wide character was encountered.\n");
    exit(1);
  return 0;
  /**********************************
    Assuming you enter: abcde
    The output should be:
    wc = a
    wc = b
    WC = C
    wc = d
    wc = e
```

- "fgetc() Read a Character" on page 89
- "fgetwc() Read Wide Character from Stream" on page 94
- "fgetws() Read Wide-Character String from Stream" on page 96
- "getc() getchar() Read a Character" on page 142
- "getwc() Read Wide Character from Stream" on page 147
- "ungetwc() Push Wide Character onto Input Stream" on page 401
- "<wchar.h>" on page 17

# gmtime() — Convert Time

#### **Format**

```
#include <time.h>
struct tm *gmtime(const time_t *time);
```

# Language Level: ANSI

Threadsafe: No. Use gmtime r() instead.

### Description

The gmtime() function breaks down the *time* value, in seconds, and stores it in a *tm* structure, defined in <time.h>. The value *time* is usually obtained by a call to the time() function.

The fields of the tm structure include:

```
tm_sec
       Seconds (0-61)
tm_min
       Minutes (0-59)
tm hour
       Hours (0-23)
tm_mday
       Day of month (1-31)
tm_mon
       Month (0-11; January = 0)
tm_year
       Year (current year minus 1900)
tm_wday
       Day of week (0-6; Sunday = 0)
tm_yday
       Day of year (0-365; January 1 = 0)
tm_isdst
```

#### Return Value

The gmtime() function returns a pointer to the resulting tm structure.

1. The range (0-61) for tm\_sec allows for as many as two leap seconds.

Time is in effect; negative if the information is not available.

2. The gmtime() and localtime() functions may use a common, statically allocated buffer for the conversion. Each call to one of these functions may alter the result of the previous call.

Zero if Daylight Saving Time is not in effect; positive if Daylight Saving

3. Calendar time is the number of seconds that have elapsed since EPOCH, which is 00:00:00, January 1, 1970 Universal Coordinate Time (UTC).

Note: This function is locale sensitive.

# Example that uses gmtime()

This example uses the gmtime() function to adjust a time\_t representation to a Coordinated Universal Time character string, and then converts it to a printable string using the asctime() function.

#### **Related Information**

- "asctime() Convert Time to Character String" on page 41
- "asctime\_r() Convert Time to Character String (Restartable)" on page 43
- "ctime() Convert Time to Character String" on page 68
- "ctime\_r() Convert Time to Character String (Restartable)" on page 69
- "gmtime\_r() Convert Time (Restartable)"
- "localtime() Convert Time" on page 173
- "localtime\_r() Convert Time (Restartable)" on page 174
- "mktime() Convert Local Time" on page 204
- "setlocale() Set Locale" on page 322
- "time() Determine Current Time" on page 391
- "<time.h>" on page 16

# gmtime\_r() — Convert Time (Restartable)

#### **Format**

```
#include <time.h>
struct tm *gmtime_r(const time_t *time, struct tm *result);
```

Language Level: XPG4

Threadsafe: Yes,

# Description

This function is the restartable version of gmtime().

The gmtime\_r() function breaks down the *time* value, in seconds, and stores it in *result*. *result* is a pointer to the *tm*structure, defined in <time.h>. The value time is usually obtained by a call to the time() function.

The fields of the tm structure include:

```
tm_sec
Seconds (0-61)
tm_min
Minutes (0-59)
```

```
tm_hour
       Hours (0-23)
tm_mday
       Day of month (1-31)
tm mon
       Month (0-11; January = 0)
tm_year
       Year (current year minus 1900)
tm_wday
       Day of week (0-6; Sunday = 0)
tm_yday
       Day of year (0-365; January 1 = 0)
tm isdst
```

# Time is in effect; negative if the information is not available. Return Value

The gmtime r() function returns a pointer to the resulting tm structure.

#### Notes:

- 1. The range (0-61) for tm\_sec allows for as many as two leap seconds.
- 2. The gmtime() and localtime() functions may use a common, statically allocated buffer for the conversion. Each call to one of these functions may alter the result of the previous call. The asctime r(), ctime r(), gmtime r(), and localtime r() functions do not use a common, statically-allocated buffer to hold the return string. These functions can be used in the place of the asctime(), ctime(), gmtime(), and localtime() functions if reentrancy is desired.

Zero if Daylight Saving Time is not in effect; positive if Daylight Saving

3. Calendar time is the number of seconds that have elapsed since EPOCH, which is 00:00:00, January 1, 1970 Universal Coordinate Time (UTC).

### Example that uses gmtime r()

This example uses the gmtime\_r() function to adjust a time\_t representation to a Coordinated Universal Time character string, and then converts it to a printable string using the asctime\_r() function.

- "asctime() Convert Time to Character String" on page 41
- "asctime\_r() Convert Time to Character String (Restartable)" on page 43
- "ctime() Convert Time to Character String" on page 68
- "ctime\_r() Convert Time to Character String (Restartable)" on page 69
- "gmtime() Convert Time" on page 151
- "localtime() Convert Time" on page 173
- "localtime\_r() Convert Time (Restartable)" on page 174
- "mktime() Convert Local Time" on page 204
- "time() Determine Current Time" on page 391
- "<time.h>" on page 16

# hypot() — Calculate Hypotenuse

#### **Format**

```
#include <math.h>
double hypot(double side1, double side2);
```

Language Level: ILE C Extension

Threadsafe: Yes.

# Description

The hypot() function calculates the length of the hypotenuse of a right-angled triangle based on the lengths of two sides *side1* and *side2*. A call to the hypot() function is equivalent to:

```
sqrt(side1 * side1 + side2 * side2);
```

#### Return Value

The hypot() function returns the length of the hypotenuse. If an overflow results, hypot() sets errno to ERANGE and returns the value HUGE\_VAL. If an underflow results, hypot() sets errno to ERANGE and returns zero. The value of errno may also be set to EDOM.

Example that uses hypot()

This example calculates the hypotenuse of a right-angled triangle with sides of 3.0 and 4.0.

```
#include <math.h>
int main(void)
  double x, y, z;
  x = 3.0;
  y = 4.0;
  z = hypot(x,y);
  printf("The hypotenuse of the triangle with sides %lf and %lf"
         " is %lf\n", x, y, z);
/******* Output should be similar to: ********
The hypotenuse of the triangle with sides 3.000000 and 4.000000 is 5.000000
```

### **Related Information**

- "sqrt() Calculate Square Root" on page 337
- "<math.h>" on page 7

# isalnum() - isxdigit() — Test Integer Value

#### **Format**

```
#include <ctype.h>
int isalnum(int c);
/* Test for upper- or lowercase letters, or decimal digit */
int isalpha(int c);
/* Test for alphabetic character */
int iscntrl(int c);
/* Test for any control character */
int isdigit(int c);
/* Test for decimal digit */
int isgraph(int c);
/* Test for printable character excluding space */
int islower(int c);
/* Test for lowercase */
int isprint(int c);
/* Test for printable character including space */
int ispunct(int c);
/* Test for any nonalphanumeric printable character */
/* excluding space */
int isspace(int c);
/* Test for whitespace character */
int isupper(int c);
/* Test for uppercase */
int isxdigit(int c);
/* Test for hexadecimal digit */
```

Language Level: ANSI

Threadsafe: Yes.

Description

The <ctype.h> functions listed test a character with an integer value. The LC\_CTYPE category of the active locale determines the results returned from these functions.

#### Return Value

These functions return a nonzero value if the integer satisfies the test condition, or a zero value if it does not. The integer variable *c* must be representable as an unsigned char.

**Note:** EOF is a valid input value.

### Example that uses <ctype.h> functions

This example analyzes all characters between code 0x0 and code UPPER\_LIMIT, printing A for alphabetic characters, AN for alphanumerics, U for uppercase, L for lowercase, D for digits, X for hexadecimal digits, S for spaces, PU for punctuation, PR for printable characters, G for graphics characters, and C for control characters. This example prints the code if printable.

The output of this example is a 256-line table showing the characters from 0 to 255 that possess the attributes tested.

# **Related Information**

- "tolower() toupper() Convert Character Case" on page 395
- "isblank() Test for Blank or Tab Character" on page 159
- "<ctype.h>" on page 3

# isascii() — Test for Character Representable as ASCII Value

#### **Format**

#include <ctype.h>
int isascii(int c);

Language Level: XPG4

Threadsafe: Yes.

# Description

The isascii() function tests if a given character, in the current locale, can be represented as a valid 7-bit US-ASCII character.

#### Return Value

The isascii() function returns nonzero if *c*, in the current locale, can be represented as a character in the 7–bit US-ASCII character set. Otherwise, it returns 0.

# Example that uses isascii()

This example tests the integers from 0x7c to 0x82, and prints the corresponding character if the integer can be represented as a character in the 7–bit US-ASCII character set.

```
#include <stdio.h>
#include <ctype.h>
int main(void)
  int ch;
  for (ch = 0x7c; ch <= 0x82; ch++) { printf("%#04x ", ch);
     if (isascii(ch))
        printf("The character is %c\n", ch);
        printf("Cannot be represented by an ASCII character\n");
  return 0;
  /***************
     The output should be:
0x7c
       The character is @
0x7d
        The character is
0x7e
        The character is =
        The character is "
0x7f
0x80
        Cannot be represented by an ASCII character
0x81
        The character is a
        The character is b
0x82
   *******************************
```

#### **Related Information**

- "isalnum() isxdigit() Test Integer Value" on page 156
- "iswalnum() to iswxdigit() Test Wide Integer Value" on page 160

- "toascii() Convert Character to Character Representable by ASCII" on page 394
- "tolower() toupper() Convert Character Case" on page 395
- "towlower() –towupper() Convert Wide Character Case" on page 397
- "<ctype.h>" on page 3

# isblank() — Test for Blank or Tab Character

# **Format**

```
#include <ctype.h>
int isblank(int c);
```

**Note:** The isblank() function is supported only for C++, not for C.

Language Level: Extended

Threadsafe: Yes.

# Description

The isblank() function tests if a character is either the EBCDIC space or EBCDIC tab character.

#### Return Value

The isblank() function returns nonzero if c is either the EBCDIC space character or the EBCDIC tab character, otherwise it returns 0.

Example that uses isblank()

```
This example tests several characters using isblank(). #include <stdio.h>
```

```
#include <ctype.h>
int main(void)
  char *buf = "a b\tc";
  int i;
  for (i = 0; i < 5; i++) {
    if (isblank(buf[i]))
       printf("Character %d is not a blank.\n", i);
      printf("Character %d is a blank\n", i);
  return 0;
/*************
    The output should be
Character 0 is not a blank.
Character 1 is a blank.
Character 2 is not a blank.
Character 3 is a blank.
Character 4 is not a blank.
*************
```

- "isalnum() isxdigit() Test Integer Value" on page 156
- "iswalnum() to iswxdigit() Test Wide Integer Value"
- "isascii() Test for Character Representable as ASCII Value" on page 158
- "tolower() toupper() Convert Character Case" on page 395
- "towlower() –towupper() Convert Wide Character Case" on page 397
- "<ctype.h>" on page 3

# iswalnum() to iswxdigit() — Test Wide Integer Value

#### **Format**

```
#include <wctype.h>
int iswalnum(wint t wc);
int iswalpha(wint_t wc);
int iswcntrl(wint_t wc);
int iswdigit(wint t wc);
int iswgraph(wint t wc);
int iswlower(wint t wc);
int iswprint(wint t wc);
int iswpunct(wint t wc);
int iswspace(wint_t wc);
int iswupper(wint_t wc);
int iswxdigit(wint t wc);
```

Language Level: ANSI

Threadsafe: Yes.

### Description

The functions listed above, which are all declared in <wctype.h>, test a given wide integer value.

The value of wc must be a wide-character code corresponding to a valid character in the current locale, or must equal the value of the macro WEOF. If the argument has any other value, the behavior is undefined.

If the program is compiled with LOCALETYPE(\*LOCALEUCS2) or LOCALETYPE(\*LOCALEUTF), the wide character properties are those defined by the LC\_UNI\_CTYPE category of the current locale.

Here are descriptions of each function in this group.

#### iswalnum()

Test for a wide alphanumeric character.

#### iswalpha()

Test for a wide alphabetic character, as defined in the alpha class of the LC\_CTYPE category of the current locale.

#### iswcntrl()

Test for a wide control character, as defined in the cntrl class of the LC\_CTYPE category of the current locale.

#### iswdigit()

Test for a wide decimal-digit character: 0 through 9, as defined in the digit class of the LC\_CTYPE category of the current locale.

# iswgraph()

Test for a wide printing character, not a space, as defined in the graph class of the LC\_CTYPE category of the current locale.

#### iswlower()

Test for a wide lowercase character, as defined in the lower class of the LC\_CTYPE category of the current locale or for which none of the iswcntrl(), iswdigit(), iswspace() function are true.

### iswprint()

Test for any wide printing character, as defined in the print class of the LC\_CTYPE category of the current locale.

# iswpunct()

Test for a wide non-alphanumeric, non-space character, as defined in the punct class of the LC\_CTYPE category of the current locale.

### iswspace()

Test for a wide whitespace character, as defined in the space class of the LC\_CTYPE category of the current locale.

### iswupper()

Test for a wide uppercase character, as defined in the upper class of the LC\_CTYPE category of the current locale.

### iswxdigit()

Ι

Test for a wide hexadecimal digit 0 through 9, a through f, or A through F. as defined in the xdigit class of the LC\_CTYPE category of the current locale.

The LC\_CTYPE or LC\_UNI\_CTYPE category of the active locale determines the results returned from these functions.

**Note:** The <wctype.h> functions are not available when LOCALETYPE(\*CLD) is specified on the compilation command.

#### Returned Value

These functions return a nonzero value if the wide integer satisfies the test value, or a 0 value if it does not. The value for *wc* must be representable as a wide unsigned char. WEOF is a valid input value.

# Example

```
#include <stdio.h>
#include <wctype.h>
int main(void)
    int wc;
    for (wc=0; wc <= 0xFF; wc++) {
        printf("%3d", wc);
         printf(" %#4x ", wc);
        printf("%3s", iswalnum(wc) ? "AN" : " ");
printf("%2s", iswalpha(wc) ? "A" : " ");
printf("%2s", iswcntrl(wc) ? "C" : " ");
printf("%2s", iswdigit(wc) ? "D" : " ");
        printf("%2s", iswgraph(wc) ? "G" : " ");
         printf("%2s", iswlower(wc) ? "L"
         printf(" %c", iswprint(wc) ? wc
         printf("%3s", iswpunct(wc) ? "PU" : " ");
        printf("%2s", iswspace(wc) ? "S"
printf("%3s", iswsprint(wc) ? "PR"
printf("%2s", iswupper(wc) ? "U"
printf("%2s", iswxdigit(wc) ? "X"
                                                    ? "PR" : " ");
         putchar('\n');
    }
}
```

"<wctype.h>" on page 17

# iswctype() — Test for Character Property

### **Format**

```
#include <wctype.h>
int iswctype(wint_t wc, wctype_t wc_prop);
```

Language Level: ANSI

Threadsafe: Yes.

# Description

The iswctype() function determines whether the wide character wc has the property wc\_prop. If the value of wc is neither WEOF nor any value of the wide characters that corresponds to a multibyte character, the behavior is undefined. If the value of wc\_prop is incorrect (that is, it is not obtained by a previous call to the wctype() function, or wc\_prop has been invalidated by a subsequent call to the setlocale() function), the behavior is undefined.

If the program is compiled with LOCALETYPE(\*LOCALEUCS2) or LOCALETYPE(\*LOCALEUTF), the wide character properties are those defined by the LC\_UNI\_CTYPE category of the current locale.

Note: This function is not available when LOCALETYPE(\*CLD) is specified on the compilation command.

#### Return Value

The iswctype() function returns true if the value of the wide character wc has the property we prop.

The following strings, alnum through to xdigit are reserved for the standard character classes. The functions are shown as follows with their equivalent isw\*() function:

```
iswctype(wc, wctype("alnum"));
                                      /* is equivalent to */
                                                                       iswalnum(wc);
iswctype(wc, wctype("alpha"));
                                      /* is equivalent to */
                                                                       iswalpha(wc);
iswctype(wc, wctype("cntrl"));
                                      /* is equivalent to */
                                                                       iswcntrl(wc);
iswctype(wc, wctype("digit"));
                                      /* is equivalent to */
                                                                       iswdigit(wc);
iswctype(wc, wctype("graph"));
iswctype(wc, wctype("lower"));
iswctype(wc, wctype("print"));
                                      /* is equivalent to */
                                                                       iswgraph(wc);
                                      /* is equivalent to */
                                                                       iswlower(wc);
                                      /* is equivalent to */
                                                                       iswprint(wc);
iswctype(wc, wctype("punct"));
                                      /* is equivalent to */
                                                                       iswpunct(wc);
iswctype(wc,wctype("space"));
                                     /* is equivalent to */
                                                                       iswspace(wc);
iswctype(wc, wctype("upper"));
                                     /* is equivalent to */
                                                                       iswupper(wc);
iswctype(wc, wctype("xdigit"));
                                      /* is equivalent to */
                                                                       iswxdigit(wc);
```

# Example that uses iswctype()

```
#include <stdio.h>
#include <wctype.h>
int main(void)
    int wc;
    for (wc=0; wc \leftarrow 0xFF; wc++) {
        printf("%3d", wc);
        printf(" %#4x ", wc);
        printf("%3s", iswctype(wc, wctype("alnum")) ? "AN" : " ");
       printf("%2s", iswctype(wc, wctype("alpha")) ? "A"
printf("%2s", iswctype(wc, wctype("cntrl")) ? "C"
printf("%2s", iswctype(wc, wctype("digit")) ? "D"
printf("%2s", iswctype(wc, wctype("graph")) ? "G"
        printf("%2s", iswctype(wc, wctype("lower")) ? "L"
        printf(" %c", iswctype(wc, wctype("print")) ? wc
        printf("%3s", iswctype(wc, wctype("punct")) ? "PU"
        printf("%2s", iswctype(wc, wctype("space"))
                                                                      ? "$"
        printf("%3s", iswctype(wc, wctype("print"))
                                                                      ? "PR"
        printf("%2s", iswctype(wc, wctype("upper")) ? "U" : " ");
printf("%2s", iswctype(wc, wctype("xdigit")) ? "X" : " ");
        putchar('\n');
```

#### **Related Information**

- "wctype() Get Handle for Character Property Classification" on page 472
- "iswalnum() to iswxdigit() Test Wide Integer Value" on page 160
- "<wctype.h>" on page 17

# \_itoa - Convert Integer to String

#### **Format**

```
#include <stdlib.h>
char *_itoa(int value, char *string, int radix);
```

**Note:** The itoa function is supported only for C++, not for C.

Language Level: Extension

Threadsafe: Yes.

# Description

\_itoa() converts the digits of the given value to a character string that ends with a null character and stores the result in *string*. The *radix* argument specifies the base of value; it must be in the range 2 to 36. If radix equals 10 and value is negative, the first character of the stored string is the minus sign (-).

Note: The space reserved for string must be large enough to hold the returned string. The function can return up to 33 bytes including the null character  $(\setminus 0)$ .

#### Return Value

\_itoa returns a pointer to *string*. There is no error return value.

When the string argument is NULL or the *radix* is outside the range 2 to 36, errno will be set to EINVAL.

### Example that uses \_itoa()

This example converts the integer value -255 to a decimal, a binary, and a hex number, storing its character representation in the array buffer.

```
#include <stdio.h>
#include <stdlib.h>
int main(void)
   char buffer[35];
   char *p;
   p = itoa(-255, buffer, 10);
  printf("The result of _itoa(-255) with radix of 10 is s\n", p);
p = _itoa(-255, buffer, 2);
   printf("The result of itoa(-255) with radix of 2\n
   p = itoa(-255, buffer, 16);
   printf("The result of _itoa(-255) with radix of 16 is %s\n", p);
   return 0;
```

# The output should be:

```
The result of _{itoa}(-255) with radix of 10 is -255
The result of itoa(-255) with radix of 2
    is 1111111111111111111111111100000001
The result of _itoa(-255) with radix of 16 is ffffff01
```

# **Related Information:**

- "\_gcvt Convert Floating-Point to String" on page 141
- "\_itoa Convert Integer to String" on page 163
- "\_ltoa Convert Long Integer to String" on page 177
- "\_ultoa Convert Unsigned Long Integer to String" on page 398
- "<stdlib.h>" on page 15

# labs() — llabs() — Calculate Absolute Value of Long and Long Long Integer

Format (labs())

```
#include <stdlib.h>
long int labs(long int n);

Format (llabs())
#include <stdlib.h>
long long int llabs(long long int i);
```

Language Level: ANSI

Threadsafe: Yes.

# Description

The labs() function produces the absolute value of its long integer argument n. The result may be undefined when the argument is equal to LONG\_MIN, the smallest available long integer. The value LONG\_MIN is defined in the climits.h> include file.

The llabs() function returns the absolute value of its long long integer operand. The result may be undefined when the argument is equal to LONG\_LONG\_MIN, the smallest available long integer. The value LONG\_LONG\_MIN is defined in the limits.h> include file.

#### Return Value

The labs() function returns the absolute value of n. There is no error return value.

The llabs() function returns the absolute value of i. There is no error return value.

### Example that uses labs()

This example computes y as the absolute value of the long integer -41567.

# **Related Information**

- "abs() Calculate Integer Absolute Value" on page 39
- "fabs() Calculate Floating-Point Absolute Value" on page 81
- "imits.h>" on page 7

# Idexp() — Multiply by a Power of Two

### **Format**

```
#include <math.h>
double ldexp(double x, int exp);
```

Language Level: ANSI

Threadsafe: Yes.

# Description

The ldexp() function calculates the value of  $x * (2^{exp})$ .

#### Return Value

The ldexp() function returns the value of  $x^*(2^{exp})$ . If an overflow results, the function returns +HUGE\_VAL for a large result or -HUGE\_VAL for a small result, and sets errno to ERANGE.

### Example that uses <code>ldexp()</code>

This example computes y as 1.5 times 2 to the fifth power  $(1.5*2^5)$ :

### **Related Information**

- "exp() Calculate Exponential Function" on page 81
- "frexp() Separate Floating-Point Value" on page 122
- "modf() Separate Floating-Point Value" on page 205
- "<math.h>" on page 7

# Idiv() — Ildiv() — Perform Long and Long Long Division

```
Format (ldiv())
#include <stdlib.h>
ldiv_t ldiv(long int numerator, long int denominator);
Format (lldiv())
```

```
#include <stdlib.h>
lldiv_t lldiv(long long int numerator, long long int denominator);
```

### Language Level: ANSI

**Threadsafe:** Yes. However, only the function version is threadsafe. The macro version is NOT threadsafe.

# Description

The ldiv() function calculates the quotient and remainder of the division of *numerator* by *denominator*.

#### Return Value

The ldiv() function returns a structure of type ldiv\_t, containing both the quotient (long int quot) and the remainder (long int rem). If the value cannot be represented, the return value is undefined. If *denominator* is 0, an exception is raised.

The lldiv() subroutine computes the quotient and remainder of the *numerator* parameter by the *denominator* parameter.

The lldiv() subroutine returns a structure of type lldiv\_t, containing both the quotient and the remainder. The structure is defined as:

```
struct lldiv_t
{
long long int quot; /* quotient */
long long int rem; /* remainder */
}:
```

If the division is inexact, the sign of the resulting quotient is that of the algebraic quotient, and magnitude of the resulting quotient is the largest long long integer less than the magnitude of the algebraic quotient. If the result cannot be represented (for example, if the *denominator* is 0), the behavior is undefined.

### Example that uses ldiv()

This example uses <code>ldiv()</code> to calculate the quotients and remainders for a set of two dividends and two divisors.

```
#include <stdio.h>
#include <stdlib.h>
int main(void)
  long int num[2] = \{45, -45\};
  long int den[2] = \{7,-7\};
  ldiv_t ans; /* ldiv_t is a struct type containing two long ints:
                 'quot' stores quotient; 'rem' stores remainder */
  short i,j;
  printf("Results of long division:\n");
  for (i = 0; i < 2; i++)
     for (j = 0; j < 2; j++)
       ans = ldiv(num[i], den[j]);
       printf("Dividend: %6ld Divisor: %6ld", num[i], den[j]);
       printf(" Quotient: %61d Remainder: %61d\n", ans.quot, ans.rem);
Results of long division:
Dividend: 45 Divisor: 7 Quotient: 6 Remainder:
Dividend: 45 Divisor: -7 Quotient: -6 Remainder: 3
Dividend: -45 Divisor: 7 Quotient: -6 Remainder: -3
Dividend: -45 Divisor: -7 Quotient: 6 Remainder: -3
```

- "div() Calculate Quotient and Remainder" on page 77
- "<stdlib.h>" on page 15

# localeconv() — Retrieve Information from the Environment

#### **Format**

#include <locale.h> struct lconv \*localeconv(void);

Language Level: ANSI

Threadsafe: Yes.

### Description

The localeconv() sets the components of a structure having type struct lconv to values appropriate for the current locale. The structure may be overwritten by another call to localeconv(), or by calling the setlocale()function and passing LC\_ALL, LC\_UNI\_ALL, LC\_MONETARY, or LC\_NUMERIC.

The structure contains the following elements (defaults shown are for the C locale):

Element	Purpose of Element	Default
char *decimal_point	Decimal-point character used to format non-monetary quantities.	
char *thousands_sep	Character used to separate groups of digits to the left of the decimal-point character in formatted non-monetary quantities.	

Element	Purpose of Element	Default
char *grouping	String indicating the size of each group of digits in formatted non-monetary quantities. Each character in the string specifies the number of digits in a group. The initial character represents the size of the group immediately to the left of the decimal delimiter. The characters following this define succeeding groups to the left of the previous group. If the last character is not UCHAR_MAX, the grouping is repeated using the last character as the size. If the last characater is UCHAR_MAX, grouping is only performed for the groups already in the string (no repetition). See Table 1 on page 170 for an example of how grouping works.	
char *int_curr_symbol	International currency symbol for the current locale. The first three characters contain the alphabetic international currency symbol. The fourth character (usually a space) is the character used to separate the international currency symbol from the monetary quantity.	1111
char *currency_symbol	Local currency symbol of the current locale.	····
char *mon_decimal_point	Decimal-point character used to format monetary quantities.	""
char *mon_thousands_sep	Separator for digits in formatted monetary quantities.	""
char *mon_grouping	String indicating the size of each group of digits in formatted monetary quantities. Each character in the string specifies the number of digits in a group. The initial character represents the size of the group immediately to the left of the decimal delimiter. The following characters define succeeding groups to the left of the previous group. If the last character is not UCHAR_MAX, the grouping is repeated using the last character as the size. If the last character is UCHAR_MAX, grouping is only performed for the groups already in the string (no repetition). See Table 1 on page 170 for an example of how grouping works.	
char *positive_sign	String indicating the positive sign used in monetary quantities.	····
char *negative_sign	String indicating the negative sign used in monetary quantities.	"""

Element	Purpose of Element	Default
char int_frac_digits	The number of displayed digits to the right of the decimal place for internationally formatted monetary quantities.	UCHAR_MAX
char frac_digits	Number of digits to the right of the decimal place in monetary quantities.	UCHAR_MAX
char p_cs_precedes	1 if the currency_symbol precedes the value for a nonnegative formatted monetary quantity; 0 if it does not.	UCHAR_MAX
char p_sep_by_space	1 if the currency_symbol is separated by a space from the value of a nonnegative formatted monetary quantity; 0 if it does not.	UCHAR_MAX
char n_cs_precedes	1 if the currency_symbol precedes the value for a negative formatted monetary quantity; 0 if it does not.	UCHAR_MAX
char n_sep_by_space	1 if the currency_symbol is separated by a space from the value of a negative formatted monetary quantity; 0 if it does not.	UCHAR_MAX
char p_sign_posn	Value indicating the position of the positive_sign for a nonnegative formatted monetary quantity.	UCHAR_MAX
char n_sign_posn	Value indicating the position of the negative_sign for a negative formatted monetary quantity.	UCHAR_MAX

Pointers to strings with a value of "" indicate that the value is not available in the C locale or is of zero length. Elements with char types with a value of UCHAR\_MAX indicate that the value is not available in the current locale.

The n\_sign\_posn and p\_sign\_posn elements can have the following values:

#### Value Meaning

- The quantity and currency\_symbol are enclosed in parentheses. 0
- 1 The sign precedes the quantity and currency\_symbol.
- The sign follows the quantity and currency\_symbol. 2
- 3 The sign precedes the currency\_symbol.
- The sign follows the currency\_symbol.

#### **Grouping Example**

Table 1. Grouping Example

Locale Source	<b>Grouping String</b>	Number	Formatted Number
-1	0x00	123456789	123456789
3	0x0300	123456789	123,456,789
3;-1	0x03FF00	123456789	123456,789
3;2;1	0x03020100	123456789	1,2,3,4,56,789

#### **Monetary Formatting Example:**

Table 2. Monetary Formatting Example

Country	Positive Format	Negative Format	International Format
Italy	L.1.230	-L.1.230	ITL.1.230
Netherlands	F 1.234,56	F -1.234,56	NLG 1.234,56
Norway	kr1.234,56	kr1.234,56-	NOK1.234,56
Switzerland	SFRs.1,234.56	SFrx.1,234.56C	CHF 1,234.56

The above table was generated by locales withe the following monetary fields:

Table 3. Monetary Fields

	Italy	Netherlands	Norway	Switzerland
int_curr_symbol	"ITL."	"NLG"	"NOK"	"CHF"
currency_symbol	"L."	"F"	"kr"	"SFrs."
mon_decimal_point	""	"",	"",	"."
mon_thousands_sep	"."	"."	"."	" "
mon_grouping	"\3"	"\3"	"\3"	"\3"
positive_sign	""	""	""	""
negative_sign	"_"	"_"	"_"	"C"
int_frac_digits	0	2	2	2
frac_digits	0	2	2	2
p_cs_precedes	1	1	1	1
p_sep_by_space	0	1	0	0
n_cs_preceds	1	1	1	1
n_sep_by_space	0	1	0	0
p_sep_posn	1	1	1	1
n_sign_posn	1	4	2	2

#### Return Value

The localeconv() function returns a pointer to the structure.

#### Example that uses \*CLD locale objects

This example prints out the default decimal point for your locale and then the decimal point for the LC\_C\_FRANCE locale.

```
#include <stdio.h>
#include <locale.h>
int main(void) {
  char * string;
  struct lconv * mylocale;
  mylocale = localeconv();
  /* Display default decimal point */
  printf("Default decimal point is a %s\n", mylocale->decimal point);
  if (NULL != (string = setlocale(LC_ALL, LC_C_FRANCE))) {
      mylocale = localeconv();
     /* A comma is set to be the decimal point when the locale is LC C FRANCE*/
     printf("France's decimal point is a %s\n", mylocale->decimal point);
  } else {
     printf("setlocale(LC ALL, LC C FRANCE) returned <NULL>\n");
  return 0;
Example that uses *LOCALE objects
 /***********************************
This example prints out the default decimal point for
the C locale and then the decimal point for the French
locale using a *LOCALE object called
"QSYS.LIB/MYLIB.LIB/LC FRANCE.LOCALE".
 Step 1: Create a French *LOCALE object by entering the command
   CRTLOCALE LOCALE('QSYS.LIB/MYLIB.LIB/LC_FRANCE.LOCALE') +
             SRCFILE('QSYS.LIB/QSYSLOCALE.LIB/QLOCALESRC.FILE/ +
                     FR FR.MBR') CCSID(297)
 Step 2: Compile the following C source, specifying
         LOCALETYPE(*LOCALE) on the compilation command.
 Step 3: Run the program.
                      #include <stdio.h>
#include <locale.h>
int main(void) {
  char * string;
  struct lconv * mylocale;
  mylocale = localeconv();
  /* Display default decimal point */
  printf("Default decimal point is a %s\n", mylocale->decimal point);
  if (NULL != (string = setlocale(LC_ALL,
      "QSYS.LIB/MYLIB.LIB/LC FRANCE.LOCALE"))) {
     mylocale = localeconv();
     /* A comma is set to be the decimal point in the French locale */
     printf("France's decimal point is a %s\n", mylocale->decimal_point);
  } else {
     printf("setlocale(LC ALL, \"QSYS.LIB/MYLIB.LIB/LC FRANCE.LOCALE\") \
             returned <NULL>\n");
  return 0;
```

# | | | | | | | |

1

#### **Related Information**

- "setlocale() Set Locale" on page 322
- "<locale.h>" on page 7

## localtime() — Convert Time

#### **Format**

```
#include <time.h>
struct tm *localtime(const time t *timeval);
```

Language Level: ANSI

**Threadsafe:** No. Use localtime\_r() instead.

#### Description

The localtime() function converts a time value, in seconds, to a structure of type *tm*.

Note: This function is locale sensitive.

The localtime() function takes a *timeval* assumed to be Universal Coordinate Time (UTC) and converts it to job locale time. For this conversion localtime() checks the current locale setting for local time zone and Daylight Saving Time (DST). If these values are not set in the current locale, localtime() gets the local time zone and Daylight Saving Time (DST) settings from the current job. Once converted, the time is returned in a structure of type *tm*. If the DST is set in the locale but the time zone information is not, the DST information in the locale is ignored.

The time value is usually obtained by a call to the time() function.

#### Notes:

- 1. The gmtime() and localtime() functions may use a common, statically allocated buffer for the conversion. Each call to one of these functions may destroy the result of the previous call. The ctime\_r(), gmtime\_r(), and localtime\_r() functions do not use a common, statically-allocated buffer. These functions can be used in the place of the asctime(), ctime(), gmtime() and localtime() functions if reentrancy is desired.
- 2. Calendar time is the number of seconds that have elapsed since EPOCH, which is 00:00:00, January 1, 1970 Universal Coordinate Time (UTC).

#### Return Value

The localtime() function returns a pointer to the structure result. There is no error return value.

Example that uses localtime()

This example queries the system clock and displays the local time.

```
#include <time.h>
#include <stdio.h>
int main(void)
  struct tm *newtime;
  time t ltime;
  ltime = time(&ltime);
  newtime = localtime(&ltime);
  printf("The date and time is %s", asctime(newtime));}
/******* If the local time is 3:00 p.m. May 31, 1993, ********
****************** output should be: ***********
The date and time is Mon May 31 15:00:00 1993
```

- "asctime() Convert Time to Character String" on page 41
- "asctime\_r() Convert Time to Character String (Restartable)" on page 43
- "ctime() Convert Time to Character String" on page 68
- "ctime\_r() Convert Time to Character String (Restartable)" on page 69
- "gmtime() Convert Time" on page 151
- "gmtime\_r() Convert Time (Restartable)" on page 153
- "mktime() Convert Local Time" on page 204
- "localtime\_r() Convert Time (Restartable)"
- "setlocale() Set Locale" on page 322
- "time() Determine Current Time" on page 391
- "<time.h>" on page 16

# localtime\_r() — Convert Time (Restartable)

#### **Format**

```
#include <time.h>
struct tm *localtime r(const time t *timeval, struct tm *result);
```

Language Level: XPG4

Threadsafe: Yes,

#### Description

This function is the restartable version of localtime(). It is the same as localtime() except that it passes in the place to store the returned structure *result*.

#### Return Value

The localtime r() returns a pointer to the structure result. There is no error return value.

Example that uses localtime r()

This example queries the system clock and displays the local time.

```
#include <time.h>
#include <stdio.h>
int main(void)
  struct tm newtime;
  time t ltime;
  char buf[50];
  ltime=time(&ltime);
  localtime r(&ltime, &newtime);
  printf("The date and time is %s", asctime r(&newtime, buf));
/******* If the local time is 3:00 p.m. May 31, 1993, *******
****************** output should be: ***********
The date and time is Mon May 31 15:00:00 1993
```

- "asctime() Convert Time to Character String" on page 41
- "asctime\_r() Convert Time to Character String (Restartable)" on page 43
- "ctime() Convert Time to Character String" on page 68
- "ctime\_r() Convert Time to Character String (Restartable)" on page 69
- "gmtime() Convert Time" on page 151
- "gmtime\_r() Convert Time (Restartable)" on page 153
- "localtime() Convert Time" on page 173
- "mktime() Convert Local Time" on page 204
- "time() Determine Current Time" on page 391
- "<time.h>" on page 16

# log() — Calculate Natural Logarithm

#### **Format**

#include <math.h> double log(double x);

Language Level: ANSI

Threadsafe: Yes.

#### Description

The log() function calculates the natural logarithm (base e) of x.

#### Return Value

The log() function returns the computed value. If x is negative, log() sets errno to EDOM and may return the value -HUGE\_VAL. If x is zero, log() returns the value -HUGE\_VAL, and may set errno to ERANGE.

#### Example that uses log()

This example calculates the natural logarithm of 1000.0.

```
#include <math.h>
#include <stdio.h>
int main(void)
  double x = 1000.0, y;
  y = log(x);
  printf("The natural logarithm of %lf is %lf\n", x, y);
/******* Output should be similar to: ********
The natural logarithm of 1000.000000 is 6.907755
```

- "exp() Calculate Exponential Function" on page 81
- "log10() Calculate Base 10 Logarithm"
- "pow() Compute Power" on page 210
- "<math.h>" on page 7

# log10() — Calculate Base 10 Logarithm

#### **Format**

```
#include <math.h>
double log10(double x);
```

Language Level: ANSI

Threadsafe: Yes.

#### Description

The log10() function calculates the base 10 logarithm of x.

#### Return Value

The log10() function returns the computed value. If x is negative, log10() sets errno to EDOM and may return the value -HUGE\_VAL. If x is zero, the log10() function returns the value -HUGE\_VAL, and may set errno to ERANGE.

#### Example that uses log10()

This example calculates the base 10 logarithm of 1000.0.

```
#include <math.h>
#include <stdio.h>
int main(void)
  double x = 1000.0, y;
  y = log10(x);
  printf("The base 10 logarithm of %lf is %lf\n", x, y);
/******* Output should be similar to: ********
The base 10 logarithm of 1000.000000 is 3.000000
```

- "exp() Calculate Exponential Function" on page 81
- "log() Calculate Natural Logarithm" on page 175
- "pow() Compute Power" on page 210
- "<math.h>" on page 7

### \_Itoa - Convert Long Integer to String

#### **Format**

```
#include <stdlib.h>
char * ltoa(long value, char *string, int radix);
```

**Note:** The \_ltoa function is supported only for C++, not for C.

Language Level: Extension

Threadsafe: Yes.

#### Description

Itoa converts the digits of the given long integer value to a character string that ends with a null character and stores the result in string. The radix argument specifies the base of value; it must be in the range 2 to 36. If radix equals 10 and value is negative, the first character of the stored string is the minus sign (-).

**Note:** The space allocated for *string* must be large enough to hold the returned string. The function can return up to 33 bytes including the null character  $(\0).$ 

#### Return Value

Itoa returns a pointer to *string*. There is no error return value.

When the string argument is NULL or the *radix* is outside the range 2 to 36, errno will be set to EINVAL.

#### Example that uses \_ltoa()

This example converts the integer value -255L to a decimal, a binary, and a hex value, and stores its character representation in the array buffer.

```
#include <stdio.h>
#include <stdlib.h>
int main(void)
   char buffer[35];
   char *p;
   p = 1toa(-255L, buffer, 10);
   printf("The result of _{1}toa(-255) with radix of 10 is s\n", p);
   p = _itoa(-255L, buffer, 2);
   printf("The result of _ltoa(-255) with radix of 2\n
                                                              is %s\n", p);
   p = _itoa(-255L, buffer, 16);
   printf("The result of ltoa(-255) with radix of 16 is sn", p;
   return 0;
The output should be:
      The result of \_ltoa(-255) with radix of 10 is -255 The result of \_ltoa(-255) with radix of 2
          is 1111111111111111111111111100000001
      The result of ltoa(-255) with radix of 16 is ffffff01
```

- "atol() atoll() Convert Character String to Long or Long Long Integer" on page 51
- "\_gcvt Convert Floating-Point to String" on page 141
- "\_itoa Convert Integer to String" on page 163
- "strtol() strtoll() Convert Character String to Long and Long Long Integer" on page 380
- "\_ultoa Convert Unsigned Long Integer to String" on page 398
- "wcstol() wcstoll() Convert Wide Character String to Long and Long Long Integer" on page 458
- "<stdlib.h>" on page 15

# longimp() — Restore Stack Environment

#### **Format**

```
#include <set.jmp.h>
void longjmp(jmp buf env, int value);
```

Language Level: ANSI

Threadsafe: Yes.

#### Description

The longjmp() function restores a stack environment previously saved in *env* by the setjmp() function. The setjmp() and longjmp() functions provide a way to perform a non-local goto. They are often used in signal handlers.

A call to the setjmp() function causes the current stack environment to be saved in env. A subsequent call to longjmp() restores the saved environment and returns control to a point in the program corresponding to the setjmp() call. Processing resumes as if the setjmp() call had just returned the given value.

All variables (except register variables) that are available to the function that receives control contain the values they had when longjmp() was called. The values of register variables are unpredictable. Nonvolatile auto variables that are changed between calls to the setjmp() and longjmp() functions are also unpredictable.

Note: Ensure that the function that calls the setjmp() function does not return before you call the corresponding longjmp() function. Calling longjmp() after the function calling the setjmp() function returns causes unpredictable program behavior.

The value argument must be nonzero. If you give a zero argument for value, longjmp() substitutes 1 in its place.

#### Return Value

The longjmp() function does not use the normal function call and return mechanisms; it has no return value.

#### Example that uses longjmp()

This example saves the stack environment at the statement:

```
if(setjmp(mark) != 0) ...
```

When the system first performs the if statement, it saves the environment in mark and sets the condition to FALSE because the setjmp() function returns a 0 when it saves the environment. The program prints the message:

```
setjmp has been called
```

The subsequent call to function p() tests for a local error condition, which can cause it to call the longjmp() function. Then, control returns to the original setjmp() function using the environment saved in mark. This time, the condition is TRUE because -1 is the return value from the longjmp() function. The example then performs the statements in the block, prints longjmp() has been called, calls the recover() function, and leaves the program.

```
#include <stdio.h>
#include <setjmp.h>
#include <stdlib.h>
jmp buf mark;
void p(void);
void recover(void);
int main(void)
  if (setjmp(mark) != 0)
    printf("longjmp has been called\n");
    recover();
    exit(1);
  printf("setjmp has been called\n");
  printf("Calling function p()\n");
  p();
  printf("This point should never be reached\n");
void p(void)
  printf("Calling longjmp() from inside function p()\n");
  longjmp(mark, -1);
  printf("This point should never be reached\n");
void recover(void)
  printf("Performing function recover()\n");
setjmp has been called
Calling function p()
Calling longjmp() from inside function p()
longjmp has been called
Performing function recover()
```

- "setjmp() Preserve Environment" on page 321
- "<setjmp.h>" on page 13

# malloc() — Reserve Storage Block

#### **Format**

```
#include <stdlib.h>
void *malloc(size_t size);
```

Language Level: ANSI

Threadsafe: Yes.

#### Description

The malloc() function reserves a block of storage of *size* bytes. Unlike the calloc() function, malloc() does not initialize all elements to 0. The maximum size for a non-Teraspace malloc() is 16711568 byes.

180

#### Notes:

- 1. To use Teraspace storage instead of heap storage without changing the C source code, specify the TERASPACE(\*YES \*TSIFC) parameter on the CRTCMOD compiler command. This maps the malloc() library function to \_C\_TS\_malloc(), its Teraspace storage counterpart. The maximum amount of Teraspace storage that can be allocated by each call to \_C\_TS\_malloc() is 2GB 224, or 2147483424 bytes. If more than 2147483408 bytes are needed on a single request, call \_C\_TS\_malloc64(unsigned long long int);.
  - For more information, see the *ILE Concepts* manual.
- 2. For current statistics on the teraspace storage being used by MI programs in an activation group, call the \_C\_TS\_malloc\_info function. This function returns information including total bytes, allocated bytes and blocks, unallocated bytes and blocks, requested bytes, pad bytes, and overhead bytes. To get more detailed information about the memory structures used by the \_C\_TS\_malloc() and \_C\_TS\_malloc64() functions, call the \_C\_TS\_malloc\_debug function. You can use the information this function returns to identify memory corruption problems.

#### Return Value

The malloc() function returns a pointer to the reserved space. The storage space to which the return value points is suitably aligned for storage of any type of object. The return value is NULL if not enough storage is available, or if *size* was specified as zero.

#### Example that uses malloc()

This example prompts for the number of array entries you want and then reserves enough space in storage for the entries. If malloc() was successful, the example assigns values to the entries and prints out each entry; otherwise, it prints out an error.

```
#include <stdio.h>
#include <stdlib.h>
int main(void)
 long * array;
                /* start of the array */
 long * index; /* index variable */
 int i;
               /* index variable */
                /* number of entries of the array */
 int num;
 printf( "Enter the size of the array\n" );
 scanf( "%i", &num );
 /* allocate num entries */
 if ( (index = array = (long *) malloc( num * sizeof( long ))) != NULL )
   for ( i = 0; i < num; ++i )
                                                              */
                                      /* put values in array
                                      /* using pointer notation */
      *index++ = i;
   for ( i = 0; i < num; ++i )
                                     /* print the array out */
     printf( "array[ %i ] = %i\n", i, array[i] );
 else { /* malloc error */
   perror( "Out of storage" );
   abort();
/******* Output should be similar to: ********
Enter the size of the array
array[0] = 0
array[1] = 1
array[2] = 2
array[3] = 3
array[4] = 4
```

- "calloc() Reserve and Initialize Storage" on page 57
- "free() Release Storage Blocks" on page 118
- "realloc() Change Reserved Storage Block Size" on page 247
- "<stdlib.h>" on page 15

# mblen() — Determine Length of a Multibyte Character

#### **Format**

```
#include <stdlib.h>
int mblen(const char *string, size_t n);
```

#### Language Level: ANSI

Threadsafe: No. Use mbrlen() instead.

#### Description

The mblen() function determines the length in bytes of the multibyte character pointed to by *string*. *n* represents the maximum number of bytes examined.

#### Return Value

If *string* is NULL, the mblen() function returns:

- Non-zero if the active locale allows mixed-byte strings. The function initializes
  the state variable.
- · Zero otherwise.

If *string* is not NULL, mblen() returns:

- Zero if *string* points to the null character.
- The number of bytes comprising the multibyte character.
- -1 if string does not point to a valid multibyte character.

Note: The mblen(), mbtowc(), and wctomb() functions use their own statically allocated storage and are therefore not restartable. However, mbrlen(), mbrtowc(), and wcrtomb() are restartable.

#### Example that uses mblen()

This example uses mblen() and mbtowc() to convert a multibyte character into a single wide character.

```
#include <stdio.h>
#include <stdlib.h>

int length, temp;
char string [6] = "w";
wchar_t arr[6];

int main(void)

{
    /* Initialize internal state variable */
    length = mblen(NULL, MB_CUR_MAX);

    /* Set string to point to a multibyte character */
    length = mblen(string, MB_CUR_MAX);
    temp = mbtowc(arr, string, length);
    arr[1] = L'\0';
    printf("wide character string: %ls\n", arr);
}
```

#### Related Information

- "mbrlen() Determine Length of a Multibyte Character (Restartable)"
- "mbtowc() Convert Multibyte Character to a Wide Character" on page 196
- "mbstowcs() Convert a Multibyte String to a Wide Character String" on page 192
- "strlen() Determine String Length" on page 358
- "wcslen() Calculate Length of Wide-Character String" on page 440
- "wctomb() Convert Wide Character to Multibyte Character" on page 469
- "<stdlib.h>" on page 15

# mbrlen() — Determine Length of a Multibyte Character (Restartable)

#### **Format**

```
#include <wchar.h>
size_t mbrlen (const char *s, size_t n, mbstate_t *ps);
```

Language Level: ANSI

#### Description

This function is the restartable version of mblen().

The mbrlen() function determines the length of a multibyte character.

*n* is the number of bytes (at most) of the multibyte string to examine.

This function differs from its corresponding internal-state multibyte character function in that it has an extra parameter, ps of type pointer to mbstate\_t that points to an object that can completely describe the current conversion state of the associated multibyte character sequence. If ps is a NULL pointer, mbrlen() behaves like mblen().

mbrlen() is a restartable version of mblen(). In other words, shift-state information is passed as one of the arguments (ps represents the initial shift) and is updated on exit. With mbrlen(), you can switch from one multibyte string to another, provided that you have kept the shift-state information.

This function is affected by the LC\_CTYPE of the current locale.

Note: This function is not available when you specify LOCALETYPE(\*CLD) on the compilation command.

#### Return Value

If s is a null pointer and if the active locale allows mixed-byte strings, the mbrlen() function returns nonzero. If s is a null pointer and if the active locale does not allow mixed-byte strings, zero will be returned.

If *s* is not a null pointer, the mbrlen() function returns one of the following:

If *s* is a NULL string (*s* points to the NULL character).

#### positive

If the next n or fewer bytes comprise a valid multibyte character. The value returned is the number of bytes that comprise the multibyte character.

#### (size t)-1

If *s* does not point to a valid multibyte character.

#### $(size_t)-2$

If the next *n* or fewer bytes contribute to an incomplete but potentially valid character and all *n* bytes have been processed

#### Example that uses mbrlen()

```
/* This program is compiled with LOCALETYPE(*LOCALE) and
/* SYSIFCOPT(*IFSIO)
#include <stdio.h>
#include <stdlib.h>
#include <locale.h>
#include <wchar.h>
#include <errno.h>
#define LOCNAME
                     "qsys.lib/JA JP.locale"
#define LOCNAME_EN "qsys.lib/EN_US.locale"
```

1

```
int main(void)
    int length, sl = 0;
    char string[10];
   mbstate t ps = 0;
   memset(string, '\0', 10);
    string[0] = 0xC1;
    string[1] = 0x0E;
    string[2] = 0x41;
    string[3] = 0x71;
    string[4] = 0x41;
    string[5] = 0x72;
    string[6] = 0x0F;
    string[7] = 0xC2;
    /* In this first example we will find the length of
    /* of a multibyte character when the CCSID of locale
    /* associated with LC_CTYPE is 37.
    /* For single byte cases the state will always
                                                              */
    /* remain in the initial state 0
    if (setlocale(LC ALL, LOCNAME EN) == NULL)
        printf("setlocale failed.\n");
    length = mbrlen(string, MB CUR MAX, &ps);
    /st In this case length is 1, which is always the case for st/
    /* single byte CCSID */
    printf("length = %d, state = %d\n\n", length, ps);
    printf("MB CUR MAX: %d\n\n", MB CUR MAX);
    /* Now let's try a multibyte example. We first must set the */
    /* locale to a multibyte locale. We choose a locale with
    /* CCSID 5026 */
    if (setlocale(LC_ALL, LOCNAME) == NULL)
        printf("setlocale failed.\n");
    length = mbrlen(string, MB CUR MAX, &ps);
    /* The first is single byte so length is 1 and
    /* the state is still the initial state 0
    printf("length = %d, state = %d\n\n", length, ps);
    printf("MB CUR MAX: %d\n\n", MB CUR MAX);
    s1 += length;
    length = mbrlen(&string[s1], MB_CUR_MAX, &ps);
    /* The next character is a mixed byte. Length is 3 to
    /* account for the shiftout 0x0e. State is
    /* changed to double byte state.
    printf("length = %d, state = %d\n\n", length, ps);
    sl += length;
   length = mbrlen(&string[s1], MB CUR MAX, &ps);
   /* The next character is also a double byte character.
   /* The state is changed to initial state since this was
                                                              */
   /* the last double byte character. Length is 3 to
                                                              */
   /* account for the ending 0x0f shiftin.
   printf("length = %d, state = %d\n\n", length, ps);
```

- "mblen() Determine Length of a Multibyte Character" on page 182
- "mbtowc() Convert Multibyte Character to a Wide Character" on page 196
- "mbrtowc() Convert a Multibyte Character to a Wide Character (Restartable)"
- "mbsrtowcs() Convert a Multibyte String to a Wide Character String (Restartable)" on page 191
- "setlocale() Set Locale" on page 322
- "wcrtomb() Convert a Wide Character to a Multibyte Character (Restartable)" on page 425
- "wcsrtombs() Convert Wide Character String to Multibyte String (Restartable)" on page 451
- "<locale.h>" on page 7
- "<wchar.h>" on page 17

# mbrtowc() — Convert a Multibyte Character to a Wide Character (Restartable)

#### **Format**

```
#include <wchar.h>
size_t mbrtowc (wchar_t *pwc, const char *s, size_t n, mbstate_t *ps);
```

Language Level: ANSI

Threadsafe:: Yes, if ps is not NULL

#### Description

This function is the restartable version of the mbtowc() function.

If s is a null pointer, the mbrtowc() function determines the number of bytes necessary to enter the initial shift state (zero if encodings are not state-dependent or if the initial conversion state is described). In this situation, the value of the pwc parameter will be ignored and the resulting shift state described will be the initial conversion state.

If s is not a null pointer, the mbrtowc () function determines the number of bytes that are in the multibyte character (and any leading shift sequences) pointed to by s, produces the value of the corresponding multibyte character and if pwc is not a null pointer, stores that value in the object pointed to by pwc. If the corresponding multibyte character is the null wide character, the resulting state will be reset to the initial conversion state.

This function differs from its corresponding internal-state multibyte character function in that it has an extra parameter, ps of type pointer to mbstate\_t that points to an object that can completely describe the current conversion state of the associated multibyte character sequence. If ps is NULL, this function uses an internal static variable for the state.

At most, *n* bytes of the multibyte string are examined.

Note: This function is not available when you specify LOCALETYPE(\*CLD) on the compilation command.

#### Return Value

Ι

I

 If s is a null pointer, the mbrtowc() function returns the number of bytes necessary to enter the initial shift state. The value returned must be less than the MB\_CUR\_MAX macro.

If a conversion error occurs, errno may be set to ECONVERT.

If *s* is not a null pointer, the mbrtowc() function returns one of the following:

If the next n or fewer bytes form the multibyte character that corresponds to the null wide character.

#### positive

If the next n or fewer bytes form a valid multibyte character. The value returned is the number of bytes that constitute the multibyte character.

#### $(size_t)-2$

If the next *n* bytes form an incomplete (but potentially valid) multibyte character, and all n bytes have been processed. It is unspecified whether this can occur when the value of n is less than the value of the MB\_CUR\_MAX macro.

#### $(size_t)-1$

If an encoding error occurs (when the next n or fewer bytes do not form a complete and correct multibyte character). The value of the macro EILSEQ is stored in errno, but the conversion state is unchanged.

Note: When a -2 value is returned, the string could contain redundant shift-out and shift-in characters or a partial UTF-8 character. To continue processing the multibyte string, increment the pointer by the value n, and call mbrtowc() again.

#### Example that uses mbrtowc()

```
/* This program is compiled with LOCALETYPE(*LOCALE) and
/* SYSIFCOPT(*IFSIO)
#include <stdio.h>
#include <stdlib.h>
#include <locale.h>
#include <wchar.h>
#include <errno.h>
#define LOCNAME
                     "/qsys.lib/JA JP.locale"
#define LOCNAME EN "/qsys.lib/EN US.locale"
int main(void)
    int length, sl = 0;
   char string[10];
   wchar t buffer[10];
   mbstate\_t ps = 0;
   memset(\overline{\text{string}}, '\0', 10);
    string[0] = 0xC1;
    string[1] = 0x0E;
    string[2] = 0x41;
   string[3] = 0x71;
    string[4] = 0x41;
   string[5] = 0x72;
    string[6] = 0x0F;
    string[7] = 0xC2;
    /* In this first example we will convert
   /* a multibyte character when the CCSID of locale
   /* associated with LC CTYPE is 37.
   /* For single byte cases the state will always
    /* remain in the initial state 0
    if (setlocale(LC ALL, LOCNAME EN) == NULL)
        printf("setlocale failed.\n");
    length = mbrtowc(buffer, string, MB_CUR_MAX, &ps);
    /* In this case length is 1, and C1 is converted 0x00C1
    printf("length = %d, state = %d\n\n", length, ps);
    printf("MB CUR MAX: %d\n\n", MB CUR MAX);
    /* Now lets try a multibyte example. We first must set the */
    /* locale to a multibyte locale. We choose a locale with
    /* CCSID 5026 */
    if (setlocale(LC ALL, LOCNAME) == NULL)
       printf("setlocale failed.\n");
   length = mbrtowc(buffer, string, MB_CUR_MAX, &ps);
    /* The first is single byte so length is 1 and
    /* the state is still the initial state 0. C1 is converted*/
    /* to 0x00C1
   printf("length = %d, state = %d\n\n", length, ps);
   printf("MB_CUR_MAX: %d\n\n", MB_CUR_MAX);
    sl += length;
   length = mbrtowc(&buffer[1], &string[s1], MB CUR MAX, &ps);
    /* The next character is a mixed byte. Length is 3 to
                                                                */
    /* account for the shiftout 0x0e. State is
    /* changed to double byte state. 0x4171 is copied into
   /* the buffer
```

```
printf("length = %d, state = %d\n\n", length, ps);
    sl += length;
   length = mbrtowc(&buffer[2], &string[s1], MB CUR MAX, &ps);
    /* The next character is also a double byte character.
                                                              */
    /* The state is changed to initial state since this was
                                                             */
    /* the last double byte character. Length is 3 to
    /* account for the ending 0x0f shiftin. 0x4172 is copied */
    /* into the buffer. */
    printf("length = %d, state = %d\n\n", length, ps);
    sl += length;
   length = mbrtowc(&buffer[3], &string[s1], MB CUR MAX, &ps);
   /* The next character is single byte so length is 1 and
    /* state remains in initial state. 0xC2 is converted to
    /* 0x00C2. The buffer now has the value:
    /* 0x00C14171417200C2
                                                               */
    printf("length = %d, state = %d\n\n", length, ps);
/* The output should look like this:
length = 1, state = 0
MB CUR MAX: 1
length = 1, state = 0
MB CUR MAX: 4
length = 3, state = 2
length = 3, state = 0
length = 1, state = 0
                                   */
```

- "mblen() Determine Length of a Multibyte Character" on page 182
- "mbrlen() Determine Length of a Multibyte Character (Restartable)" on page 183
- "mbsrtowcs() Convert a Multibyte String to a Wide Character String (Restartable)" on page 191
- "setlocale() Set Locale" on page 322
- "wcrtomb() Convert a Wide Character to a Multibyte Character (Restartable)" on page 425
- "wcsrtombs() Convert Wide Character String to Multibyte String (Restartable)" on page 451
- "<locale.h>" on page 7
- "<wchar.h>" on page 17

# mbsinit() — Test State Object for Initial State

#### **Format**

```
#include <wchar.h>
int mbsinit (const mbstate_t *ps);
```

Language Level: ANSI

Threadsafe: Yes

#### Description

If *ps* is not a null pointer, the mbsinit() function specifies whether the pointed to *mbstate\_t* object describes an initial conversion state.

**Note:** This function is not available when you specify LOCALETYPE(\*CLD) on the compilation command.

#### Return Value

The mbsinit() function returns nonzero if *ps* is a null pointer or if the pointed to object describes an initial conversion state. Otherwise, it returns zero.

#### Example that uses mbsinit()

This example checks the conversion state to see if it is the initial state.

```
#include <stdio.h>
#include <wchar.h>
#include <stdlib.h>

main()
{
    char          *string = "ABC";
    mbstate_t state = 0;
    wchar_t    wc;
    int    rc;

    rc = mbrtowc(&wc, string, MB_CUR_MAX, &state);
    if (mbsinit(&state))
        printf("In initial conversion state\n");
}
```

#### **Related Information**

- "mbrlen() Determine Length of a Multibyte Character (Restartable)" on page 183
- "mbrtowc() Convert a Multibyte Character to a Wide Character (Restartable)" on page 186
- "mbsrtowcs() Convert a Multibyte String to a Wide Character String (Restartable)" on page 191
- "setlocale() Set Locale" on page 322
- "wcrtomb() Convert a Wide Character to a Multibyte Character (Restartable)" on page 425
- "wcsrtombs() Convert Wide Character String to Multibyte String (Restartable)" on page 451
- "<locale.h>" on page 7

# mbsrtowcs() — Convert a Multibyte String to a Wide Character String (Restartable)

#### **Format**

Language Level: ANSI

Threadsafe: Yes, if ps is not NULL.

#### Description

1

1

This function is the restartable version of mbstowcs().

The mbsrtowcs() function converts a sequence of multibyte characters that begins in the conversion state described by *ps* from the array indirectly pointed to by *src* into a sequence of corresponding wide characters. It then stores the converted characters into the array pointed to by *dst*.

Conversion continues up to and including an ending null character, which is also stored. Conversion will stop earlier in two cases: when a sequence of bytes are reached that do not form a valid multibyte character, or (if *dst* is not a null pointer) when *len* wide characters have been stored into the array pointed to by *dst*. Each conversion takes place as if by a call to mbrtowc() function.

If *dst* is not a null pointer, the pointer object pointed to by *src* will be assigned either a null pointer (if conversion stopped due to reaching an ending null character) or the address just past the last multibyte character converted. If conversion stopped due to reaching an ending null character, the initial conversion state is described.

The behavior of mbsrtowcs() is affected by the LC\_CTYPE category of the current locale.

**Note:** This function is not available when you specify LOCALETYPE(\*CLD) on the compilation command.

#### Return Value

If the input string does not begin with a valid multibyte character, an encoding error occurs, the mbsrtowcs() function stores the value of the macro EILSEQ in errno, and returns (size\_t) -1, but the conversion state will be unchanged. Otherwise, it returns the number of multibyte characters successfully converted, which is the same as the number of array elements modified when *dst* is not a null pointer.

If a conversion error occurs, errno may be set to ECONVERT.

Example that uses mbsrtowcs()

```
#include <stdio.h>
#include <stdlib.h>
#include <wchar.h>
#include <locale.h>
#define SIZE 10
int main(void)
             mbs1[] = "abc";
  char
               mbs2[] = "\x81\x41" "m" "\x81\x42";
  char
  const char *pmbs1 = mbs1;
  const char *pmbs2 = mbs2;
  mbstate t ss1 = 0;
  mbstate_t ss2 = 0;
  wchar t
             wcs1[SIZE], wcs2[SIZE];
  if (NULL == setlocale(LC ALL, "/qsys.lib/locale.lib/ja jp939.locale"))
     printf("setlocale failed.\n");
     exit(EXIT FAILURE);
  mbsrtowcs(wcs1, &pmbs1, SIZE, &ss1);
  mbsrtowcs(wcs2, &pmbs2, SIZE, &ss2);
  printf("The first wide character string is %ls.\n", wcs1);
  printf("The second wide character string is %1s.\n", wcs2);
  return 0;
  /***************
     The output should be similar to:
     The first wide character string is abc.
     The second wide character string is Am B.
   ************************************
```

Also, see the examples for "mbrtowc() — Convert a Multibyte Character to a Wide Character (Restartable)" on page 186.

#### **Related Information**

- "mblen() Determine Length of a Multibyte Character" on page 182
- "mbrlen() Determine Length of a Multibyte Character (Restartable)" on page
- "mbrtowc() Convert a Multibyte Character to a Wide Character (Restartable)" on page 186
- "mbstowcs() Convert a Multibyte String to a Wide Character String"
- "setlocale() Set Locale" on page 322
- "wcrtomb() Convert a Wide Character to a Multibyte Character (Restartable)" on page 425
- "wcsrtombs() Convert Wide Character String to Multibyte String (Restartable)" on page 451
- "<locale.h>" on page 7
- "<wchar.h>" on page 17

# mbstowcs() — Convert a Multibyte String to a Wide Character String

**Format** 

```
#include <stdlib.h>
size t mbstowcs(wchar t *pwc, const char *string, size t n);
```

Language Level: ANSI

Threadsafe: Yes.

#### Description

The mbstowcs() function determines the length of the sequence of the multibyte characters pointed to by string. It then converts the multibyte character string that begins in the initial shift state into a wide character string, and stores the wide characters into the buffer that is pointed to by pwc. A maximum of n wide characters are written.

The behavior of this function is affected by the LC\_CTYPE category of the current locale. If the program is compiled with LOCALETYPE(\*LOCALE), and the CCSID that is associated with locale is single-byte, all the multibyte characters are assumed to be single-byte, and are converted to wide characters like this: 0xC1 is converted to 0x00C1. If CCSID of the locale is a multibyte CCSID, then if the multibyte character is a single-byte character, it is converted as is above. If the multibyte character is a double-byte character, (characters between shiftout 0x0e and shiftin 0x0f), the double-byte characters are copied directly, stripping off the shiftout and shiftin characters. For example, 0x0e41710f is converted to 0x4171.

If the program is compiled using LOCALETYPE(\*LOCALEUCS2) or LOCALETYPE(\*LOCALEUTF), the multibyte character string is converted from the CCSID of the locale to UNICODE (13488) or UTF32 (1232) as if iconv() were called.

#### Return Value

I

1

1

The mbstowcs() function returns the number of wide characters generated, not including any ending null wide characters. If a multibyte character that is not valid is encountered, the function returns (size\_t)-1.

If a conversion error occurs, errno may be set to ECONVERT.

Examples that use mbstowcs()

```
/* This program is compiled with LOCALETYPE(*LOCALEUCS2) and
/* SYSIFCOPT(*IFSIO)
#include
          <stdio.h>
#include <stdlib.h>
#include <locale.h>
#include <wchar.h>
#include <errno.h>
#define LOCNAME
                    "qsys.lib/JA JP.locale"
#define LOCNAME EN "qsys.lib/EN US.locale"
int main(void)
    int length, sl = 0;
    char string[10];
    char string2[] = "ABC";
    wchar t buffer[10];
   memset(string, '\0', 10);
    string[0] = 0xC1;
    string[1] = 0x0E;
    string[2] = 0x41;
    string[3] = 0x71;
    string[4] = 0x41;
    string[5] = 0x72;
    string[6] = 0x0F;
    string[7] = 0xC2;
    /* In this first example we will convert
    /* a multibyte character when the CCSID of locale
    /* associated with LC_CTYPE is 37.
    if (setlocale(LC ALL, LOCNAME EN) == NULL)
        printf("setlocale failed.\n");
    length = mbstowcs(buffer, string2, 10);
    /* In this case length ABC is converted to UNICODE ABC
    /* or 0x004100420043. Length will be 3.
    printf("length = %d\n\n", length);
    /* Now lets try a multibyte example. We first must set the */
    /* locale to a multibyte locale. We choose a locale with
    /* CCSID 5026 */
    if (setlocale(LC ALL, LOCNAME) == NULL)
        printf("setlocale failed.\n");
    length = mbstowcs(buffer, string, 10);
    /* The buffer now has the value:
    /* 0x004103A103A30042
                                 length is 4
    printf("length = %d\n\n", length);
/* The output should look like this:
length = 3
length = 4
                                   */
```

```
/* This program is compiled with LOCALETYPE(*LOCALE) and
/* SYSIFCOPT(*IFSIO)
#include <stdio.h>
#include <stdlib.h>
#include <locale.h>
#include <wchar.h>
#include <errno.h>
#define LOCNAME
                     "qsys.lib/JA JP.locale"
#define LOCNAME EN "qsys.lib/EN US.locale"
int main(void)
    int length, sl = 0;
    char string[10];
    char string2[] = "ABC";
   wchar t buffer[10];
   memset(string, '\0', 10);
    string[0] = 0xC1;
    string[1] = 0x0E;
   string[2] = 0x41;
   string[3] = 0x71;
   string[4] = 0x41;
   string[5] = 0x72;
    string[6] = 0x0F;
   string[7] = 0xC2;
    /* In this first example we will convert
    /* a multibyte character when the CCSID of locale
    /* associated with LC_CTYPE is 37.
    if (setlocale(LC ALL, LOCNAME EN) == NULL)
        printf("setlocale failed.\n");
    length = mbstowcs(buffer, string2, 10);
    /* In this case length ABC is converted to
    /* 0x00C100C200C3. Length will be 3.
    printf("length = %d\n\n", length);
    /* Now lets try a multibyte example. We first must set the *
    /* locale to a multibyte locale. We choose a locale with
    /* CCSID 5026 */
    if (setlocale(LC_ALL, LOCNAME) == NULL)
        printf("setlocale failed.\n");
   length = mbstowcs(buffer, string, 10);
    /* The buffer now has the value:
    /* 0x00C14171417200C2
                                 length is 4
    printf("length = %d\n\n", length);
}
/* The output should look like this:
length = 3
length = 4
                                   */
```

• "mblen() — Determine Length of a Multibyte Character" on page 182

- "mbtowc() Convert Multibyte Character to a Wide Character"
- "setlocale() Set Locale" on page 322
- "wcslen() Calculate Length of Wide-Character String" on page 440
- "wcstombs() Convert Wide-Character String to Multibyte String" on page 460
- "<locale.h>" on page 7
- "<stdlib.h>" on page 15
- "<wchar.h>" on page 17

# mbtowc() — Convert Multibyte Character to a Wide Character

#### **Format**

```
#include <stdlib.h>
int mbtowc(wchar t *pwc, const char *string, size t n);
```

Language Level: ANSI

Threadsafe: No. Use mbrtowc() instead.

#### Description

The mbtowc() function first determines the length of the multibyte character pointed to by string. It then converts the multibyte character to a wide character as described in mbstowcs. A maximum of n bytes are examined.

The behavior of this function is affected by the LC\_CTYPE category of the current locale.

#### Return Value

If *string* is NULL, the mbtowc() function returns:

- · Nonzero when the active locale is mixed byte. The function initializes the state variable.
- 0 otherwise.

If *string* is not NULL, the mbtowc() function returns:

- 0 if string points to the null character
- The number of bytes comprising the converted multibyte character
- -1 if *string* does not point to a valid multibyte character.

If a conversion error occurs, errno may be set to ECONVERT.

#### Example that uses mbtowc()

This example uses the mblen() and mbtowc() functions to convert a multibyte character into a single wide character.

```
#include <stdio.h>
#include <stdlib.h>
#define LOCNAME "qsys.lib/mylib.lib/ja_jp959.locale"
/*Locale created from source JA JP and CCSID 939 */
int length, temp;
char string [] = "\x0e\x41\x71\x0f";
wchar_t arr[6];
int main(void)
   /* initialize internal state variable */
   temp = mbtowc(arr, NULL, 0);
   setlocale (LC ALL, LOCNAME);
   /* Set string to point to a multibyte character. */
   length = mblen(string, MB_CUR_MAX);
   temp = mbtowc(arr,string,length);
   arr[1] = L' \setminus 0';
   printf("wide character string: %ls",arr);
}
```

- "mblen() Determine Length of a Multibyte Character" on page 182
- "mbstowcs() Convert a Multibyte String to a Wide Character String" on page 192
- "wcslen() Calculate Length of Wide-Character String" on page 440
- "wctomb() Convert Wide Character to Multibyte Character" on page 469
- "<stdlib.h>" on page 15

# memchr() — Search Buffer

#### **Format**

```
#include <string.h>
void *memchr(const void *buf, int c, size_t count);
```

#### Language Level: ANSI

Threadsafe: Yes.

#### Description

The memchr() function searches the first *count* bytes of *buf* for the first occurrence of c converted to an unsigned character. The search continues until it finds c or examines *count* bytes.

#### Return Value

The memchr() function returns a pointer to the location of c in buf. It returns NULL if c is not within the first c of buf.

#### Example that uses memchr()

This example finds the first occurrence of "x" in the string that you provide. If it is found, the string that starts with that character is printed.

```
#include <stdio.h>
#include <string.h>
int main(int argc, char ** argv)
 char * result;
 if ( argc != 2 )
   printf( "Usage: %s string\n", argv[0] );
   if ((result = (char *) memchr( argv[1], 'x', strlen(argv[1])) ) != NULL)
     printf( "The string starting with x is s\n", result );
     printf( "The letter x cannot be found in the string\n");
/******* Output should be similar to: ********
The string starting with x is xing
*/
```

- "memcmp() Compare Buffers"
- "memcpy() Copy Bytes" on page 199
- "memmove() Copy Bytes" on page 202
- "wmemchr() —Locate Wide Character in Wide-Character Buffer" on page 476
- "memset() Set Bytes to Value" on page 203
- "strchr() Search for Character" on page 342
- "<string.h>" on page 16

# memcmp() — Compare Buffers

#### **Format**

```
#include <string.h>
int memcmp(const void *buf1, const void *buf2, size_t count);
```

#### Language Level: ANSI

Threadsafe: Yes.

#### Description

The memcmp() function compares the first *count* bytes of *buf1* and *buf2*.

#### Return Value

The memcmp() function returns a value indicating the relationship between the two buffers as follows:

Value	Meaning
Less than 0	buf1 less than buf2
0	buf1 identical to buf2
Greater than 0	buf1 greater than buf2

#### Example that uses memcmp()

This example compares first and second arguments passed to main() to determine which, if either, is greater.

```
#include <stdio.h>
#include <string.h>
int main(int argc, char ** argv)
 int len;
 int result;
 if ( argc != 3 )
    printf( "Usage: %s string1 string2\n", argv[0] );
 else
    /* Determine the length to be used for comparison */
    if (strlen( argv[1] ) < strlen( argv[2] ))</pre>
     len = strlen( argv[1] );
     len = strlen( argv[2] );
    result = memcmp( argv[1], argv[2], len );
    printf( "When the first %i characters are compared,\n", len );
    if (result == 0)
     printf( "\"s\" is identical to \"s\"\n", argv[1], argv[2] );
    else if ( result < 0 )
     printf( "\"%s\" is less than \"%s\"\n", argv[1], argv[2]);
     printf( "\"s\" is greater than \"s\"\n", argv[1], argv[2] );
firststring and secondstring,
******
                                                ********
******
                   output should be:
                                                ******
When the first 11 characters are compared,
"firststring" is less than "secondstring"
```

#### Related Information

- "memchr() Search Buffer" on page 197
- "memcpy() Copy Bytes"
- "wmemcmp() —Compare Wide-Character Buffers" on page 477
- "memmove() Copy Bytes" on page 202
- "memset() Set Bytes to Value" on page 203
- "strcmp() Compare Strings" on page 343
- "<string.h>" on page 16

# memcpy() — Copy Bytes

#### **Format**

```
#include <string.h>
void *memcpy(void *dest, const void *src, size_t count);
```

#### Language Level: ANSI

#### Threadsafe: Yes.

#### Description

The memcpy() function copies *count* bytes of *src* to *dest*. The behavior is undefined if copying takes place between objects that overlap. The memmove() function allows copying between objects that may overlap.

#### Return Value

The memcpy() function returns a pointer to *dest*.

#### Example that uses memcpy()

This example copies the contents of source to target.

#### **Related Information**

- "memchr() Search Buffer" on page 197
- "memcmp() Compare Buffers" on page 198
- "wmemcpy() —Copy Wide-Character Buffer" on page 478
- "memmove() Copy Bytes" on page 202
- "memset() Set Bytes to Value" on page 203
- "strcpy() Copy Strings" on page 347
- "<string.h>" on page 16

# memicmp() - Compare Bytes

#### **Format**

```
#include <string.h> // also in <memory.h>
int memicmp(void *buf1, void *buf2, unsigned int cnt);
```

**Note:** The memicmp function is available for C++ programs. It is available for C only when the program defines the \_\_cplusplus\_strings\_ macro.

#### Language Level: Extension

#### Threadsafe: Yes.

#### Description

The memicmp function compares the first *cnt* bytes of *buf1* and *buf2* without regard to the case of letters in the two buffers. The function converts all uppercase characters into lowercase and then performs the comparison.

#### Return Value

The return value of memicmp indicates the result as follows:

Value	Meaning
Less than 0	buf1 less than buf2
0	buf1 identical to buf2
Greater than 0	buf1 greater than buf2

#### Example that uses memicmp()

This example copies two strings that each contain a substring of 29 characters that are the same except for case. The example then compares the first 29 bytes without regard to case.

```
#include <stdio.h>
#include <string.h>
char first[100],second[100];
int main(void)
    int result;
    strcpy(first, "Those Who Will Not Learn From History");
strcpy(second, "THOSE WHO WILL NOT LEARN FROM their mistakes");
    printf("Comparing the first 29 characters of two strings.\n");
    result = memicmp(first, second, 29);
    printf("The first 29 characters of String 1 are ");
    if (result < 0)
       printf("less than String 2.\n");
    else
       if (0 == result)
           printf("equal to String 2.\n");
           printf("greater than String 2.\n");
    return 0;
}
```

#### The output should be:

```
Comparing the first 29 characters of two strings.
The first 29 characters of String 1 are equal to String 2
```

#### **Related Information:**

- "memchr() Search Buffer" on page 197
- "memcmp() Compare Buffers" on page 198
- "memcpy() Copy Bytes" on page 199
- "memmove() Copy Bytes" on page 202
- "memset() Set Bytes to Value" on page 203
- "strcmp() Compare Strings" on page 343
- "strcmpi() Compare Strings Without Case Sensitivity" on page 345
- "stricmp() Compare Strings without Case Sensitivity" on page 357

- "strnicmp Compare Substrings Without Case Sensitivity" on page 365
- "<string.h>" on page 16

# memmove() — Copy Bytes

#### **Format**

```
#include <string.h>
void *memmove(void *dest, const void *src, size t count);
```

Language Level: ANSI

Threadsafe: Yes.

#### Description

The memmove() function copies *count* bytes of *src* to *dest*. This function allows copying between objects that may overlap as if src is first copied into a temporary array.

#### Return Value

The memmove() function returns a pointer to dest.

#### Example that uses memmove()

This example copies the word "shiny" from position target + 2 to position target + 8.

```
#include <string.h>
#include <stdio.h>
#define SIZE
              21
char target[SIZE] = "a shiny white sphere";
int main( void )
 char * p = target + 8; /* p points at the starting character
                      of the word we want to replace */
 char * source = target + 2; /* start of "shiny" */
 printf( "Before memmove, target is \"%s\"\n", target );
 memmove( p, source, 5 );
 printf( "After memmove, target becomes \"%s\"\n", target );
Before memmove, target is "a shiny white sphere"
After memmove, target becomes "a shiny shiny sphere"
```

#### **Related Information**

- "memchr() Search Buffer" on page 197
- "memcmp() Compare Buffers" on page 198
- "wmemmove() Copy Wide-Character Buffer" on page 479
- "memcpy() Copy Bytes" on page 199
- "memset() Set Bytes to Value" on page 203

- "strcpy() Copy Strings" on page 347
- "<string.h>" on page 16

# memset() — Set Bytes to Value

#### **Format**

```
#include <string.h>
void *memset(void *dest, int c, size_t count);
```

Language Level: ANSI

Threadsafe: Yes.

#### Description

The memset() function sets the first *count* bytes of *dest* to the value *c*. The value of *c* is converted to an unsigned character.

#### Return Value

The memset() function returns a pointer to dest.

#### Example that uses memset()

This example sets 10 bytes of the buffer to A and the next 10 bytes to B.

#### **Related Information**

- "memchr() Search Buffer" on page 197
- "memcmp() Compare Buffers" on page 198
- "memcpy() Copy Bytes" on page 199
- "memmove() Copy Bytes" on page 202
- "wmemset() Set Wide Character Buffer to a Value" on page 480
- "<string.h>" on page 16

# mktime() — Convert Local Time

#### **Format**

#include <time.h> time t mktime(struct tm \*time);

Language Level: ANSI

Threadsafe: Yes.

#### Description

The mktime() function converts a stored tm structure (assume to be in job local time) pointed to by time, into a time\_t structure suitable for use with other time functions. After the conversion, the time\_t structure will be considered Universal Coordinate Time (UTC). For this conversion, mktime() checks the current locale setting for local time zone and Daylight Savings Time (DST). If these values are not set in the current locale, mktime() gets the local time zone and Daylight Saving Time settings from the current job. If the DST is set in the locale but the time zone information is not, the DST information in the locale is ignored. mktime() then uses the current time zone information to determine UTC.

The values of some structure elements pointed to by time are not restricted to the ranges shown for gmtime().

The values of tm\_wday and tm\_yday passed to mktime() are ignored and are assigned their correct values on return.

#### Return Value

The mktime() function returns Universal Coordinate Time (UTC) having type time\_t. The value (time\_t)(-1) is returned if the Universal Coordinate Time cannot be represented.

#### Example that uses mktime()

This example prints the day of the week that is 40 days and 16 hours from the current date.

```
#include <stdio.h>
#include <time.h>
char *wday[] = { "Sunday", "Monday", "Tuesday", "Wednesday",
                "Thursday", "Friday", "Saturday" };
int main(void)
 time_t t1, t3;
 struct tm *t2;
 t1 = time(NULL);
 t2 = localtime(&t1);
 t2 -> tm mday += 40;
 t2 -> tm hour += 16;
 t3 = mktime(t2);
 printf("40 days and 16 hours from now, it will be a s \in n",
         wday[t2 -> tm wday]);
/******* Output should be similar to: ********
40 days and 16 hours from now, it will be a Sunday
```

- "asctime() Convert Time to Character String" on page 41
- "asctime\_r() Convert Time to Character String (Restartable)" on page 43
- "ctime() Convert Time to Character String" on page 68
- "ctime\_r() Convert Time to Character String (Restartable)" on page 69
- "gmtime() Convert Time" on page 151
- "gmtime\_r() Convert Time (Restartable)" on page 153
- "localtime() Convert Time" on page 173
- "localtime\_r() Convert Time (Restartable)" on page 174
- "time() Determine Current Time" on page 391
- "<time.h>" on page 16

# modf() — Separate Floating-Point Value

#### **Format**

```
#include <math.h>
double modf(double x, double *intptr);
```

Language Level: ANSI

Threadsafe: Yes.

## Description

The modf() function breaks down the floating-point value x into fractional and integral parts. The signed fractional portion of x is returned. The integer portion is stored as a double value pointed to by *intptr*. Both the fractional and integral parts are given the same sign as x.

## Return Value

The modf() function returns the signed fractional portion of x.

# Example that uses modf()

This example breaks the floating-point number –14.876 into its fractional and integral components.

#### **Related Information**

- "fmod() Calculate Floating-Point Remainder" on page 99
- "frexp() Separate Floating-Point Value" on page 122
- "ldexp() Multiply by a Power of Two" on page 166
- "<math.h>" on page 7

# nl\_langinfo() —Retrieve Locale Information

#### **Format**

```
#include <langinfo.h>
#include <nl_types.h>
char *nl langinfo(nl item item);
```

Language Level: XPG4

Threadsafe: No.

# Description

The nl\_langinfo() function retrieves from the current locale the string that describes the requested information specified by *item*.

The retrieval of the following information from the current locale is supported:

Item	Explanation	
CODESET	CCSID of locale in character form	
D_T_FMT	string for formatting date and time	
D_FMT	date format string	
T_FMT	time format string	
T_FMT_AMPM	a.m. or p.m. time format string	

AM_STR	Ante Meridian affix	
PM_STR	Post Meridian affix	
DAY_1	name of the first day of the week (for example, Sunday)	
DAY_2	name of the second day of the week (for example, Monday)	
DAY_3	name of the third day of the week (for example, Tuesday)	
DAY_4	name of the fourth day of the week (for example, Wednesday)	
DAY_5	name of the fifth day of the week (for example, Thursday)	
DAY_6	name of the sixth day of the week (for example, Friday)	
DAY_7	name of the seventh day of the week (for example, Saturday)	
ABDAY_1	abbreviated name of the first day of the week	
ABDAY_2	abbreviated name of the second day of the week	
ABDAY_3	abbreviated name of the third day of the week	
ABDAY_4	abbreviated name of the fourth day of the week	
ABDAY_5	abbreviated name of the fifth day of the week	
ABDAY_6	abbreviated name of the sixth day of the week	
ABDAY_7	abbreviated name of the seventh day of the week	
MON_1	name of the first month of the year	
MON_2	name of the second month of the year	
MON_3	name of the third month of the year	
MON_4	name of the fourth month of the year	
MON_5	name of the fifth month of the year	
MON_6	name of the sixth month of the year	
MON_7	name of the seventh month of the year	
MON_8	name of the eighth month of the year	
MON_9	name of the ninth month of the year	
MON_10	name of the tenth month of the year	
MON_11	name of the eleventh month of the year	
MON_12	name of the twelfth month of the year	
ABMON_1	abbreviated name of the first month of the year	
ABMON_2	abbreviated name of the second month of the year	
ABMON_3		
	abbreviated name of the third month of the year	
ABMON_4	abbreviated name of the fourth month of the year	
ABMON_5	abbreviated name of the fifth month of the year	
ABMON_6	abbreviated name of the sixth month of the year	
ABMON_7	abbreviated name of the seventh month of the year	
ABMON_8	abbreviated name of the eighth month of the year	
ABMON_9	abbreviated name of the ninth month of the year	
ABMON_10	abbreviated name of the tenth month of the year	
ABMON_11	abbreviated name of the eleventh month of the year	
ABMON_12	abbreviated name of the twelfth month of the year	
ERA D. FLOT	era description segments	
ERA_D_FMT	era date format string	

ERA_D_T_FMT	era date and time format string	
ERA_T_FMT	era time format string	
ALT_DIGITS	alternative symbols for digits	
RADIXCHAR	radix character	
THOUSEP	separator for thousands	
YESEXPR	affirmative response expression	
NOEXPR	negative response expression	
YESSTR	affirmative response for yes/no queries	
NOSTR	negative response for yes/no queries	
CRNCYSTR	currency symbol, preceded by '-' if the symbol should appear before the value, '+' if the symbol should appear after the value, or '.' if the symbol should replace the radix character	

#### Returned Value

The nl\_langinfo() function returns a pointer to a null-ended string containing information concerning the active language or cultural area. The active language or cultural area is determined by the most recent setlocale() call. The array pointed to by the returned value is modified by subsequent calls to the function. The array should not be changed by the user's program.

If the item is not valid, the function returns a pointer to an empty string.

# Example that uses nl langinfo()

This example retrieves the name of the codeset using the nl langinfo() function.

```
#include <langinfo.h>
#include <locale.h>
#include <nl types.h>
#include <stdio.h>
int main(void)
  printf("Current codeset is %s\n", nl_langinfo(CODESET));
The output should be similar to:
 Current codeset is 37
```

## **Related Information**

- "localeconv() Retrieve Information from the Environment" on page 168
- "setlocale() Set Locale" on page 322
- "<langinfo.h>" on page 7
- "<nl\_types.h>" on page 8

# perror() — Print Error Message

#### **Format**

#include <stdio.h>
void perror(const char \*string);

Language Level: ANSI

Threadsafe: Yes.

# Description

The perror() function prints an error message to stderr. If *string* is not NULL and does not point to a null character, the string pointed to by *string* is printed to the standard error stream, followed by a colon and a space. The message associated with the value in error is then printed followed by a new-line character.

To produce accurate results, you should ensure that the perror() function is called immediately after a library function returns with an error; otherwise, subsequent calls may alter the errno value.

#### Return Value

There is no return value.

The value of errno may be set to:

# Value Meaning

# **EBADDATA**

The message data is not valid.

# **EBUSY**

The record or file is in use.

## **ENOENT**

The file or library cannot be found.

#### **EPERM**

Insufficient authorization for access.

# **ENOREC**

Record not found.

## **EIOERROR**

A non-recoverable I/O error occurred.

#### **EIORECERR**

A recoverable I/O error occurred.

# Example that uses perror()

This example tries to open a stream. If fopen() fails, the example prints a message and ends the program.

```
#include <stdio.h>
#include <stdlib.h>
int main(void)
  FILE *fh;
  if ((fh = fopen("mylib/myfile","r")) == NULL)
      perror("Could not open data file");
      abort();
```

- "clearerr() Reset Error Indicators" on page 64
- "ferror() Test for Read/Write Errors" on page 87
- "strerror() Set Pointer to Run-Time Error Message" on page 350
- "<stdio.h>" on page 14

# pow() — Compute Power

#### **Format**

```
#include <math.h>
double pow(double x, double y);
```

Language Level: ANSI

Threadsafe: Yes.

## Description

The pow() function calculates the value of x to the power of y.

# Return Value

If y is 0, the pow() function returns the value 1. If x is 0 and y is negative, the pow() function sets errno to EDOM and returns 0. If both x and y are 0, or if x is negative and y is not an integer, the pow() function sets errno to EDOM, and returns 0. The errno variable may also be set to ERANGE. If an overflow results, the pow() function returns +HUGE\_VAL for a large result or -HUGE\_VAL for a small result.

# Example that uses pow()

This example calculates the value of  $2^3$ .

- "exp() Calculate Exponential Function" on page 81
- "log() Calculate Natural Logarithm" on page 175
- "log10() Calculate Base 10 Logarithm" on page 176
- "sqrt() Calculate Square Root" on page 337
- "<math.h>" on page 7

# printf() — Print Formatted Characters

#### **Format**

```
#include <stdio.h>
int printf(const char *format-string, argument-list);
```

Language Level: ANSI

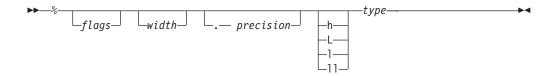
Threadsafe: Yes.

#### Description

The printf() function formats and prints a series of characters and values to the standard output stream stdout. Format specifications, beginning with a percent sign (%), determine the output format for any *argument-list* following the *format-string*. The *format-string* is a multibyte character string beginning and ending in its initial shift state.

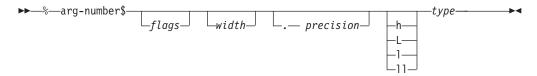
The *format-string* is read left to right. When the first format specification is found, the value of the first *argument* after the *format-string* is converted and output according to the format specification. The second format specification causes the second *argument* after the *format-string* to be converted and output, and so on through the end of the *format-string*. If there are more arguments than there are format specifications, the extra arguments are evaluated and ignored. The results are undefined if there are not enough arguments for all the format specifications. Only 15 significant digits are guaranteed for conversions of floating point numbers.

A format specification has the following form:



Conversions can be applied to the nth argument after the format-string in the argument list, rather than to the next unused argument. In this case, the conversion character % is replaced by the sequence %n\$, where n is a decimal integer in the range 1 thru NL\_ARGMAX, giving the position of the argument in the argument list. This feature provides for the definition of format strings that select arguments in an order appropriate to specific languages.

### **Alternative format specification** has the following form:



As an alternative, specific entries in the argument-list may be assigned by using the format specification outlined in the diagram above. This format specification and the previous format specification may not be mixed in the same call to scanf(). Otherwise, unpredictable results may occur.

The arg-number is a positive integer constant where 1 refers to the first entry in the argument-list. Arg-number may not be greater than the number of entries in the argument-list, or else the results are undefined. Arg-number also may not be greater than NL ARGMAX.

In format strings containing the %n\$ form of conversion specifications, numbered arguments in the argument list can be referenced from the format string as many times as required.

In format strings containing the %n\$ form of a conversion specification, a field width or precision may be indicated by the sequence \*m\$, where m is a decimal integer in the range 1 thru NL\_ARGMAX giving the position in the argument list (after the format argument) of an integer argument containing the field width or precision, for example:

printf("%1\$d:%2\$.\*3\$d:%4\$.\*3\$d\n", hour, min, precision, sec); The format-string can contain either numbered argument specifications (that is, %n\$ and \*m\$), or unnumbered argument specifications (that is, % and \*), but normally not both. The only exception to this is that %% can be mixed with the %n\$ form. The results of mixing numbered and unnumbered argument specifications in a format-string string are undefined. When numbered argument specifications are used, specifying the nth argument requires that all the leading arguments, from the first to the (n-1)th, are specified in the format string.

Each field of the format specification is a single character or number signifying a particular format option. The type character, which appears after the last optional format field, determines whether the associated argument is interpreted as a character, a string, a number, or pointer. The simplest format specification contains only the percent sign and a type character (for example, %s).

The following optional fields control other aspects of the formatting:

# Field Description

flags Justification of output and printing of signs, blanks, decimal points, octal, and hexadecimal prefixes, and the semantics for wchar\_t precision unit.

width Minimum number of bytes output.

precision

See Table 4 on page 217.

# h, l, ll, L

Size of argument expected:

- h A prefix with the integer types d, i, o, u, x, X, and n that specifies that the argument is short int or unsigned short int.
- A prefix with d, i, o, u, x, X, and n types that specifies that the argument is a long int or unsigned long int.
- Il A prefix with d, i, o, u, x, X, and n types that specifies that the argument is a long long int or unsigned long long int.
- L A prefix with e, E, f, g, or G types that specifies that the argument is long double.

Each field of the format specification is discussed in detail below. If a percent sign (%) is followed by a character that has no meaning as a format field, the character is simply copied to stdout. For example, to print a percent sign character, use %%.

The *type* characters and their meanings are given in the following table:

Character	Argument	Output Format
d, i	Integer	Signed decimal integer.
u	Integer	Unsigned decimal integer.
О	Integer	Unsigned octal integer.
x	Integer	Unsigned hexadecimal integer, using abcdef.
X	Integer	Unsigned hexadecimal integer, using ABCDEF.
D(n,p)	Packed decimal	It has the format [-] dddd.dddd where the number of digits after the decimal point is equal to the precision of the specification. If the precision is missing, the default is p; if the precision is zero, and the # flag is not specified, no decimal point character appears. If the n and the p are *, an argument from the argument list supplies the value. n and p must precede the value being formatted in the argument list. At least one character appears before a decimal point. The value is rounded to the appropriate number of digits.
f	Double	Signed value having the form [-]dddd.dddd, where dddd is one or more decimal digits. The number of digits before the decimal point depends on the magnitude of the number. The number of digits after the decimal point is equal to the requested precision.
e	Double	Signed value having the form $[-]d.dddd$ e $[sign]ddd$ , where $d$ is a single-decimal digit, $dddd$ is one or more decimal digits, $ddd$ is 2 or 3 decimal digits, and $sign$ is $+$ or $-$ .

Ι	
Ţ	
  -	
1	
i	
İ	
Ι	
1	
İ	
1	
ï	
I	
Ţ	
İ	

Character	Argument	Output Format
Е	Double	Identical to the e format except that E introduces the exponent instead of e.
g	Double	Signed value printed in f or e format. The e format is used only when the exponent of the value is less than -4 or greater than <i>precision</i> . Trailing zeros are truncated, and the decimal point appears only if one or more digits follow it.
G	Double	Identical to the g format except that E introduces the exponent (where appropriate) instead of e.
С	Character (byte)	Single character.
S	String	Characters (bytes) printed up to the first null character (\0) or until <i>precision</i> is reached.
n	Pointer to integer	Number of characters (bytes) successfully written so far to the <i>stream</i> or buffer; this value is stored in the integer whose address is given as the argument.
p	Pointer	Pointer converted to a sequence of printable characters. It can be one of the following:
		space pointer
		system pointer
		invocation pointer
		procedure pointer
		• open pointer
		• suspend pointer
		data pointer
1 6	TAT: 1 C1	• label pointer
lc or C	Wide Character	The (wchar_t) character is converted to a multibyte character as if by a call to wctomb(), and this character is printed out. <sup>1</sup>
ls or S	Wide Character	The (wchar_t) characters up to the first (wchar_t) null character (L\0), or until precision is reached, are converted to multibyte characters, as if by a call to wcstombs(), and these characters are printed out. If the argument is a null string, (null) is printed. <sup>1</sup>

**Note:** <sup>1</sup> If the program is compiled with LOCALETYPE(\*LOCALEUCS2) or LOCALETYPE(\*LOCALEUTF) and SYSIFCOPT(\*IFSIO), then the wide characters are assumed to be UCS2 (CCSID 13488) or UTF32 (CCSID 1232) characters. When printing to the display in a UNICODE environment, the wide characters are converted to the CCSID of the job before they are printed out.

The following list shows the format of the printed values for iSeries pointers, and gives a brief description of the components of the printed values.

Space pointer: SPP:Context:Object:Offset:AG

Context: type, subtype and name of the context Object: type, subtype and name of the object

Offset: offset within the space AG: Activation group ID

System pointer: SYP:Context:Object:Auth:Index:AG

Context: type, subtype and name of the context Object: type, subtype and name of the object

Auth: authority

Index: Index associated with the pointer

AG: Activation group ID

Invocation pointer: IVP:Index:AG

Index: Index associated with the pointer

AG: Activation group ID

Procedure pointer: PRP:Index:AG

Index: Index associated with the pointer

AG: Activation group ID

Suspend pointer: SUP:Index:AG

Index: Index associated with the pointer

AG: Activation group ID

Data pointer: DTP:Index:AG

Index: Index associated with the pointer

AG: Activation group ID

Label pointer: LBP:Index:AG

Index: Index associated with the pointer

AG: Activation group ID

NULL pointer: NULL

1

Ī

ı

The following restrictions apply to pointer printing and scanning on the iSeries system:

- If a pointer is printed out and scanned back from the same activation group, the scanned back pointer will be compared equal to the pointer printed out.
- If a scanf() family function scans a pointer that was printed out by a different activation group, the scanf() family function will set the pointer to NULL.
- If a pointer is printed out in a Teraspace environment, just the hexadecimal value of the pointer is printed out. These results are the same as when using %#p.

See the WebSphere Development Studio: ILE C/C++ Programmer's Guide for more information about using iSeries pointers.

The *flag* characters and their meanings are as follows (notice that more than one *flag* can appear in a format specification):

Flag	Meaning	Default
-	Left-justify the result within the field width.	Right-justify.

ı
ı
I
I
ı
İ
ı
ĺ
l I
i
l
İ
I
ı
١
İ

Flag	Meaning	Default
+	Prefix the output value with a sign (+ or –) if the output value is of a signed type.	Sign appears only for negative signed values (–).
blank(' ')	Prefix the output value with a blank if the output value is signed and positive. The + flag overrides the <i>blank</i> flag if both appear, and a positive signed value will be output with a sign.	No blank.
#	When used with the o, x, or X formats, the # flag prefixes any nonzero output value with 0, 0x, or 0X, respectively.	No prefix.
	When used with the f, D(n,p), e, or E formats, the # flag forces the output value to contain a decimal point in all cases.	Decimal point appears only if digits follow it.
	When used with the g or G formats, the # flag forces the output value to contain a decimal point in all cases and prevents the truncation of trailing zeros.	Decimal point appears only if digits follow it; trailing zeros are truncated.
	When used with the ls format, the # flag causes precision to be measured in characters, regardless of the size of the character. For example, if single-byte characters are being printed, a precision of 4 would result in 4 bytes being printed. If double-byte characters are being printed, a precision of 4 would result in 8 bytes being printed.	Precision indicates the maximum number of bytes to be output.
	When used with the p format, the # flag converts the pointer to hex digits. These hex digits cannot be converted back into a pointer, unless in a Teraspace environment.	Pointer converted to a sequence of printable characters.
0	When used with the d, i, $D(n,p)$ o, u, x, X, e, E, f, g, or G formats, the 0 flag causes leading 0s to pad the output to the field width. The 0 flag is ignored if precision is specified for an integer or if the – flag is specified.	

The # flag should not be used with c, lc, d, i, u, or s types.

Width is a nonnegative decimal integer controlling the minimum number of characters printed. If the number of characters (bytes) in the output value is less than the specified width, blanks are added on the left or the right (depending on whether the - flag is specified) until the minimum width is reached.

Width never causes a value to be truncated; if the number of characters (bytes) in the output value is greater than the specified width, or width is not given, all characters of the value are printed (subject to the precision specification).

For the ls type, width is specified in bytes. If the number of bytes in the output value is less than the specified width, single-byte blanks are added on the left or the right (depending on whether the - flag is specified) until the minimum width is reached.

The width specification can be an asterisk (\*), in which case an argument from the argument list supplies the value. The width argument must precede the value being formatted in the argument list.

Precision is a nonnegative decimal integer preceded by a period, which specifies the number of characters to be printed or the number of decimal places. Unlike the width specification, the precision can cause truncation of the output value or rounding of a floating-point or packed decimal value.

The precision specification can be an asterisk (\*), in which case an argument from the argument list supplies the value. The precision argument must precede the value being formatted in the argument list.

The interpretation of the precision value and the default when the precision is omitted depend on the type, as shown in the following table:

Table 4. Values of Precision

Type	Meaning	Default
i d u o x	Precision specifies the minimum number of digits to be printed. If the number of digits in the argument is less than precision, the output value is padded on the left with zeros. The value is not truncated when the number of digits exceeds precision.	If <i>precision</i> is 0 or omitted entirely, or if the period (.) appears without a number following it, the <i>precision</i> is set to 1.
f D(n,p) e E	Precision specifies the number of digits to be printed after the decimal point. The last digit printed is rounded.	Default <i>precision</i> for f, e and E is six. Default <i>precision</i> for D(n,p) is p. If <i>precision</i> is 0 or the period appears without a number following it, no decimal point is printed.
g G	Precision specifies the maximum number of significant digits printed.	All significant digits are printed. Default <i>precision</i> is six.
С	No effect.	The character is printed.
lc	No effect.	The wchar_t character is converted and resulting mulitbyte character is printed.
S	Precision specifies the maximum number of characters to be printed. Characters in excess of precision are not printed.	Characters are printed until a null character is encountered.
ls	Precision specifies the maximum number of bytes to be printed. Bytes in excess of precision are not printed; however, multibyte integrity is always preserved.	wchar_t characters are converted and resulting multibyte characters are printed.

# Return Value

ı The printf() function returns the number of bytes printed. The value of errno may be set to:

## Value Meaning

## **EBADMODE**

The file mode that is specified is not valid.

# **ECONVERT**

A conversion error occurred.

## **EIOERROR**

A non-recoverable I/O error occurred.

## **EIORECERR**

A recoverable I/O error occurred.

# **EILSEQ**

An invalid multibyte character sequence was encountered.

# **EPUTANDGET**

An illegal write operation occurred after a read operation.

## **ESTDOUT**

stdout cannot be opened.

**Note:** The radix character for the printf() function is locale sensitive. The radix character is the decimal point to be used for the #flag character of the format string parameter for the format types f, D(n,p), e, E, g, and G.

# Example that uses printf()

This example prints data in a variety of formats.

```
#include <stdio.h>
#include <stdlib.h>
int main(void)
{
   char ch = 'h', *string = "computer";
   int count = 234, hex = 0x10, oct = 010, dec = 10;
   double fp = 251.7366;
   wchar_t wc = (wchar_t)0x0058;
   wchar_t ws[4];
   printf("1234567890123%n4567890123456789\n\n", &count);
   printf("Value of count should be 13; count = %d\n\n", count);
   printf("%10c%5c\n", ch, ch);
   printf("%25s\n%25.4s\n\n", string, string);
   printf("%f
                %.2f
                       %e %E\n\n", fp, fp, fp, fp);
   printf("%i
                       %i\n\n", hex, oct, dec);
                %i
/******* Output should be similar to: *********
             000234
234 +234
                       EΑ
                             ea
                                   352
12345678901234567890123456789
Value of count should be 13; count = 13
 h
      h
         computer
             comp
251.736600
             251.74
                      2.517366e+02
                                     2.517366E+02
16
     8
           10
Example that uses printf()
    #include <stdio.h>
    #include <stdlib.h>
    #include <locale.h>
    /* This program is compiled with LOCALETYPE(*LOCALEUCS2) and
    /* SYSIFCOPT(*IFSIO)
    /* We will assume the locale setting is the same as the CCSID of the */
    /* job. We will also assume any files involved have a CCSID of
    /* 65535 (no convert). This way if printf goes to the screen or
    /* a file the output will be the same.
   int main(void)
       wchar_t wc = 0x0058;
                               /* UNICODE X */
       wchar t ws[4];
       setlocale(LC ALL,
        "/QSYS.LIB/EN US.LOCALE"); /* a CCSID 37 locale */
       ws[0] = 0x0041;
                            /* UNICODE A */
       ws[1] = (wchar t)0x0042;
                                   /* UNICODE B
       ws[2] = (wchar t)0x0043;
                                     /* UNICODE C
       ws[3] = (wchar^{-}t)0x0000;
       /* The output displayed is CCSID 37 */
       printf("%lc %ls\n\n",wc,ws);
       printf("%lc %.2ls\n\n",wc,ws);
       /* Now lets try a mixed byte CCSID example */
       /* You would need a device that can handle mixed bytes to */
       /* display this correctly.
       setlocale(LC ALL,
```

```
"/QSYS.LIB/JA JP.LOCALE");/* a CCSID 5026 locale */
       /* big A means an A that takes up 2 bytes on the screen
       /* It will look bigger then single byte A
       ws[0] = (wchar t)0xFF21;
                                   /* UNICODE big A
       ws[1] = (wchar t)0xFF22;
                                     /* UNICODE big B
       ws[2] = (wchar^{-}t)0xFF23;
                                     /* UNICODE big C
       ws[3] = (wchar t)0x0000;
       wc = 0xff11;
                                      /* UNICODE big 1 */
       printf("%lc %ls\n\n",wc,ws);
       /* The output of this printf is not shown below and it */
       /* will differ depending on the device you display it */
       /* but if you looked at the string in hex it would look */
       /* like this: 0E42F10F404040400E42C142C242C30F
       /* OE is shift out, OF is shift in, and 42F1 is the
       /* big 1 in CCSID 5026 */
       printf("%lc %.4ls\n\n",wc,ws);
       /* The output of this printf is not shown below either. */
       /* The hex would look like:
                                                             */
       /* 0E42F10F404040400E42C10F
       /* Since the precision is in bytes we only get 4 bytes */
       /* of the string.
       printf("%lc %#.21s\n\n",wc,ws);
       /* The output of this printf is not shown below either. */
       /* The hex would look like:
                                                             */
       /* 0E42F10F404040400E42C142C20F
                                                             */
       /* The # means precision is in characters reguardless
       /* of size. So we get 2 characters of the string.
 /******* Output should be similar to: *********
Χ
      ABC
      AB
Example that uses printf()
#include <stdio.h>
#include <stdlib.h>
#include <locale.h>
/* This program is compile LOCALETYPE(*LOCALE) and
                                                                */
/* SYSIFCOPT(*IFSIO) */
int main(void)
 {
    wchar t wc = (wchar t)0x00C4;
                                    /* D */
    wchar_t ws[4];
    ws[0] = (wchar_t)0x00C1;
                                   /* A
                                         */
    ws[1] = (wchar_t)0x00C2;
ws[2] = (wchar_t)0x00C3;
                                   /* B
                                   /* C
    ws[3] = (wchar_t)0x0000;
    /* The output displayed is CCSID 37 */
    printf("%lc %ls\n\n",wc,ws);
    /* Now lets try a mixed byte CCSID example */
    /* You would need a device that can handle mixed bytes to */
    /* display this correctly.
                                                     */
    setlocale(LC ALL,
    "/QSYS.lib/JA_JP.LOCALE"); /* a CCSID 5026 locale */
```

```
/* big A means an A that takes up 2 bytes on the screen
    /* It will look bigger then single byte A
    ws[0] = (wchar_t)0x42C1;
                                 /* big A
    ws[1] = (wchar_t)0x42C2;
                                 /* big B */
    ws[2] = (wchar t)0x42C3;
                                 /* big C */
    ws[3] = (wchar t)0x0000;
                                 /* big 1 */
    wc = 0x42F1;
    printf("%lc %ls\n\n",wc,ws);
    /* The output of this printf is not shown below and it */
    /* will differ depending on the device you display it */
    /* but if you looked at the string in hex it would look */
    /* like this: 0E42F10F404040400E42C142C242C30F
    /* OE is shift out, OF is shift in, and 42F1 is the
    /* big 1 in CCSID 5026 */
    printf("%lc %.4ls\n\n",wc,ws);
    /* The output of this printf is not shown below either. */
    /* The hex would look like:
    /* 0E42F10F404040400E42C10F
    /* Since the precision is in bytes we only get 4 bytes */
    /* of the string.
    printf("%lc %#.21s\n\n",wc,ws);
    /* The output of this printf is not shown below either. */
    /* The hex would look like:
    /* 0E42F10F404040400E42C142C20F
    /* The # means precision is in characters regardless
    /* of size. So we get 2 characters of the string.
/******* Output should be similar to: **********
      ABC
Related Information
• "fprintf() — Write Formatted Data to a Stream" on page 108
• "fscanf() — Read Formatted Data" on page 123
• "scanf() — Read Data" on page 313
```

- "sprintf() Print Formatted Data to Buffer" on page 335
- "sscanf() Read Data" on page 339
- "vfprintf() Print Argument Data to Stream" on page 404
- "vprintf() Print Argument Data" on page 411
- "vsprintf() Print Argument Data to Buffer" on page 415
- "wprintf() Format Data as Wide Characters and Print" on page 481
- "<stdio.h>" on page 14

# putc() - putchar() - Write a Character

# **Format**

```
#include <stdio.h>
int putc(int c, FILE *stream);
int putchar(int c);
```

# Language Level: ANSI

Threadsafe: No. #undef putc or #undef putchar allows the putc or putchar function to be called instead of the macro version of these functions. The functions are threadsafe.

# Description

The putc() function converts *c* to unsigned char and then writes *c* to the output stream at the current position. The putchar() is equivalent to putc(c, stdout).

The putc() function can be defined as a macro so the argument can be evaluated multiple times.

The putc() and putchar() functions are not supported for files opened with type=record.

#### Return Value

The putc() and putchar() functions return the character written. A return value of EOF indicates an error.

The value of errno may be set to:

# Value Meaning

## **ECONVERT**

A conversion error occurred.

### **EPUTANDGET**

An illegal write operation occurred after a read operation.

# **EIOERROR**

A non-recoverable I/O error occurred.

## **EIORECERR**

A recoverable I/O error occurred.

# Example that uses putc()

This example writes the contents of a buffer to a data stream. In this example, the body of the for statement is null because the example carries out the writing operation in the test expression.

- "fputc() Write Character" on page 109
- "fwrite() Write Items" on page 136
- "getc() getchar() Read a Character" on page 142
- "puts() Write a String" on page 224
- "putwc() Write Wide Character" on page 225
- "putwchar() Write Wide Character to stdout" on page 227
- "<stdio.h>" on page 14

# putenv() — Change/Add Environment Variables

### Format

```
#include <stdlib.h>
int *putenv(const char *varname);
```

Language Level: XPG4

Threadsafe: Yes,

# Description

The putenv() function sets the value of an environment variables by altering an existing variable or creating a new one. The *varname* parameter points to a string of the form var=x, where x is the new value for the environment variable var.

The name cannot contain a blank or an equal ( = ) symbol. For example, PATH NAME=/my\_lib/joe\_user

is not valid because of the blank between PATH and NAME. Similarly, PATH=NAME=/my lib/joe user

is not valid because of the equal symbol between PATH and NAME. The system interprets all characters following the first equal symbol as being the value of the environment variable.

Note: This function accepts only EBCDIC character strings. When LOCALETYPE(\*LOCALEUTF) is specified on the compilation command, the user may need to convert any non-EBCDIC character strings to EBCDIC before calling this function.

#### Return Value

The putenv() function returns 0 is successful. If putenv() fails then -1 is returned and errno is set to indicate the error.

# Example that uses putenv()

```
#include <stdio.h>
#include <stdlib.h>
int main(void)
  char *pathvar;
  if (-1 == putenv("PATH=/:/home/userid")) {
     printf("putenv failed \n");
     return EXIT_FAILURE;
  /* getting and printing the current environment path
                                                       */
  pathvar = getenv("PATH");
  printf("The current path is: %s\n", pathvar);
  return 0;
/**********************
  The output should be:
  The current path is: /:/home/userid
```

# **Related Information**

- "getenv() Search for Environment Variables" on page 144
- "<stdlib.h>" on page 15

# puts() — Write a String

#### **Format**

```
#include <stdio.h>
int puts(const char *string);
```

# Language Level: ANSI

Threadsafe: Yes.

## Description

The puts() function writes the given *string* to the standard output stream stdout; it also appends a new-line character to the output. The ending null character is not written.

#### Return Value

The puts () function returns EOF if an error occurs. A nonnegative return value indicates that no error has occurred.

The value of errno may be set to:

# Value Meaning

# **ECONVERT**

1

1

A conversion error occurred.

#### **EPUTANDGET**

An illegal write operation occurred after a read operation.

#### **EIOERROR**

A non-recoverable I/O error occurred.

# **EIORECERR**

A recoverable I/O error occurred.

# Example that uses puts()

This example writes Hello World to stdout.

```
#include <stdio.h>
int main(void)
{
   if ( puts("Hello World") == EOF )
      printf( "Error in puts\n" );
}
/***********************
Hello World
*/
```

## **Related Information**

- "fputs() Write String" on page 112
- "fputws() Write Wide-Character String" on page 115
- "gets() Read a Line" on page 146
- "putc() putchar() Write a Character" on page 221
- "putwc() Write Wide Character"
- "<stdio.h>" on page 14

# putwc() — Write Wide Character

### **Format**

```
#include <stdio.h>
#include <wchar.h>
wint_t putwc(wint_t wc, FILE *stream);
```

## Language Level: ANSI

Threadsafe: Yes.

# Description

The putwc() function writes the wide character wc to the stream at the current position. It also advances the file position indicator for the stream appropriately. The putwc() function is equivalent to the fputwc() function except that some platforms implement putwc() as a macro. Therefore, for portability, the stream argument to putwc() should not be an expression with side effects.

The behavior of the putwc() function is affected by the LC\_CTYPE category of the current locale. Using a non-wide-character function with the putwc() function on the same stream results in undefined behavior. After calling the putwc() function, flush the buffer or reposition the stream pointer before calling a write function for the stream, unless EOF has been reached. After a write operation on the stream, flush the buffer or reposition the stream pointer before calling the putwc() function.

**Note:** This function is not available when either LOCALETYPE(\*CLD) or SYSIFCOPT(\*NOIFSIO) is specified on the compilation command.

#### Return Value

The putwc() function returns the wide character written. If a write error occurs, it sets the error indicator for the stream and returns WEOF. If an encoding error occurs when a wide character is converted to a multibyte character, the putwc() function sets errno to EILSEQ and returns WEOF.

For information about errno values for putwc(), see "fputc() — Write Character" on page 109.

# Example that uses putwc()

The following example uses the putwc() function to convert the wide characters in wcs to multibyte characters and write them to the file putwc.out.

```
#include <stdio.h>
#include <stdlib.h>
#include <wchar.h>
#include <errno.h>
int main(void)
  FILE
         *stream;
  wchar_t *wcs = L"A character string.";
  if (NULL == (stream = fopen("putwc.out", "w"))) {
     printf("Unable to open: \"putwc.out\".\n");
     exit(1);
  for (i = 0; wcs[i] != L' \setminus 0'; i++) {
     errno = 0;
     if (WEOF == putwc(wcs[i], stream)) {
        printf("Unable to putwc() the wide character.\n"
               "wcs[%d] = 0x%1x\n", i, wcs[i]);
        if (EILSEQ == errno)
          printf("An invalid wide character was encountered.\n");
        exit(1);
     }
  fclose(stream);
  return 0;
     The output file putwc.out should contain:
     A character string.
```

I

- "fputc() Write Character" on page 109
- "fputwc() Write Wide Character" on page 113
- "fputws() Write Wide-Character String" on page 115
- "getwc() Read Wide Character from Stream" on page 147
- "putc() putchar() Write a Character" on page 221
- "putwchar() Write Wide Character to stdout"
- "<stdio.h>" on page 14
- "<wchar.h>" on page 17

# putwchar() — Write Wide Character to stdout

#### **Format**

```
#include <wchar.h>
wint t putwchar(wint t wc);
```

Language Level: ANSI

Threadsafe: Yes.

# Description

The putwchar() function converts the wide character wc to a multibyte character and writes it to stdout. A call to the putwchar() function is equivalent to putwc(wc, stdout).

The behavior of this function is affected by the LC\_CTYPE category of the current locale. Using a non-wide-character function with the putwchar() function on the same stream results in undefined behavior. After calling the putwchar() function, flush the buffer or reposition the stream pointer before calling a write function for the stream, unless EOF has been reached. After a write operation on the stream, flush the buffer or reposition the stream pointer before calling the putwchar() function.

**Note:** This function is not available when either LOCALETYPE(\*CLD) or SYSIFCOPT(\*NOIFSIO) is specified on the compilation command.

## Return Value

The putwchar() function returns the wide character written. If a write error occurs, the putwchar() function sets the error indicator for the stream and returns WEOF. If an encoding error occurs when a wide character is converted to a multibyte character, the putwchar() function sets error to EILSEQ and returns WEOF.

For information about errno values for putwc(), see "fputc() — Write Character" on page 109.

## Example that uses putwchar()

This example uses the putwchar() function to write the string in wcs.

```
#include <stdio.h>
#include <wchar.h>
#include <errno.h>
#include <stdlib.h>
int main(void)
  wchar t *wcs = L"A character string.";
  int
        i;
  for (i = 0; wcs[i] != L'\setminus 0'; i++) {
    errno = 0;
    if (WEOF == putwchar(wcs[i])) {
       printf("Unable to putwchar() the wide character.\n");
       printf("wcs[%d] = 0x%1x\n", i, wcs[i]);
       if (EILSEQ == errno)
         printf("An invalid wide character was encountered.\n");
       exit(EXIT FAILURE);
  return 0;
  The output should be similar to :
    A character string.
```

- "fputc() Write Character" on page 109
- "fputwc() Write Wide Character" on page 113
- "fputws() Write Wide-Character String" on page 115
- "getwchar() Get Wide Character from stdin" on page 149
- "putc() putchar() Write a Character" on page 221
- "putwc() Write Wide Character" on page 225
- "<wchar.h>" on page 17

# qsort() — Sort Array

#### Format

```
#include <stdlib.h>
void qsort(void *base, size_t num, size_t width,
           int(*compare)(const void *key, const void *element));
```

Language Level: ANSI

Threadsafe: Yes.

### Description

The qsort () function sorts an array of *num* elements, each of *width* bytes in size. The base pointer is a pointer to the array to be sorted. The qsort() function overwrites this array with the sorted elements.

The compare argument is a pointer to a function you must supply that takes a pointer to the key argument and to an array element, in that order. The qsort() function calls this function one or more times during the search. The function must compare the key and the element and return one of the following values:

Value	Meaning
Less than 0	key less than element
0	key equal to element
Greater than 0	key greater than element

# Value Meaning

## Less than 0

key less than element

**0** *key* equal to *element* 

# Greater than 0

key greater than element

The sorted array elements are stored in ascending order, as defined by your *compare* function. You can sort in reverse order by reversing the sense of "greater than" and "less than" in *compare*. The order of the elements is unspecified when two elements compare equally.

# Return Value

There is no return value.

# Example that uses qsort()

This example sorts the arguments (argv) in ascending lexical sequence, using the comparison function compare() supplied in the example.

```
#include <stdio.h>
#include <stdlib.h>
#include <string.h>
              /* Declaration of compare() as a function */
int compare(const void *, const void *);
int main (int argc, char *argv[])
  int i;
  argv++;
  argc--;
  qsort((char *)argv, argc, sizeof(char *), compare);
  for (i = 0; i < argc; ++i)
     printf("%s\n", argv[i]);
  return 0;
int compare (const void *arg1, const void *arg2)
              /* Compare all of both strings */
  return(strcmp(*(char **)arg1, *(char **)arg2));
/****** If the program is passed the arguments: *******
****** 'Does' 'this' 'really' 'sort' 'the' 'arguments' 'correctly?'****
****** then the expected output is: *********
arguments
correctly?
really
sort
the
this
Does
*/
```

- "bsearch() Search Arrays" on page 54
- "<stdlib.h>" on page 15

# QXXCHGDA() —Change Data Area

#### Format

```
#include <xxdtaa.h>
void QXXCHGDA( DTAA NAME T dtaname, short int offset, short int len,
              char *dtaptr);
```

Language Level: ILE C Extension

Threadsafe: Yes.

# Description

The QXXCHGDA() function allows you to change the data area specified by dtaname, starting at position offset, with the data in the user buffer pointed to by dtaptr of length len. The structure dtaname contains the names of the data area and the library that contains the data area. The values that can be specified for the data area name are:

\*GDA Specifies that the contents of the group data area are to be changed. The library name *dtaa\_lib* must be blank.

#### data-area-name

Т

Specifies that the contents of the data area created using the Create Data Area (CRTDTAARA) CL command are to be changed. The library name *dtaa\_lib* must be either \*LIBL, \*CURLIB, or the name of the library where the data area (*data-area-name*) is located. The data area is locked while it is being changed.

QXXCHGDA can only be used to change character data.

**Note:** This function accepts and returns only EBCDIC character strings. When LOCALETYPE(\*LOCALEUTF) is specified on the compilation command, the user may need to convert any non-EBCDIC character strings to EBCDIC before calling this function and convert any resulting EBCDIC character strings to the correct CCSID.

# Example that uses QXXCHGDA()

### **Related Information**

• "QXXRTVDA() —Retrieve Data Area" on page 236

# QXXDTOP() — Convert Double to Packed Decimal

# Format

Language Level: ILE C Extension

Threadsafe: Yes.

Description

The QXXDTOP function converts the double value specified in value to a packed decimal number with digits total digits, and fraction fractional digits. The result is stored in the array pointed to by pptr.

# Example that uses QXXDTOP()

```
#include <xxcvt.h>
#include <stdio.h>
int main(void)
 unsigned char pptr[10];
 int digits = 8, fraction = 6;
 double value = 3.141593;
 QXXDTOP(pptr, digits, fraction, value);
```

## **Related Information**

- "QXXDTOZ() —Convert Double to Zoned Decimal"
- "QXXITOP() —Convert Integer to Packed Decimal" on page 233
- "QXXITOZ() —Convert Integer to Zoned Decimal" on page 233
- "QXXPTOD() —Convert Packed Decimal to Double" on page 234
- "QXXPTOI() —Convert Packed Decimal to Integer" on page 235
- "QXXZTOD() —Convert Zoned Decimal to Double" on page 237
- "QXXZTOI() —Convert Zoned Decimal to Integer" on page 238

# QXXDTOZ() —Convert Double to Zoned Decimal

## **Format**

```
#include <xxcvt.h>
void QXXDTOZ(unsigned char *zptr, int digits, int fraction,
             double value);
```

Language Level: ILE C Extension

Threadsafe: Yes.

# Description

The QXXDTOZ function converts the double value specified in value to a zoned decimal number with digits total digits, and fraction fractional digits. The result is stored in the array pointed to by *zptr*.

## Example that uses QXXDTOZ()

```
#include <xxcvt.h>
#include <stdio.h>
int main(void)
 unsigned char zptr[10];
 int digits = 8, fraction = 6;
 double value = 3.141593;
 QXXDTOZ(zptr, digits, fraction, value);
                         /* Zoned value is : 03141593 */
```

- "QXXDTOP() Convert Double to Packed Decimal" on page 231
- "QXXITOP() —Convert Integer to Packed Decimal"
- "QXXITOZ() —Convert Integer to Zoned Decimal"
- "QXXPTOD() —Convert Packed Decimal to Double" on page 234
- "QXXPTOI() —Convert Packed Decimal to Integer" on page 235
- "QXXZTOD() —Convert Zoned Decimal to Double" on page 237
- "QXXZTOI() —Convert Zoned Decimal to Integer" on page 238

# QXXITOP() —Convert Integer to Packed Decimal

#### **Format**

Language Level: ILE C Extension

Threadsafe: Yes.

## Description

The QXXITOP function converts the integer specified in *value* to a packed decimal number with *digits* total digits, and *fraction* fractional digits. The result is stored in the array pointed to by *pptr*.

# Example that uses QXXITOP()

```
#include <xxcvt.h>
#include <stdio.h>

int main(void)
{
   unsigned char pptr[10];
   int digits = 3, fraction = 0;
   int value = 116;

   QXXITOP(pptr, digits, fraction, value);
}
```

### **Related Information**

- "QXXDTOP() Convert Double to Packed Decimal" on page 231
- "QXXDTOZ() —Convert Double to Zoned Decimal" on page 232
- "QXXITOZ() —Convert Integer to Zoned Decimal"
- "QXXPTOD() —Convert Packed Decimal to Double" on page 234
- "QXXPTOI() —Convert Packed Decimal to Integer" on page 235
- "QXXZTOD() —Convert Zoned Decimal to Double" on page 237
- "QXXZTOI() —Convert Zoned Decimal to Integer" on page 238

# QXXITOZ() —Convert Integer to Zoned Decimal

#### **Format**

```
#include <xxcvt.h>
void QXXITOZ(unsigned char *zptr, int digits, int fraction, int value);
```

Language Level: ILE C Extension

Threadsafe: Yes.

# Description

The QXXITOZ function converts the integer specified in value to a zoned decimal number with digits total digits, and fraction fractional digits. The result is stored in the array pointed to by zptr.

# Example that uses QXXITOZ()

```
#include <xxcvt.h>
#include <stdio.h>
int main(void)
 unsigned char zptr[10];
 int digits = 9, fraction = 0;
 int value = 111115;
 QXXITOZ(zptr, digits, fraction, value);
                        /* Zoned value is : 000111115 */
```

#### **Related Information**

- "QXXDTOP() Convert Double to Packed Decimal" on page 231
- "QXXDTOZ() —Convert Double to Zoned Decimal" on page 232
- "QXXITOP() —Convert Integer to Packed Decimal" on page 233
- "QXXPTOD() —Convert Packed Decimal to Double"
- "QXXPTOI() —Convert Packed Decimal to Integer" on page 235
- "QXXZTOD() —Convert Zoned Decimal to Double" on page 237
- "QXXZTOI() —Convert Zoned Decimal to Integer" on page 238

# QXXPTOD() —Convert Packed Decimal to Double

#### **Format**

```
#include <xxcvt.h>
double QXXPTOD(unsigned char *pptr, int digits, int fraction);
```

Language Level: ILE C Extension

Threadsafe: Yes.

# Description

The QXXPTOD function converts a packed decimal number to a double.

Example that uses QXXPTOD()

- "QXXDTOP() Convert Double to Packed Decimal" on page 231
- "QXXDTOZ() —Convert Double to Zoned Decimal" on page 232
- "QXXITOP() —Convert Integer to Packed Decimal" on page 233
- "QXXITOZ() —Convert Integer to Zoned Decimal" on page 233
- "QXXPTOI() —Convert Packed Decimal to Integer"
- "QXXZTOD() —Convert Zoned Decimal to Double" on page 237
- "QXXZTOI() —Convert Zoned Decimal to Integer" on page 238

# QXXPTOI() —Convert Packed Decimal to Integer

#### **Format**

```
#include <xxcvt.h>
int QXXPTOI(unsigned char *pptr, int digits, int fraction);
```

Language Level: ILE C Extension

Threadsafe: Yes.

## Description

The QXXPTOI function converts a packed decimal number to an *integer*.

# Example that uses QXXPTOI()

#### **Related Information**

- "QXXDTOP() Convert Double to Packed Decimal" on page 231
- "QXXDTOZ() —Convert Double to Zoned Decimal" on page 232
- "QXXITOP() —Convert Integer to Packed Decimal" on page 233

- "QXXPTOD() —Convert Packed Decimal to Double" on page 234
- "QXXZTOD() —Convert Zoned Decimal to Double" on page 237
- "QXXZTOI() —Convert Zoned Decimal to Integer" on page 238

# QXXRTVDA() —Retrieve Data Area

#### **Format**

Language Level: ILE C Extension

Threadsafe: Yes.

## Description

The following typedef definition is included in the <xxdtaa.h> header file. The character arrays are not null-ended strings so they must be blank filled.

```
typedef struct _DTAA_NAME_T {
   char dtaa_name[10]; /* name of data area */
   char dtaa_lib[10]; /* library that contains data area */
} DTAA NAME T;
```

The QXXRTVDA() function retrieves a copy of the data area specified by *dtaname* starting at position *offset* with a length of *len*. The structure *dtaname* contains the names of the data area and the library that contains the data area. The values that can be specified for the data area name are:

- \*LDA The contents of the local data area are to be retrieved. The library name *dtaa lib* must be blank.
- \*GDA The contents of the group data area are to be retrieved. The library name dtaa\_lib must be blank.
- \*PDA Specifies that the contents of the program initialization parameters (PIP) data area are to be retrieved. The PIP data area is created for each pre-started job and is a character area up to 2000 characters in length. You cannot retrieve the PIP data area until you have acquired the requester. The library name <code>dtaa\_lib</code> must be blank.

# data-area-name

Specifies that the contents of the data area created using the Create Data Area (CRTDTAARA) CL command are to be retrieved. The library name *dtaa\_lib* must be either \*LIBL, \*CURLIB, or the name of the library where the data area (*data-area-name*) is located. The data area is locked while the data is being retrieved.

The parameter *dtaptr* is a pointer to the storage that receives the retrieved copy of the data area. Only character data can be retrieved using QXXRTVDA.

**Note:** This function accepts and returns only EBCDIC character strings. When LOCALETYPE(\*LOCALEUTF) is specified on the compilation command, the user may need to convert any non-EBCDIC character strings to EBCDIC before calling this function and convert any resulting EBCDIC character strings to the correct CCSID.

# Example that uses QXXRTVDA()

## **Related Information**

• "QXXCHGDA() —Change Data Area" on page 230

# QXXZTOD() —Convert Zoned Decimal to Double

#### **Format**

```
#include <xxcvt.h>
double QXXZTOD(unsigned char *zptr, int digits, int fraction);
```

# Language Level: ILE C Extension

Threadsafe: Yes.

### Description

The QXXZTOD function converts to a *double*, the zoned decimal number (with *digits* total digits, and *fraction* fractional digits) pointed to by *zptr*. The resulting *double* value is returned.

# Example that uses QXXZTOD()

# **Related Information**

- "QXXDTOP() Convert Double to Packed Decimal" on page 231
- "QXXDTOZ() —Convert Double to Zoned Decimal" on page 232

- "QXXITOP() —Convert Integer to Packed Decimal" on page 233
- "QXXITOZ() —Convert Integer to Zoned Decimal" on page 233
- "QXXPTOD() —Convert Packed Decimal to Double" on page 234
- "QXXPTOI() —Convert Packed Decimal to Integer" on page 235
- "QXXZTOI() —Convert Zoned Decimal to Integer"

# QXXZTOI() —Convert Zoned Decimal to Integer

#### **Format**

```
#include <xxcvt.h>
int QXXZTOI(unsigned char *zptr, int digits, int fraction);
```

Language Level: ILE C Extension

Threadsafe: Yes.

# Description

The QXXZTOI function converts to an *integer*, the zoned decimal number (with digits total digits, and fraction fractional digits) pointed to by zptr. The resulting integer is returned.

# Example that uses QXXZTOI()

```
#include <xxcvt.h>
#include <stdio.h>
int main(void)
 unsigned char zptr[] = "000111115";
 int digits = 9, fraction = 0, result;
 result = QXXZTOI(zptr, digits, fraction);
                       /* result = 111115 */
```

# **Related Information**

- "QXXDTOP() Convert Double to Packed Decimal" on page 231
- "QXXDTOZ() —Convert Double to Zoned Decimal" on page 232
- "QXXITOP() —Convert Integer to Packed Decimal" on page 233
- "QXXITOZ() —Convert Integer to Zoned Decimal" on page 233
- "QXXPTOD() —Convert Packed Decimal to Double" on page 234
- "QXXPTOI() —Convert Packed Decimal to Integer" on page 235
- "QXXZTOD() —Convert Zoned Decimal to Double" on page 237

# raise() — Send Signal

### **Format**

```
#include <signal.h>
int raise(int sig);
```

Language Level: ANSI

Threadsafe: Yes.

# Description

The raise() functions sends the signal *sig* to the running program. If compiled with SYSIFCOPT(\*ASYNCSIGNAL) on the compilation command, this function uses asynchronous signals. The asynchronous version of this function throws a signal to the process or thread.

#### Return Value

The raise() functions returns 0 if successful, nonzero if unsuccessful.

# Example that uses raise()

This example establishes a signal handler called sig\_hand for the signal SIGUSR1. The signal handler is called whenever the SIGUSR1 signal is raised and will ignore the first nine occurrences of the signal. On the tenth raised signal, it exits the program with an error code of 10. Note that the signal handler must be reestablished each time it is called.

```
#include <signal.h>
#include <stdio.h>
void sig hand(int); /* declaration of sig hand() as a function */
int main(void)
  signal(SIGUSR1, sig_hand); /* set up handler for SIGUSR1 */
                    /* signal SIGUSR1 is raised */
  raise(SIGUSR1);
                     /* sig hand() is called
void sig hand(int sig)
  static int count = 0; /* initialized only once */
  count++;
   if (count == 10) /* ignore the first 9 occurrences of this signal */
     exit(10);
  else
     signal(SIGUSR1, sig hand); /* set up the handler again */
/* This is a program fragment and not a complete program */
```

# **Related Information**

- "signal() Handle Interrupt Signals" on page 330
- "Signal Handling Action Definitions" on page 490
- "<signal.h>" on page 13
- Signal APIs in the APIs topic in the iSeries Information Center.
- POSIX thread APIs in the APIs topic in the iSeries Information Center.

# rand(), rand\_r() — Generate Random Number

## **Format**

```
#include <stdlib.h>
int rand(void);
int rand_r(unsigned int *seed);
```

# Language Level: ANSI

**Threadsafe:** No. rand() is not threadsafe, but rand\_r() is.

# Description

The rand() function generates a pseudo-random integer in the range 0 to RAND\_MAX (macro defined in <stdlib.h>). Use the srand() function before calling rand() to set a starting point for the random number generator. If you do not call the srand() function first, the default seed is 1.

**Note:** The rand\_r() function is the restartable version of rand().

#### Return Value

The rand() function returns a pseudo-random number.

# Example that uses rand()

This example prints the first 10 random numbers generated.

```
#include <stdlib.h>
#include <stdio.h>
int main(void)
  int x;
  for (x = 1; x \le 10; x++)
     printf("iteration %d, rand=%d\n", x, rand());
/************ Output should be similar to: *******
iteration 1, rand=16838
iteration 2, rand=5758
iteration 3, rand=10113
iteration 4, rand=17515
iteration 5, rand=31051
iteration 6, rand=5627
iteration 7, rand=23010
iteration 8, rand=7419
iteration 9, rand=16212
iteration 10, rand=4086
```

#### **Related Information**

- "srand() Set Seed for rand() Function" on page 338
- "<stdlib.h>" on page 15

# \_Racquire() —Acquire a Program Device

### **Format**

```
#include <recio.h>
int Racquire( RFILE *fp, char *dev);
```

Language Level: ILE C Extension

Threadsafe: No.

# Description

| | | |

The \_Racquire() function acquires the program device specified by the *dev* parameter and associates it with the file specified by *fp*. The *dev* parameter is a null-ended C string. The program device name must be specified in uppercase. The program device must be defined to the file.

**Note:** The *dev* parameter string must be EBCIDIC, even if the program is compiled using LOCALETYPE(\*LOCALEUTF).

This function is valid for display and ICF files.

#### Return Value

The \_Racquire() function returns 1 if it is successful or zero if it is unsuccessful. The value of errno may be set to EIOERROR (a non-recoverable I/O error occurred) or EIORECERR (a recoverable I/O error occurred).

See Table 12 on page 485 and Table 14 on page 489 for errno settings.

## Example that uses \_Racquire()

```
#include <stdio.h>
#include <recio.h>
#include <string.h>
#include <stdlib.h>
int main(void)
    RFILE
              *fp;
    RIOFB T *rfb;
    /* Open the device file.
                                                                     */
   if (( fp = _Ropen ( "MYLIB/T1677RD2", "ar+" )) == NULL )
       printf ( "Could not open file\n" );
       exit ( 1 );
   Racquire ( fp,"DEVICE1" );
                                 /* Acquire another program device. */
                                  /* Replace with actual device name.*/
    Rformat ( fp,"FORMAT1" );
                                  /* Set the record format for the
                                                                     */
                                  /* display file.
                                                                     */
   rfb = _Rwrite ( fp, "", 0 );
                                 /* Set up the display.
                                                                     */
   /* Do some processing...
                                                                     */
    _Rclose (fp);
```

### **Related Information**

• "\_Rrelease() — Release a Program Device" on page 297

## \_Rclose() —Close a File

### **Format**

```
#include <recio.h>
int _Rclose(_RFILE *fp);
```

Language Level: ILE C Extension

Threadsafe: Yes.

## Description

The \_Rclose() function closes the file specified by fp. Before this file is closed, all buffers associated with it are flushed and all buffers reserved for it are released. The file is closed even if an exception occurs. The \_Rclose() function applies to all types of files.

Note: Closing a file more than once in a multi-threaded environment will cause undefined behavior.

### Return Value

The Rclose() function returns zero if the file is closed successfully, or EOF if the close operation failed or the file was already closed. The file is closed even if an exception occurs, and zero is returned.

The value of errno may be set to:

Value	Meaning
ENOTOPEN	The file is not open.
EIOERROR	A non-recoverable I/O error occurred.
EIORECERR	A recoverable I/O error occurred.

See Table 12 on page 485 and Table 14 on page 489 for errno settings.

## Example that uses \_Rclose()

```
#include <stdio.h>
#include <stdlib.h>
#include <recio.h>
int main(void)
  RFILE
           *fp;
  printf ( "Open failed\n" );
     exit (1);
  }
  else
  /* Do some processing */;
  _Rclose (fp);
```

### **Related Information**

• "\_Ropen() — Open a Record File for I/O Operations" on page 271

## \_Rcommit() —Commit Current Record

### **Format**

#include <recio.h>
int \_Rcommit(char \*cmtid);

Language Level: ILE C Extension

Threadsafe: No.

## Description

The \_Rcommit() function completes the current transaction for the job that calls it and establishes a new commitment boundary. All changes made since the last commitment boundary are made permanent. Any file or resource that is open under commitment control in the job is affected.

The *cmtid* parameter is a null-ended C string used to identify the group of changes associated with a commitment boundary. It cannot be longer than 4000 bytes.

**Note:** The *cmtid* parameter string must be EBCIDIC, even if the program is compiled using LOCALETYPE(\*LOCALEUTF).

The \_Rcommit() function applies to database and DDM files.

### Return Value

The \_Rcommit() function returns 1 if the operation is successful or zero if the operation is unsuccessful. The value of errno may be set to EIOERROR (a non-recoverable I/O error occurred) or EIORECERR (a recoverable I/O error occurred).

See Table 12 on page 485 and Table 14 on page 489 for errno settings.

Example that uses Rcommit()

```
#include <stdio.h>
#include <recio.h>
#include <stdlib.h>
#include <string.h>
int main(void)
             buf[40];
 char
 int
             rc = 1;
  RFILE
             *purf;
 _RFILE
             *dailyf;
 /* Open purchase display file and daily transaction file
 if ( ( purf = _Ropen ( "MYLIB/T1677RD3", "ar+,indicators=y" )) == NULL )
      printf ( "Display file did not open.\n" );
      exit ( 1 );
 if ( ( dailyf = _Ropen ( "MYLIB/T1677RDA", "wr,commit=y") ) == NULL )
      printf ( "Daily transaction file did not open.\n" );
      exit ( 2 );
 }
 /* Select purchase record format */
 _Rformat ( purf, "PURCHASE" );
  /* Invite user to enter a purchase transaction.
                                                                      */
 /* The _Rwrite function writes the purchase display.
  _Rwrite ( purf, "", 0 );
 _Rreadn ( purf, buf, sizeof(buf), __DFT );
 /* Update daily transaction file
 rc = (( Rwrite ( dailyf, buf, sizeof(buf) ))->num bytes );
 \slash\hspace{-0.05cm} If the databases were updated, then commit the transaction.
                                                                      */
 /* Otherwise, rollback the transaction and indicate to the
  /* user that an error has occurred and end the application.
 if (rc)
    {
        _Rcommit ( "Transaction complete" );
 else
    {
        Rrollbck ( );
        _Rformat ( purf, "ERROR" );
  Rclose ( purf );
  Rclose ( dailyf );
```

• "\_Rrollbck() — Roll Back Commitment Control Changes" on page 300

## \_Rdelete() —Delete a Record

## **Format**

```
#include <recio.h>
RIOFB T * Rdelete( RFILE *fp);
```

Language Level: ILE C Extension

Threadsafe: Yes.

## Description

The \_Rdelete() function deletes the record that is currently locked for update in the file specified by *fp*. After the delete operation, the record is not locked. The file must be open for update.

A record is locked for update by reading or locating to it unless \_\_NO\_LOCK is specified on the read or locate option. If the \_\_NO\_POSITION option is specified on the locate operation that locked the record, the record deleted may not be the record that the file is currently positioned to.

This function is valid for database and DDM files.

### Return Value

The  $\_$ Rdelete() function returns a pointer to the  $\_$ RIOFB $\_$ T structure associated with fp. If the operation is successful, the num $\_$ bytes field contains 1. If the operation is unsuccessful, the num $\_$ bytes field contains zero.

The value of errno may be set to:

### Value Meaning

### **ENOTDLT**

The file is not open for delete operations.

### **EIOERROR**

A non-recoverable I/O error occurred.

### EIORECERR

A recoverable I/O error occurred.

See Table 12 on page 485 and Table 14 on page 489 for errno settings.

Example that uses \_Rdelete()

```
#include <stdio.h>
#include <stdlib.h>
#include <recio.h>
int main(void)
    RFILE
                *fp;
    XXOPFB T
                *opfb;
    /* Open the file for processing in arrival sequence.
    if (( fp = _Ropen ( "MYLIB/T1677RD1", "rr+, arrseq=Y" )) == NULL )
        printf ( "Open failed\n" );
        exit (1);
    /* Get the library and file names of the file opened.
                                                                      */
    opfb = _Ropnfbk ( fp );
   printf ( "Library: %10.10s\nFile:
                                         %10.10s\n",
              opfb->library_name,
              opfb->file name);
    /* Get the first record.
                                                                      */
    _Rreadf ( fp, NULL, 20, __DFT );
   printf ("First record: \frac{10.10s}{n}, *(fp->in buf));
    /* Delete the first record.
    _Rdelete ( fp );
    _Rclose (fp);
```

• "\_Rrlslck() — Release a Record Lock" on page 299

## \_Rdevatr() —Get Device Attributes

#### **Format**

```
#include <recio.h>
#include <xxfdbk.h>
_XXDEV_ATR_T *_Rdevatr(_RFILE *fp, char *dev);
```

Language Level: ILE C Extension

Threadsafe: No.

## Description

The \_Rdevatr() function returns a pointer to a copy of the device attributes feedback area for the file pointed to by *fp*, and the device specified by *dev*.

The *dev* parameter is a null-ended C string. The device name must be specified in uppercase.

**Note:** The *dev* parameter string must be EBCIDIC, even if the program is compiled using LOCALETYPE(\*LOCALEUTF).

The \_Rdevatr() function is valid for display and ICF files.

### Return Value

The Rdevatr() function returns NULL if an error occurs.

See Table 12 on page 485 and Table 14 on page 489 for errno settings.

### Example that uses \_Rdevatr()

```
#include <stdio.h>
#include <recio.h>
#include <string.h>
#include <stdlib.h>
int main(int argc, char ** argv)
    RFILE *fp; /* File pointer
    RIOFB T *rfb; /*Pointer to the file's feedback structure
    _XXIOFB_T *iofb; /* Pointer to the file's feedback area
   _XXDEV_ATR_T *dv_atr; /* Pointer to a copy of the file's device
                           /* attributes feedback area
    /* Open the device file.
   if (( fp = _Ropen ( "MYLIB/T1677RD2", "ar+" )) == NULL )
       printf ( "Could not open file\n" );
       exit (1);
    dv_atr = _Rdevatr (fp, argv[1]);
    if (dv atr == NULL)
      printf("Error occurred getting device attributes for %s.\n",
    Rclose (fp);
```

### **Related Information**

- "\_Racquire() —Acquire a Program Device" on page 240
- "\_Rrelease() Release a Program Device" on page 297

## realloc() — Change Reserved Storage Block Size

## Format

```
#include <stdlib.h>
void *realloc(void *ptr, size t size);
```

Language Level: ANSI

Threadsafe: Yes.

### Description

The realloc() function changes the size of a previously reserved storage block. The *ptr* argument points to the beginning of the block. The *size* argument gives the new size of the block, in bytes. The contents of the block are unchanged up to the shorter of the new and old sizes.

If the *ptr* is NULL, realloc() reserves a block of storage of *size* bytes. It does not necessarily give all bits of each element an initial value of 0.

If *size* is 0 and the *ptr* is not NULL, realloc() frees the storage allocated to *ptr* and returns NULL

### Return Value

The realloc() function returns a pointer to the reallocated storage block. The storage location of the block may be moved by the realloc() function. Thus, the ptr argument to the realloc() function is not necessarily the same as the return value.

If size is 0, the realloc() function returns NULL. If there is not enough storage to expand the block to the given size, the original block is unchanged and the realloc() function returns NULL.

The storage to which the return value points is aligned for storage of any type of object.

To use **Teraspace** storage instead of heap storage without changing the C source code, specify the TERASPACE(\*YES \*TSIFC) parameter on the CRTCMOD compiler command. This maps the realloc() library function to C TS realloc(), its Teraspace storage counterpart. The maximum amount of Teraspace storage that can be allocated by each call to \_C\_TS\_realloc() is 2GB - 240, or 214743408 bytes. For additional information about Teraspace, see the ILE Concepts manual.

## Example that uses realloc()

This example allocates storage for the prompted size of array and then uses realloc() to reallocate the block to hold the new size of the array. The contents of the array are printed after each allocation.

```
#include <stdio.h>
#include <stdlib.h>
int main(void)
 long * array;
                  /* start of the array */
 long * ptr;
                 /* pointer to array */
                /* index variable */
 int i;
 int num1, num2; /* number of entries of the array */
 void print_array( long *ptr_array, int size);
 printf( "Enter the size of the array\n" );
 scanf( "%i", &num1);
 /* allocate num1 entries using malloc() */
 if ( (array = (long *) malloc( num1 * sizeof( long ))) != NULL )
     for ( ptr = array, i = 0; i < num1; ++i ) /* assign values */
        *ptr++ = i;
     print array( array, num1 );
    printf("\n");
 else { /* malloc error */
   perror( "Out of storage" );
   abort();
 /* Change the size of the array ... */
 printf( "Enter the size of the new array\n" );
 scanf("%i", &num2);
 if ( (array = (long *) realloc( array, num2* sizeof( long ))) != NULL )
     for ( ptr = array + num1, i = num1; i <= num2; ++i )
       *ptr++ = i + 2000; /* assign values to new elements */
    print_array( array, num2 );
 else { /* realloc error */
   perror( "Out of storage" );
   abort();
void print array( long * ptr array, int size )
 int i;
 long * index = ptr array;
 printf("The array of size %d is:\n", size);
 for ( i = 0; i < size; ++i ) /* print the array out
                                                                 */
   printf( " array[%i] = %li\n", i, ptr_array[i]);
/**** If the initial value entered is 2 and the second value entered
     is 4, then the expected output is:
Enter the size of the array
The array of size 2 is:
 array[0] = 0
 array[1] = 1
Enter the size of the new array
The array of size 4 is:
 array[0] = 0
 array[ 1 ] = 1
 array[2] = 2002
 array[3] = 2003
                                                                  */
```

- "calloc() Reserve and Initialize Storage" on page 57
- "free() Release Storage Blocks" on page 118
- "malloc() Reserve Storage Block" on page 180

# regcomp() — Compile Regular Expression

### **Format**

#include <regex.h>
int regcomp(regex\_t \*preg, const char \*pattern, int cflags);

Language Level: XPG4

Threadsafe: Yes.

## Description

The regcomp() function compiles the source regular expression pointed to by *pattern* into an executable version and stores it in the location pointed to by *preg*. You can then use the regexec()function to compare the regular expression to other strings.

The *cflags* flag defines the attributes of the compilation process:

cflag	Description String
REG_ALT_NL	When LOCALETYPE(*LOCALE) is specified, the IFS newline character will be matched by regular expressions that match the newline character. When LOCALETYPE(*LOCALEUTF) is specified, the database newline character will be matched. The default behavior (REG_ALT_NL flag is not set) for LOCALETYPE(*LOCALE) is to match the database newline, and the default for LOCALETYPE(*LOCALEUTF) is to match the IFS newline. Note that for CCSID 1208 and CCSID 1232 the IFS newline character and the database newline character are the same.
REG_EXTENDED	Support extended regular expressions.
REG_NEWLINE	Treat new-line character as a special end-of-line character; it then establishes the line boundaries matched by the ] and \$ patterns, and can only be matched within a string explicitly using \n. (If you omit this flag, the new-line character is treated like any other character.)
REG_ICASE	Ignore case in match.
REG_NOSUB	Ignore the number of subexpressions specified in <i>pattern</i> . When you compare a string to the compiled pattern (using regexec()), the string must match the entire pattern. The regexec()function then returns a value that indicates only if a match was found; it does not indicate at what point in the string the match begins, or what the matching string is.

Regular expressions are a context-independent syntax that can represent a wide variety of character sets and character set orderings, which can be interpreted differently depending on the current locale. The functions regcomp(), regerror(), regexec(), and regfree() use regular expressions in a similar way to the UNIX® awk, ed, grep, and egrep commands.

**Note:** This function is not available when you specify LOCALETYPE(\*CLD) on the compilation command.

### Return Value

I

If the regcomp() function is successful, it returns 0. Otherwise, it returns an error code that you can use in a call to the regerror() function, and the content of *preg* is undefined.

## Example that uses regcomp()

```
#include <regex.h>
#include <stdio.h>
#include <stdlib.h>
int main(void)
  regex t
             preg;
  char
             *string = "a very simple simple simple string";
             *pattern = "\\(sim[a-z]le\\) \\1";
  char
  int
             rc;
  size t
             nmatch = 2;
  regmatch t pmatch[2];
  if (0 != (rc = regcomp(&preg, pattern, 0))) {
     printf("regcomp() failed, returning nonzero (%d)\n", rc);
     exit(EXIT_FAILURE);
  if (0 != (rc = regexec(&preg, string, nmatch, pmatch, 0))) {
     printf("Failed to match '%s' with '%s', returning %d.\n",
     string, pattern, rc);
  else {
     printf("With the whole expression, "
            "a matched substring \"%.*s\" is found at position %d to %d.\n",
            pmatch[\underline{0}].rm\_eo - pmatch[\underline{0}].rm\_so, \&string[pmatch[\underline{0}].rm so],
            pmatch[0].rm_so, pmatch[0].rm_eo - 1);
     printf("With the sub-expression, '
            "a matched substring \"%.*s\" is found at position %d to %d.\n",
            pmatch[1].rm_eo - pmatch[1].rm_so, "string[pmatch[1].rm_so],
            pmatch[1].rm so, pmatch[1].rm eo - 1);
  regfree(&preg);
  return 0;
   /*********************************
     The output should be similar to:
     With the whole expression, a matched substring "simple simple" is found
     at position 7 to 19.
     With the sub-expression, a matched substring "simple" is found
     at position 7 to 12.
```

- "regerror() Return Error Message for Regular Expression"
- "regexec() Execute Compiled Regular Expression" on page 253
- "regfree() Free Memory for Regular Expression" on page 256
- "<regex.h>" on page 12

## regerror() — Return Error Message for Regular Expression

### **Format**

```
#include <regex.h>
size t regerror(int errcode, const regex t *preg,
              char *errbuf, size_t errbuf_size);
```

Language Level: XPG4

Threadsafe: Yes.

## Description

The regerror() function finds the description for the error code errcode for the regular expression preg. The description for errcode is assigned to errbuf. The errbuf\_size value specifies the maximum message size that can be stored (the size of errbuf). The description strings for errcode are:

errcode	Description String
REG_NOMATCH	regexec() failed to find a match.
REG_BADPAT	Invalid regular expression.
REG_ECOLLATE	Invalid collating element referenced.
REG_ECTYPE	Invalid character class type referenced.
REG_EESCAPE	Last character in regular expression is a \.
REG_ESUBREG	Number in \digit invalid, or error.
REG_EBRACK	[] imbalance.
REG_EPAREN	\(\) or () imbalance.
REG_EBRACE	\{ \} imbalance.
REG_BADBR	Expression between \{ and \} is invalid.
REG_ERANGE	Invalid endpoint in range expression.
REG_ESPACE	Out of memory.
REG_BADRPT	?, *, or + not preceded by valid regular expression.
REG_ECHAR	Invalid multibyte character.
REG_EBOL	^ anchor not at beginning of regular expression.
REG_EEOL	\$ anchor not at end of regular expression.
REG_ECOMP	Unknown error occurred during regcomp() call.
REG_EEXEC	Unknown error occurred during regexec() call.

**Note:** This function is not available when you specify LOCALETYPE(\*CLD) on the compilation command.

### Return Value

| |

I

The regerror() returns the size of the buffer needed to hold the string that describes the error condition. The value of errno may be set to **ECONVERT** (conversion error).

## Example that uses regerror()

This example compiles an invalid regular expression, and prints an error message using the regerror() function.

```
#include <regex.htm>
#include <stdio.h>
#include <stdlib.h>
int main(void)
  regex_t preg;
      *pattern = "a[missing.bracket";
  char
  int
        buffer[100];
  char
  if (0 != (rc = regcomp(&preg, pattern, REG_EXTENDED))) {
    regerror(rc, &preg, buffer, 100);
    printf("regcomp() failed with '%s'\n", buffer);
    exit(EXIT FAILURE);
  return 0;
/********************
    The output should be similar to:
    regcomp() failed with '[] imbalance.'
  }
```

## **Related Information**

- "regcomp() Compile Regular Expression" on page 250
- "regexec() Execute Compiled Regular Expression"
- "regfree() Free Memory for Regular Expression" on page 256
- "<regex.h>" on page 12

## regexec() — Execute Compiled Regular Expression

### **Format**

Language Level: XPG4

Threadsafe: Yes.

Description

The regexec() function compares the null-ended *string* against the compiled regular expression preg to find a match between the two.

The *nmatch* value is the number of substrings in *string* that the regexec() function should try to match with subexpressions in preg. The array you supply for pmatch must have at least *nmatch* elements.

The regexec() function fills in the elements of the array *pmatch* with offsets of the substrings in string that correspond to the parenthesized subexpressions of the original pattern given to the regcomp() function to create preg. The zeroth element of the array corresponds to the entire pattern. If there are more than *nmatch* subexpressions, only the first *nmatch* - 1 are stored. If *nmatch* is 0, or if the REG\_NOSUB flag was set when *preg* was created with the regcomp() function, the regexec() function ignores the *pmatch* argument.

The eflags *flag* defines customizable behavior of the regexec() function:

errflag	Description String
REG_NOTBOL	Indicates that the first character of <i>string</i> is not the beginning of line.
REG_NOTEOL	Indicates that the first character of <i>string</i> is not the end of line.

When a basic or extended regular expression is matched, any given parenthesized subexpression of the original pattern could participate in the match of several different substrings of string. The following rules determine which substrings are reported in *pmatch*:

- 1. If subexpression *i* in a regular expression is not contained within another subexpression, and it participated in the match several times, then the byte offsets in *pmatch[i]* will delimit the last such match.
- 2. If subexpression *i* is not contained within another subexpression, and it did not participate in an otherwise successful match, the byte offsets in pmatch[i] will be -1. A subexpression does not participate in the match when any of following conditions are true:
  - \* or \{ \} appears immediately after the subexpression in a basic regular expression.
  - \*, ?, or { } appears immediately after the subexpression in an extended regular expression, and the subexpression did not match (matched 0 times).
  - I is used in an extended regular expression to select this subexpression or another, and the other subexpression matched.
- 3. If subexpression i is contained within another subexpression i, and i is not contained within any other subexpression that is contained within j, and a match of subexpression *j* is reported in *pmatch[j]*, then the match or non-match of subexpression *i* reported in *pmatch[i]* will be as described in 1. and 2. above, but within the substring reported in *pmatch[j]* rather than the whole string.
- 4. If subexpression *i* is contained in subexpression *j*, and the byte offsets in pmatch[j] are -1, then the offsets in pmatch[i] also will be -1.\
- 5. If subexpression i matched a zero-length string, then both byte offsets in pmatch[i] will be the byte offset of the character or null terminator immediately following the zero-length string.

If the REG\_NOSUB flag was set when *preg* was created by the regcomp() function, the contents of *pmatch* are unspecified. If the REG\_NEWLINE flag was set when *preg* was created, new-line characters are allowed in string.

**Note:** This function is not available when you specify LOCALETYPE(\*CLD) on the compilation command.

### Return Value

1

If a match is found, the regexec() function returns 0. If no match is found, the regexec() function returns REG\_NOMATCH. Otherwise, it returns a nonzero value indicating an error. A nonzero return value can be used in a call to the regerror() function.

## Example that uses regexec()

```
#include <regex.h>
#include <stdio.h>
#include <stdlib.h>
int main(void)
{
  regex t
            *string = "a very simple simple simple string";
  char
            *pattern = "\\(sim[a-z]le\\) \\1";
  char
  int
            rc:
  size t
            nmatch = 2;
  regmatch t pmatch[2];
  if (0 != (rc = regcomp(&preg, pattern, 0))) {
     printf("regcomp() failed, returning nonzero (%d)\n", rc);
     exit(EXIT FAILURE);
  if (0 != (rc = regexec(&preg, string, nmatch, pmatch, 0))) {
     printf("Failed to match '%s' with '%s', returning %d.\n",
     string, pattern, rc);
  else {
     printf("With the whole expression, "
           "a matched substring \"\%.*s\" is found at position %d to %d.\n",
           pmatch[0].rm_eo - pmatch[0].rm_so, &string[pmatch[0].rm_so],
           pmatch[0].rm so, pmatch[0].rm eo - 1);
     printf("With the sub-expression,
           "a matched substring \"%.*s\" is found at position %d to %d.\n",
           pmatch[1].rm_eo - pmatch[1].rm_so, &string[pmatch[1].rm_so],
           pmatch[1].rm_so, pmatch[1].rm_eo - 1);
  regfree(&preg);
  return 0:
The output should be similar to:
     With the whole expression, a matched substring "simple simple" is found
     at position 7 to 19.
     With the sub-expression, a matched substring "simple" is found
     at position 7 to 12.
  }
```

### **Related Information**

- "regcomp() Compile Regular Expression" on page 250
- "regerror() Return Error Message for Regular Expression" on page 252
- "regfree() Free Memory for Regular Expression"
- "<regex.h>" on page 12

## regfree() — Free Memory for Regular Expression

### **Format**

```
#include <regex.h>
void regfree(regex_t *preg);
```

Language Level: XPG4

Threadsafe: Yes.

## Description

The regfree() function frees any memory that was allocated by the regcomp()function to implement the regular expression *preg*. After the call to the regfree() function, the expression that is defined by *preg* is no longer a compiled regular or extended expression.

**Note:** This function is not available when you specify LOCALETYPE(\*CLD) on the compilation command.

### Return Value

There is no return value.

### Example that uses regfree()

This example compiles an extended regular expression.

```
#include <regex.h>
#include <stdio.h>
#include <stdlib.h>
int main(void)
  regex_t preg;
         *pattern = ".*(simple).*";
  int
  if (0 != (rc = regcomp(&preg, pattern, REG EXTENDED))) {
    printf("regcomp() failed, returning nonzero (%d)\n", rc);
     exit(EXIT FAILURE);
  reafree(&preg);
  printf("regcomp() is successful.\n");
  return 0;
/***********************************
    The output should be similar to:
    regcomp() is successful.
```

256

- "regcomp() Compile Regular Expression" on page 250
- "regerror() Return Error Message for Regular Expression" on page 252
- "regexec() Execute Compiled Regular Expression" on page 253
- "<regex.h>" on page 12

## remove() — Delete File

Ī

### **Format**

```
#include <stdio.h>
int remove(const char *filename);
```

## Language Level: ANSI

Threadsafe: Yes.

## Description

The remove() function deletes the file specified by *filename*. If the filename contains the member name, the member is removed or the file is deleted.

**Note:** You cannot remove a nonexistent file or a file that is open.

### Return Value

The remove() function returns 0 if it successfully deletes the file. A nonzero return value indicates an error.

The value of errno may be set to ECONVERT (conversion error).

## Example that uses remove()

When you call this example with a file name, the program attempts to remove that file. It issues a message if an error occurs.

```
#include <stdio.h>
int main(int argc, char ** argv)
{
  if ( argc != 2 )
    printf( "Usage: %s fn\n", argv[0] );
  else
    if ( remove( argv[1] ) != 0 )
        perror( "Could not remove file" );
}
```

### **Related Information**

- "fopen() Open Files" on page 100
- "rename() Rename File"
- "<stdio.h>" on page 14

## rename() — Rename File

### **Format**

```
#include <stdio.h>
int rename(const char *oldname, const char *newname);
```

Language Level: ANSI

Threadsafe: Yes.

## Description

The rename() function renames the file specified by *oldname* to the name given by *newname*. The *oldname* pointer must specify the name of an existing file. The *newname* pointer must not specify the name of an existing file. You cannot rename a file with the name of an existing file. You also cannot rename an open file.

The file formats that can be used to satisfy the new name depend on the format of the old name. The following table shows the valid file formats that can be used to specify the old file name and the corresponding valid file formats for the new name.

If the format for both new name and old name is lib/file(member), then the file cannot change. If the file name changes, rename will not work. For example, the following is not valid: lib/file1(member1) lib/file2(member1).

Old Name	New Name
lib/file(member)	lib/file(member), lib/file, file, file(member)
lib/file	lib/file, file
file	lib/file, file
file(member)	lib/file(member), lib/file, file, file(member)

### Return Value

The rename() function returns 0 if successful. On an error, it returns a nonzero value.

The value of errno may be set to ECONVERT (conversion error).

## Example that uses rename()

This example takes two file names as input and uses rename() to change the file name from the first name to the second name.

```
#include <stdio.h>
int main(int argc, char ** argv )
{
  if ( argc != 3 )
    printf( "Usage: %s old_fn new_fn\n", argv[0] );
  else if ( rename( argv[1], argv[2] ) != 0 )
    perror ( "Could not rename file" );
}
```

## **Related Information**

- "fopen() Open Files" on page 100
- "remove() Delete File" on page 257
- "<stdio.h>" on page 14

## rewind() — Adjust Current File Position

### **Format**

#include <stdio.h>
void rewind(FILE \*stream);

Language Level: ANSI

Threadsafe: Yes.

## Description

The rewind() function repositions the file pointer associated with *stream* to the beginning of the file. A call to the rewind() function is the same as:

```
(void)fseek(stream, OL, SEEK_SET);
```

except that the rewind() function also clears the error indicator for the stream.

The rewind() function is not supported for files opened with type=record.

#### Return Value

There is no return value.

The value of errno may be set to:

## Value Meaning

### **EBADF**

The file pointer or descriptor is not valid.

### **ENODEV**

Operation attempted on a wrong device.

## EIOERROR

A non-recoverable I/O error occurred.

## **EIORECERR**

A recoverable I/O error occurred.

## Example that uses rewind()

This example first opens a file myfile for input and output. It writes integers to the file, uses rewind() to reposition the file pointer to the beginning of the file, and then reads in the data.

- "fgetpos() Get File Position" on page 91
- "fseek() fseeko() Reposition File Position" on page 124
- "fsetpos() Set File Position" on page 126
- "ftell() ftello() Get Current Position" on page 128
- "<stdio.h>" on page 14

## \_Rfeod() —Force the End-of-Data

## Format

```
#include <recio.h>
int _Rfeod(_RFILE *fp);
```

Language Level: ILE C Extension

Threadsafe: Yes.

## Description

The \_Rfeod() function forces an end-of-data condition for a device or member associated with the file specified by *fp*. Any outstanding updates, deletes or writes that the system is buffering will be forced to nonvolatile storage. If a database file is open for input, any outstanding locks will be released.

The \_Rfeod() function positions the file to \*END unless the file is open for multi-member processing and the current member is not the last member in the file. If multi-member processing is in effect and the current member is not the last member in the file, \_Rfeod() will open the next member of the file and position it to \*START.

The \_Rfeod() function is valid for all types of files.

#### Return Value

The \_Rfeod() function returns 1 if multi-member processing is taking place and the next member has been opened. EOF is returned if the file is positioned to \*END. If the operation is unsuccessful, zero is returned. The value of errno may be set to EIOERROR (a non-recoverable error occurred) or EIORECERR (a recoverable I/O error occurred). See Table 12 on page 485 and Table 14 on page 489 for errno settings.

## Example that uses \_Rfeod()

```
#include <stdio.h>
#include <stdlib.h>
#include <recio.h>
int main(void)
    RFILE
           *in;
            new purchase[21] = "PEAR
                                           1002022244";
   char
    /* Open the file for processing in keyed sequence.
    if ( (in = Ropen("MYLIB/T1677RD4", "rr+, arrseq=N")) == NULL )
       printf("Open failed\n");
       exit(1);
    };
    /* Update the first record in the keyed sequence.
                                                                    */
    Rlocate(in, NULL, 0, FIRST);
    _Rupdate(in, new_purchase, 20);
    /* Force the end of data.
                                                                    */
    _Rfeod(in);
```

### **Related Information**

- "\_Racquire() —Acquire a Program Device" on page 240
- "\_Rfeov() —Force the End-of-File"

## \_Rfeov() —Force the End-of-File

## **Format**

```
#include <recio.h>
int _Rfeov(_RFILE *fp);
```

Language Level: ILE C Extension

Threadsafe: Yes.

### Description

The \_Rfeov() function forces an end-of-volume condition for a tape file that is associated with the file that is specified by *fp*. The \_Rfeov()function positions the file to the next volume of the file. If the file is open for output, the output buffers will be flushed.

The Rfeov() function is valid for tape files.

#### Return Value

The \_Rfeov() function returns 1 if the file has moved from one volume to the next. It will return EOF if it is called while processing the last volume of the file. It will return zero if the operation is unsuccessful. The value of errno may be set to EIOERROR (a non-recoverable error occurred) or EIORECERR (a recoverable I/O error occurred). See Table 12 on page 485 and Table 14 on page 489 for errno settings.

### Example that uses Rfeov()

```
#include <stdio.h>
#include <recio.h>
#include <stdlib.h>
int main(void)
    RFILE *tape;
    _RFILE *fp;
   char buf[92];
          i, feov2;
   /* Open source physical file containing C source.
    if (( fp = Ropen ( "QCSRC(T1677SRC)", "rr blkrcd=y" )) == NULL )
       printf ( "could not open C source file\n" );
       exit (1);
   /* Open tape file to receive C source statements
    if (( tape = Ropen ( "T1677TPF", "wr lrecl=92 blkrcd=y" )) == NULL )
       printf ( "could not open tape file\n" );
       exit (2);
    /* Read the C source statements, find their sizes
    /* and add them to the tape file.
   while (( _Rreadn ( fp, buf, sizeof(buf), __DFT )) -> num_bytes != EOF
)
       for ( i = sizeof(buf) - 1; buf[i] == ' ' && i > 12;
                                                                --i );
       i = (i == 12) ? 80 : (1-12);
       memmove( buf, buf+12, i );
       _Rwrite ( tape, buf, i );
    feov2 = Rfeov (fp);
    Rclose (fp);
    _Rclose ( tape );
```

### **Related Information**

- "\_Racquire() —Acquire a Program Device" on page 240
- "\_Rfeod() —Force the End-of-Data" on page 260

## Rformat() —Set the Record Format Name

### **Format**

```
#include <recio.h>
void _Rformat(_RFILE *fp, char *fmt);
```

Language Level: ILE C Extension

Threadsafe: Yes.

## Description

The \_Rformat() function sets the record format to *fmt* for the file specified by *fp*.

The *fmt* parameter is a null-ended C string. The *fmt* parameter must be in uppercase.

**Note:** The *fmt* parameter string must be EBCIDIC, even if the program is compiled using LOCALETYPE(\*LOCALEUTF).

The \_Rformat() function is valid for multi-format logical database, DDM files, display, ICF and printer files.

### Return Value

The \_Rformat() function returns void. See Table 12 on page 485 and Table 14 on page 489 for errno settings.

Example that uses \_Rformat()

This example shows how \_Rformat() is used.

```
#include <stdio.h>
#include <recio.h>
#include <stdlib.h>
#include <string.h>
int main(void)
             buf[40];
 char
 int
             rc = 1;
  RFILE
             *purf;
 _RFILE
             *dailyf;
 /* Open purchase display file and daily transaction file
 if ( ( purf = _Ropen ( "MYLIB/T1677RD3", "ar+,indicators=y" )) == NULL )
      printf ( "Display file did not open.\n" );
      exit (1);
 if ( ( dailyf = _Ropen ( "MYLIB/T1677RDA", "wr,commit=y") ) == NULL )
      printf ( "Daily transaction file did not open.\n" );
      exit ( 2 );
 /* Select purchase record format */
 _Rformat ( purf, "PURCHASE" );
  /* Invite user to enter a purchase transaction.
 /* The _Rwrite function writes the purchase display.
  _Rwrite ( purf, "", 0 );
 _Rreadn ( purf, buf, sizeof(buf), __DFT );
 /* Update daily transaction file
 rc = (( Rwrite ( dailyf, buf, sizeof(buf) ))->num bytes );
 \slash\hspace{-0.05cm} If the databases were updated, then commit the transaction.
                                                                     */
 /* Otherwise, rollback the transaction and indicate to the
  /* user that an error has occurred and end the application.
 if (rc)
    {
        _Rcommit ( "Transaction complete" );
  else
    {
        Rrollbck ( );
        _Rformat ( purf, "ERROR" );
  Rclose ( purf );
  Rclose (dailyf);
```

• "\_Ropen() — Open a Record File for I/O Operations" on page 271

## \_Rindara() —Set Separate Indicator Area

### **Format**

```
#include <recio.h>
void _Rindara(_RFILE *fp, char *indic_buf);
```

Language Level: ILE C Extension

Threadsafe: No.

## Description

The \_Rindara() function registers *indic\_buf* as the separate indicator area to be used by the file specified by *fp*. The file must be opened with the keyword indicators=Y on the \_Ropen() function. The DDS for the file should specify also that a separate indicator area is to be used. It is generally best to initialize a separate indicator area explicitly with '0' (character) in each byte.

**Note:** The *indic\_buf* parameter string must be EBCIDIC, even if the program is compiled using LOCALETYPE(\*LOCALEUTF).

The \_Rindara() function is valid for display, ICF, and printer files.

### Return Value

1

The \_Rindara() function returns void. See Table 12 on page 485 and Table 14 on page 489 for errno settings.

Example that uses \_Rindara()

```
#include <stdio.h>
#include <recio.h>
#include <stdlib.h>
#include <string.h>
#define PF03
#define IND OFF '0'
#define IND_ON '1'
int main(void)
 char
            buf[40];
 int
            rc = 1;
  SYSindara ind area;
  RFILE
            *purf;
            *dailyf;
 /* Open purchase display file and daily transaction file
 if ( ( purf = _Ropen ( "MYLIB/T1677RD3", "ar+,indicators=y" )) == NULL )
     printf ( "Display file did not open.\n" );
     exit ( 1 );
 if ( ( dailyf = Ropen ( "MYLIB/T1677RDA", "wr,commit=y") ) == NULL )
     printf ( "Daily transaction file did not open.\n" );
     exit (2);
 /* Associate separate indicator area with purchase file
                                                                    */
  _Rindara ( purf, ind_area );
 /* Select purchase record format */
  Rformat (purf, "PURCHASE");
 7* Invite user to enter a purchase transaction.
 /* The _Rwrite function writes the purchase display.
  _Rwrite ( purf, "", 0 );
  Rreadn ( purf, buf, sizeof(buf), DFT );
 /* While user is entering transactions, update daily and
  /* monthly transaction files.
 while ( rc && ind_area[PF03] == IND_OFF )
    rc = (( Rwrite ( dailyf, buf, sizeof(buf) ))->num bytes );
  /* If the databases were updated, then commit transaction
  /* otherwise, rollback the transaction and indicate to the
  /* user that an error has occurred and end the application.
   if (rc)
        Rcommit ( "Transaction complete" );
    else
        _Rrollbck ();
       _Rformat ( purf, "ERROR" );
    Rwrite ( purf, "", 0 );
    _Rreadn ( purf, buf, sizeof(buf), __DFT );
  _Rclose ( purf );
  _Rclose ( dailyf );
```

• "\_Ropen() — Open a Record File for I/O Operations" on page 271

## \_Riofbk() —Obtain I/O Feedback Information

**Format** 

```
#include <recio.h>
#include <xxfdbk.h>
_XXIOFB_T *_Riofbk(_RFILE *fp);
```

### Language Level: ILE C Extension

Threadsafe: Yes.

## Description

The \_Riofbk() function returns a pointer to a copy of the I/O feedback area for the file that is specified by *fp*.

The \_Riofbk() function is valid for all types of files.

### Return Value

The \_Riofbk() function returns NULL if an error occurs. See Table 12 on page 485 and Table 14 on page 489 for errno settings.

## Example that uses \_Riofbk()

```
#include <stdio.h>
#include <recio.h>
#include <string.h>
#include <stdlib.h>
typedef struct {
   char name[20];
    char address[25];
} format1;
typedef struct {
    char name[8];
    char password[10];
} format2;
typedef union {
    format1 fmt1;
    format2 fmt2;
} formats;
int main(void)
    _RFILE *fp; /* File pointer
    _RIOFB_T *rfb; /*Pointer to the file's feedback structure
                                                                        */
    XXIOFB T *iofb; /* Pointer to the file's feedback area
                                                                        */
    formats buf, in_buf, out_buf; /* Buffers to hold data
/* Open the device file.
    if (( fp = _Ropen ( "MYLIB/T1677RD2", "ar+" )) == NULL )
        printf ( "Could not open file\n" );
        exit (1);
    }
        Racquire ( fp,"DEVICE1" );
                                        /* Acquire another device. Replace
*/
                                    /* with actual device name.
    Rformat ( fp,"FORMAT1" );
                                    /* Set the record format for the
                                                                        */
                                    /* display file.
                                                                        */
    rfb = Rwrite ( fp, "", 0 ); /* Set up the display.
    Rpgmdev (fp, "DEVICE2"); /* Change the default program device. */
                                 /* Replace with actual device name.
    Rformat ( fp,"FORMAT2" );
                                 /* Set the record format for the
                                                                        */
                                 /* display file.
                                                                        */
   rfb = _Rwrite ( fp, "", 0 ); /* Set up the display.
rfb = _Rwriterd ( fp, &buf, sizeof(buf) );
                                                                        */
    rfb = Rwrread ( fp, &in_buf, sizeof(in_buf), &out_buf,
```

• "\_Ropnfbk() — Obtain Open Feedback Information" on page 275

## \_Rlocate() —Position a Record

### **Format**

```
#include <recio.h>
RIOFB T * Rlocate( RFILE *fp, void *key, int klen rrn, int opts);
```

Language Level: ILE C Extension

**Threadsafe:** Yes. However, if the file pointer is passed among threads, the I/O feedback area is shared among those threads.

### Description

The \_Rlocate() function positions to the record in the file associated with fp and specified by the key, klen\_rrn and opts parameters. The \_Rlocate() function locks the record specified by the key, klen\_rrn and opts parameters unless \_\_NO\_LOCK is specified.

**Note:** The *key* parameter string must be EBCIDIC, even if the program is compiled using LOCALETYPE(\*LOCALEUTF).

The \_Rlocate() function is valid for database and DDM files that are opened with the \_Ropen() function. The following are valid parameters of the \_Rlocate()function.

*key* Points to a string containing the key fields to be used for positioning. *klen\_rrn* 

Specifies the length of the key that is used if positioning by key or the relative record number if positioning by relative record number.

*opts* Specifies positioning options to be used for the locate operation. The possible macros are:

\_\_DFT

Default to \_\_KEY\_EQ and lock the record for update if the file is open for updating.

### END

Positions to just after the last record in a file. There is no record that is associated with this position.

### \_\_END\_FRC

Positions to just after the last record in a file. All buffered changes are made permanent. There is no record that is associated with this position.

### \_\_FIRST

Positions to the first record in the access path that is currently being used by *fp*. The *key* parameter is ignored.

### \_\_KEY\_EQ

Positions to the first record with the specified key.

### \_\_KEY\_GE

Positions to the first record that has a key greater than or equal to the specified key.

### \_\_KEY\_GT

Positions to the first record that has a key greater than the specified key.

### KEY LE

Positions to the first record that has a key less than or equal to the specified key.

### \_\_KEY\_LT

Positions to the first record that has a key less than the specified key.

### \_\_KEY\_NEXTEQ

Positions to the next record that has a key equal to the key value with a length of *klen\_rrn*, at the current position. The *key* parameter is ignored.

### \_\_KEY\_NEXTUNQ

Positions to the next record with a unique key from the current position in the access path. The *key* parameter is ignored.

## \_\_KEY\_PREVEQ

Positions to the previous record with a key equal to the key value with a length of *klen\_rrn*, at the current position. The *key* parameter is ignored.

### \_\_KEY\_PREVUNQ

Positions to the previous record with a unique key from the current position in the access path. The *key* parameter is ignored.

## \_\_LAST

Positions to the last record in the access path that is currently being used by *fp*. The *key* parameter is ignored.

### \_\_NEXT

Positions to the next record in the access path that is currently being used by *fp*. The *key* parameter is ignored.

### \_\_PREVIOUS

Positions to the previous record in the access path that is currently being used by *fp*. The *key* parameter is ignored.

### \_RRN\_EQ

Positions to the record that has the relative record number specified on the *klen\_rrn* parameter.

### \_\_START

Positions to just before the first record in the file. There is no record that is associated with this position.

### \_\_START\_FRC

Positions to just before the first record in a file. There is no record that is associated with this position. All buffered changes are made permanent.

### \_\_DATA\_ONLY

Positions to data records only. Deleted records will be ignored.

### \_\_KEY\_NULL\_MAP

The NULL key map is to be considered when locating to a record by key.

## \_\_NO\_LOCK

The record that is positioned will not be locked.

### NO POSITION

The position of the file is not changed, but the located record will be locked if the file is open for update.

### PRIOR

Positions to just before the requested record.

If you specify the start and end options (\_\_START, \_\_START\_FRC, \_\_END or \_\_END\_FRC) with any other options, the other options are ignored.

If you are positioned to \_\_START or \_\_END and perform a \_Rreads operation, errno is set to EIOERROR.

### Return Value

The \_Rlocate() function returns a pointer to the \_RIOFB\_T structure associated with fp. If the \_Rlocate() operation is successful, the num\_bytes field contains 1. If \_START, \_START\_FRC, \_END or \_END\_FRC are specified, the num\_bytes field is set to EOF. If the \_Rlocate() operation is unsuccessful, the num\_bytes field contains zero. The key and rrn fields are updated, and the key field will contain the complete key even if a partial key is specified.

The value of errno may be set to:

Table 5.

Value	Meaning
EBADKEYLN	The key length that is specified is not valid.
ENOTREAD	The file is not open for read operations
EIOERROR	A non-recoverable I/O error occurred.
EIORECERR	A recoverable I/O error occurred.

See Table 12 on page 485 and Table 14 on page 489 for errno settings.

## Example that uses Rlocate()

```
#include <stdio.h>
#include <stdlib.h>
#include <recio.h>
int main(void)
    RFILE
            *in;
            new_purchase[21] = "PEAR
                                           1002022244";
    char
   /* Open the file for processing in keyed sequence.
                                                                     */
    if ( (in = Ropen("MYLIB/T1677RD4", "rr+, arrseq=N")) == NULL )
        printf("Open failed\n");
        exit(1);
    };
   /* Update the first record in the keyed sequence.
                                                                     */
    Rlocate(in, NULL, 0, FIRST);
   _Rupdate(in, new_purchase, 20);
    /* Force the end of data.
                                                                     */
    Rfeod(in);
    _Rclose(in);
```

### **Related Information**

• "\_Ropen() — Open a Record File for I/O Operations"

## \_Ropen() — Open a Record File for I/O Operations

#### **Format**

```
#include <recio.h>
_RFILE *_Ropen(const char * filename, const char * mode, ...);
```

Language Level: ILE C Extension

Threadsafe: Yes.

Description

The \_Ropen() function opens the record file specified by *filename* according to the *mode* parameter, which may be followed by optional parameters, if the *varparm* keyword parameter is specified in the *mode* parameter. The open mode and keyword parameters may be separated by a comma and one or more spaces. The \_Ropen() function does not dynamically create database files for you. All of the files you refer to in the \_Ropen() function must exist, or the open operation will fail.

Files that are opened by the \_Ropen() function are closed implicitly when the activation group they are opened in, is ended. If a pointer to a file opened in one activation group is passed to another activation group and the opening activation group is ended, the file pointer will no longer be valid.

The Ropen() function applies to all types of files. The filename variable is any valid iSeries system file name.

The *mode* parameter specifies the type of access that is requested for the file. It contains an open mode that is followed by optional keyword parameters. The mode parameter may be one of the following values:

## Mode Description

- Open an existing file for reading records. rr
- Open an existing file for writing records. If the file contains data, the wr content is cleared unless the file is a logical file.
- Open an existing file for writing records to the end of the file (append). ar
- rr+ Open an existing file for reading, writing or updating records.
- Open an existing file for reading, writing or updating records. If the file wr+ contains data, the content is cleared unless the file is a logical file.
- Open an existing file for reading and writing records. All data is written to ar+ the end of the file.

The *mode* may be followed by any of the following keyword parameters:

### Keyword

### Description

## arrseq=value

Where value can be:

- Y Specifies that the file is processed in arrival sequence.
- N Specifies that the file is processed using the access path that is used when the file was created. This is the default.

### **blkrcd=**value

Where value can be:

- Y Performs record blocking. The iSeries system determines the most efficient block size for you. This parameter is valid for database, DDM, diskette and tape files. It is only valid for files opened for input-only or output-only (modes rr, wr, or ar).
- Ν Does not perform record blocking. This is the default.

#### ccsid=value

Specifies the CCSID that is used for translation of the file. The default is 0 which indicates that the job CCSID is used.

### commit=value

Where value can be:

- Y Specifies that the database file is opened under commitment control. Commitment control must have been set up prior to this.
- Specifies that the database file is not opened under commitment control. This is the default.

### dupkey=value

value can be:

- Y Duplicate key values will be flagged in the \_RIOFB\_T structure.
- N Duplicate key values will not be flagged. This is the default.

#### indicators=value

Indicators are valid for printer, display, and ICF files. value can be:

- Y The indicators that are associated with the file are returned in a separate indicator area instead of in the I/O buffers.
- N The indicators are returned in the I/O buffers. This is the default.

### lrecl=value

The length, in bytes, for fixed length records, and the maximum length for variable length records. This parameter is valid for diskette, display, printer, tape, and save files.

## nullcap=value

Where value can be:

- Y The program is capable of handling null fields in records. This is valid for database and DDM files.
- N The program cannot handle null fields in records. This is the default.

### riofb=value

Where value can be:

- Y All fields in the \_RIOFB\_T structure are updated by any I/O operation that returns a pointer to the \_RIOFB\_T structure. However, the blk\_filled\_by field is not updated when using the \_Rreadk function. This is the default.
- N Only the num\_bytes field in the \_RIOFB\_T structure is updated.

#### rtncode=value

Where value can be:

- Y Use this option to bypass exception generation and handling. This will improve performance in the end-of-file and record-not-found cases. If the end-of-file is encountered, num\_bytes will be set to EOF, but no errno values will be generated. If no record is found, num\_bytes will be set to zero, and errno will be set to EIORECERR. This parameter is only valid for database and DDM files. For DDM files, num\_bytes is not updated for \_Rfeod.
- N The normal exception generation and handling process will occur for the cases of end-of-file and record-not-found. This is the default.

### secure=value

Where value can be:

- Y Secures the file from overrides.
- N Does not secure the file from overrides. This is the default.

## splfname=(value)

For spooled output only. Where value can be:

\*FILE The name of the printer file is used for the spooled output file name.

### spool-file-name

Specify the name of the spooled output file. A maximum of 10 characters can be used.

### usrdta=(value)

To specify, for spooled output only, user-specified data that identifies the

#### user-data

Specify up to 10 characters of user-specified text.

### varparm=(list)

Where (list) is a list of optional keywords indicating which optional parameters will be passed to \_Ropen(). The order of the keywords within the list indicates the order that the optional parameters will appear after the *mode* parameter. The following is a valid optional keyword:

**lvlchk** The lvlchk keyword is used in conjunction with the lvlchk option on #pragma mapinc. When this keyword is used, a pointer to an object of type \_LVLCHK\_T (generated by #pragma mapinc) must be specified after the mode parameter on the \_Ropen() function. For more details on this pointer, see the lylchk option of #pragma mapinc in the WebSphere Development Studio: ILE C/C++ Programmer's Guide.

### vlr=value

Variable length record, where value is the minimum length of bytes of a record to be written to the file. The value can equal -1, or range from 0 to the maximum record length of the file. This parameter is valid for database and DDM files.

When VLR processing is required, \_Ropen() will set min\_length field. If the default value is not used, the minimum value that is provided by the user will be directly copied into min\_length field. If the default value is specified, Ropen() gets the minimum length from DB portion of the open data path.

### Return Value

The Ropen() function returns a pointer to a structure of type \_RFILE if the file is opened successfully. It returns NULL if opening the file is unsuccessful.

The value of errno may be set to:

### Value Meaning

### **EBADMODE**

The file mode that is specified is not valid.

### **EBADNAME**

The file name that is specified is not valid.

## **ECONVERT**

A conversion error occurred.

#### **ENOTOPEN**

The file is not open.

### **EIOERROR**

A non-recoverable I/O error occurred.

### **EIORECERR**

A recoverable I/O error occurred.

See Table 12 on page 485 and Table 14 on page 489 for errno settings.

## Example that uses Ropen()

### **Related Information**

- "\_Rclose() —Close a File" on page 241
- "<recio.h>" on page 8

## \_Ropnfbk() — Obtain Open Feedback Information

### **Format**

```
#include <recio.h>
#include <xxfdbk.h>
_XXOPFB_T *_Ropnfbk(_RFILE *fp);
```

Language Level: ILE C Extension

Threadsafe: Yes.

## Description

The \_Ropnfbk() function returns a pointer to a copy of the open feedback area for the file that is specified by *fp*.

The \_Ropnfbk() function is valid for all types of files.

### Return Value

The \_Ropnfbk() function returns NULL if an error occurs. See Table 12 on page 485 and Table 14 on page 489 for errno settings.

Example that uses \_Ropnfbk()

```
#include <stdio.h>
#include <stdlib.h>
#include <recio.h>
int main(void)
    RFILE
               *fp;
    XXOPFB T
               *opfb;
    /* Open the file for processing in arrival sequence.
    if (( fp = _Ropen ( "MYLIB/T1677RD1", "rr+, arrseq=Y" )) == NULL )
       printf ( "Open failed\n" );
       exit (1);
    /* Get the library and file names of the file opened.
                                                                     */
   opfb = _Ropnfbk ( fp );
   printf ( "Library: %10.10s\nFile:
                                        %10.10s\n",
             opfb->library_name,
             opfb->file name);
    Rclose (fp);
```

• "\_Rupfb() — Provide Information on Last I/O Operation" on page 304

## \_Rpgmdev() — Set Default Program Device

### **Format**

```
#include <recio.h>
int Rpgmdev(RFILE *fp, char *dev);
```

Language Level: ILE C Extension

Threadsafe: No.

## Description

The Rpgmdev() function sets the current program device for the file that is associated with fp to dev. You must specify the device in uppercase.

The *dev* parameter is a null-ended C string.

Note: The dev parameter string must be EBCIDIC, even if the program is compiled using LOCALETYPE(\*LOCALEUTF).

The \_Rpgmdev() function is valid for display, ICF, and printer files.

### Return Value

The \_Rpgmdev() function returns 1 if the operation is successful or zero if the device specified has not been acquired for the file. See Table 12 on page 485 and Table 14 on page 489 for errno settings.

Example that uses \_Rpgmdev()

```
#include <stdio.h>
#include <recio.h>
#include <string.h>
#include <stdlib.h>
typedef struct {
    char name [20];
    char address[25];
} format1;
typedef struct {
    char name[8];
    char password[10];
} format2;
typedef union {
    format1 fmt1;
    format2 fmt2;
} formats;
int main(void)
    RFILE *fp; /* File pointer
    RIOFB T *rfb; /*Pointer to the file's feedback structure
    formats buf, in buf, out buf; /* Buffers to hold data
    /* Open the device file.
                                                                      */
    if (( fp = _Ropen ( "MYLIB/T1677RD2", "ar+" )) == NULL )
        printf ( "Could not open file\n" );
       exit ( 1 );
    Rpgmdev (fp, "DEVICE2");/* Change the default program device.
                              /* Replace with actual device name.
    _Rformat ( fp, "FORMAT2" ); /* Set the record format for the
                                 /* display file.
    rfb = _Rwrite ( fp, "", 0 ); /* Set up the display.
                                                                      */
   rfb = Rwriterd (fp, &buf, sizeof(buf));
    rfb = Rwrread (fp, &in buf, sizeof(in buf), &out buf,
                     sizeof(out buf ));
    /* Continue processing.
                                                                      */
    Rclose (fp);
Related Information
```

- "\_Racquire() —Acquire a Program Device" on page 240
- "\_Rrelease() Release a Program Device" on page 297

# \_Rreadd() — Read a Record by Relative Record Number

#### **Format**

```
#include <recio.h>
_RIOFB_T *_Rreadd (_RFILE *fp, void *buf, size_t size,
                            int opts, long rrn);
```

## Language Level: ILE C Extension

Threadsafe: Yes. However, if the file pointer is passed among threads, the I/O feedback area is shared among those threads.

## Description

The Rreadd() function reads the record that is specified by rrn in the arrival sequence access path for the file that is associated with fp. The \_Rreadd() function locks the record specified by the rrn unless \_\_NO\_LOCK is specified. If the file is a keyed file, the keyed access path is ignored. Up to size number of bytes are copied from the record into buf (move mode only).

The following parameters are valid for the \_Rreadd() function.

- buf Points to the buffer where the data that is read is to be stored. If locate mode is used, this parameter must be set to NULL.
- Specifies the number of bytes that are to be read and stored in buf. If locate size mode is used, this parameter is ignored.
- The relative record number of the record to be read. rrn
- Specifies the processing and access options for the file. The possible opts options are:

## DFT

If the file is opened for updating, then the record being read is locked for update. The previously locked record will no longer be locked.

#### NO LOCK

Does not lock the record being positioned to.

The Rreadd() function is valid for database, DDM and display (subfiles) files.

#### Return Value

The Rreadd() function returns a pointer to the \_RIOFB\_T structure associated with fp. If the \_Rreadd() operation is successful the num\_bytes field is set to the number of bytes transferred from the system buffer to the user's buffer (move mode) or the record length of the file (locate mode). If blkrcd=Y and riofb=Y are specified, the blk\_count and the blk\_filled\_by fields of the \_RIOFB\_T structure are updated. The key and rrn fields are also updated. If the file associated with fp is a display file, the sysparm field is updated. If it is unsuccessful, the num\_bytes field is set to a value less than *size* and errno will be changed.

The value of errno may be set to:

#### Value Meaning

## **ENOTREAD**

The file is not open for read operations.

#### **ETRUNC**

Truncation occurred on an I/O operation.

#### **EIOERROR**

A non-recoverable I/O error occurred.

#### **EIORECERR**

A recoverable I/O error occurred.

See Table 12 on page 485 and Table 14 on page 489 for errno settings.

## Example that uses \_Rreadd()

```
#include <stdio.h>
#include <stdlib.h>
#include <recio.h>
int main(void)
    RFILE
               *fp;
   XXOPFB T *opfb;
    /* Open the file for processing in arrival sequence.
    if (( fp = _Ropen ( "MYLIB/T1677RD1", "rr+, arrseq=Y" )) == NULL )
       printf ( "Open failed\n" );
       exit (1);
    /* Get the library and file names of the file opened.
                                                                    */
   opfb = _Ropnfbk ( fp );
   printf ( "Library: %10.10s\nFile:
                                       %10.10s\n",
             opfb->library name,
             opfb->file name);
   /* Get the second record.
                                                                     */
    _Rreadd ( fp, NULL, 20, __DFT, 2 );
   printf ( "Second record: $10.10s\n", *(fp->in buf) );
    Rclose (fp);
```

#### **Related Information**

- "\_Rreadf() Read the First Record"
- "\_Rreadindv() Read from an Invited Device" on page 281
- "\_Rreadk() Read a Record by Key" on page 284
- "\_Rreadl() Read the Last Record" on page 288
- "\_Rreadn() Read the Next Record" on page 289
- "\_Rreadnc() Read the Next Changed Record in a Subfile" on page 292
- "\_Rreadp() Read the Previous Record" on page 293
- "\_Rreads() Read the Same Record" on page 296

## \_Rreadf() — Read the First Record

## **Format**

```
#include <recio.h>
RIOFB T * Rreadf ( RFILE *fp, void *buf, size t size, int opts);
```

## Language Level: ILE C Extension

**Threadsafe:** Yes. However, if the file pointer is passed among threads, the I/O feedback area is shared among those threads.

## Description

The \_Rreadf() function reads the first record in the access path that is currently being used for the file specified by *fp*. The access path may be keyed sequence or

arrival sequence. The \_Rreadf() function locks the first record unless \_\_NO\_LOCK is specified. Up to *size* number of bytes are copied from the record into *buf* (move mode only).

The following are valid parameters for the \_Rreadf() function.

- This parameter points to the buffer where the data that is read is to be stored. If locate mode is used, this parameter must be set to NULL.
- Size This parameter specifies the number of bytes that are to be read and stored in *buf*. If locate mode is used, this parameter is ignored.
- opts This parameter specifies the processing and access options for the file. The possible options are:

## \_\_DFT

If the file is opened for updating, then the record being read or positioned to is locked for update. The previously locked record will no longer be locked.

#### NO LOCK

Does not lock the record being positioned to.

The \_Rreadf() function is valid for database and DDM files.

#### Return Value

The \_Rreadf() function returns a pointer to the \_RIOFB\_T structure that is specified by fp. If the \_Rreadf() operation is successful the num\_bytes field is set to the number of bytes transferred from the system buffer to the user's buffer (move mode) or the record length of the file (locate mode). The key and rrn fields are updated. If record blocking is taking place, the blk\_count and blk\_filled\_by fields are updated. The num\_bytes field is set to EOF if the file is empty. If it is unsuccessful, the num\_bytes field is set to a value less than size, and errno is changed.

The value of errno may be set to:

## Value Meaning

## **ENOTREAD**

The file is not open for read operations.

#### **ETRUNC**

Truncation occurred on an I/O operation.

#### **EIOERROR**

A non-recoverable I/O error occurred.

#### **EIORECERR**

A recoverable I/O error occurred.

See Table 12 on page 485 and Table 14 on page 489 for errno settings.

Example that uses Rreadf()

```
#include <stdio.h>
#include <stdlib.h>
#include <recio.h>
int main(void)
    RFILE
                *fp;
   XXOPFB T *opfb;
    /* Open the file for processing in arrival sequence.
    if (( fp = Ropen ( "MYLIB/T1677RD1", "rr+, arrseq=Y" )) == NULL )
        printf ( "Open failed\n" );
        exit ( 1 );
    /* Get the library and file names of the file opened.
                                                                     */
    opfb = _Ropnfbk ( fp );
    printf ( "Library: %10.10s\nFile:
                                        %10.10s\n",
             opfb->library_name,
             opfb->file name);
   /* Get the first record.
                                                                     */
    _Rreadf ( fp, NULL, 20, __DFT );
   printf ("First record: %10.10s\n", *(fp->in buf));
    /* Delete the first record.
                                                                     */
    _Rdelete ( fp );
    _Rclose (fp);
```

- "\_Rreadd() Read a Record by Relative Record Number" on page 277
- "\_Rreadindv() Read from an Invited Device"
- "\_Rreadk() Read a Record by Key" on page 284
- "\_Rreadl() Read the Last Record" on page 288
- "\_Rreadn() Read the Next Record" on page 289
- "\_Rreadnc() Read the Next Changed Record in a Subfile" on page 292
- "\_Rreadp() Read the Previous Record" on page 293
- "\_Rreads() Read the Same Record" on page 296

## \_Rreadindv() — Read from an Invited Device

## **Format**

```
#include <recio.h>
_RIOFB_T *_Rreadindv(_RFILE *fp, void *buf, size_t size, int opts);
```

Language Level: ILE C Extension

Threadsafe: No.

#### Description

The \_Rreadindv() function reads data from an invited device.

The following are valid parameters for the \_Rreadindv() function.

- buf Points to the buffer where the data that is read is to be stored. If locate mode is used, this parameter must be set to NULL.
- size Specifies the number of bytes that are to be read and stored in buf. If locate mode is used, this parameter is ignored.
- opts Specifies the processing options for the file. Possible values are:

\_\_DFT

If the file is opened for updating, then the record being read or positioned to is locked. Otherwise, the option is ignored.

The Rreadindv() function is valid for display and ICF files.

#### Return Value

The \_Rreadindv() function returns a pointer to the \_RIOFB\_T structure that is associated with fp. If the Rreadindv() function is successful, the num\_bytes field is set to the number of bytes transferred from the system buffer to the user's buffer (move mode) or the record length of the file (locate mode). The sysparm and rrn (for subfiles) fields are also updated. The *num\_bytes* field is set to EOF if the file is empty. If the Rreadindv() function is unsuccessful, the num\_bytes field is set to a value less than the value of *size* and the errno will be changed.

The value of errno may be set to:

## Value Meaning

## **ENOTREAD**

The file is not open for read operations.

## **ETRUNC**

Truncation occurred on an I/O operation.

#### **EIOERROR**

A non-recoverable I/O error occurred.

#### **EIORECERR**

A recoverable I/O error occurred.

See Table 12 on page 485 and Table 14 on page 489 for errno settings.

Example that uses Rreadindv()

```
#include <stdio.h>
#include <recio.h>
#include <string.h>
#include <stdlib.h>
typedef struct {
    char name[20];
    char address[25];
} format1;
typedef struct {
   char name[8];
   char password[10];
} format2;
typedef union {
    format1 fmt1;
    format2 fmt2;
} formats;
int main(void)
{
    RFILE *fp;
                               /* File pointer
    RIOFB T *rfb;
                         /* Pointer to the file's feedback structure
    */
    XXIOFB T *iofb;
                             /* Pointer to the file's feedback area
    formats buf, in buf, out buf
                                          /* Buffers to hold data
 /* Open the device file.
                                                                   */
   if (( fp = _Ropen ( "MYLIB/T1677RD2", "ar+" )) == NULL )
       printf ( "Could not open file\n" );
       exit (1);
   Racquire ( fp,"DEVICE1" );
                                 /* Acquire another device. Replace */
                                  /* with actual device name.
   Rformat ( fp, "FORMAT1" );
                                   /* Set the record format for the
                                   /* display file.
   rfb = _{Rwrite} ( fp, "", 0 ); /* Set up the display.
    _Rpgmdev ( fp,"DEVICE2" ); /* Change the default program device. */
                               /* Replace with actual device name.
    Rformat (fp, "FORMAT2");
                               /* Set the record format for the
                                                                      */
                                /* display file.
                                                                      */
   rfb = Rwrite ( fp, "", 0 ); /* Set up the display.
                                                                      */
   rfb = _Rwriterd ( fp, &buf, sizeof(buf) );
   rfb = Rwrread (fp, &in buf, sizeof(in buf), &out buf,
                    sizeof(out buf ));
    _Rreadindv ( fp, &buf, sizeof(buf), DFT );
                                  /* Read from the first device that */
                                  /* enters data - device becomes
                                                                      */
                                  /* default program device.
                                                                      */
/* Determine which terminal responded first.
    iofb = Riofbk ( fp );
    if ( !strncmp ( "FORMAT1 ", iofb -> rec_format, 10 ))
       Rrelease ( fp, "DEVICE1" );
   else
       _Rrelease(fp, "DEVICE2");
/* Continue processing.
                                                                   */
   printf ( "Data displayed is %45.45s\n", &buf);
    _Rclose (fp);
```

• "\_Rreadd() — Read a Record by Relative Record Number" on page 277

- "\_Rreadf() Read the First Record" on page 279
- "\_Rreadk() Read a Record by Key"
- "\_Rreadl() Read the Last Record" on page 288
- "\_Rreadn() Read the Next Record" on page 289
- "\_Rreadnc() Read the Next Changed Record in a Subfile" on page 292
- "\_Rreadp() Read the Previous Record" on page 293
- "\_Rreads() Read the Same Record" on page 296

## \_Rreadk() — Read a Record by Key

## **Format**

```
#include <recio.h>
_RIOFB_T *_Rreadk(_RFILE *fp, void *buf, size_t size,
                   int opts, void *key, unsigned int keylen);
```

Language Level: ILE C Extension

Threadsafe: Yes. However, if the file pointer is passed among threads, the I/O feedback area is shared among those threads.

## Description

The Rreadk() function reads the record in the keyed access path that is currently being used for the file that is associated with fp. Up to size number of bytes are copied from the record into buf (move mode only). The Rreadk() function locks the record positioned to unless \_\_NO\_LOCK is specified. You must be processing the file using a keyed sequence path.

The following parameters are valid for the \_Rreadk() function.

buf Points to the buffer where the data that is read is to be stored. If locate mode is used, this parameter must be set to NULL.

size Specifies the number of bytes that are to be read and stored in buf. If locate mode is used, this parameter is ignored.

key Points to the key to be used for reading.

Specifies the total length of the key to be used.

opts Specifies the processing options for the file. Possible values are:

```
DFT
      Default to __KEY_EQ.
KEY EQ
```

Positions to and reads the first record that has the specified key.

KEY GE

Positions to and reads the first record that has a key greater than or equal to the specified key.

KEY GT

Positions and reads to the first record that has a key greater than the specified key.

KEY LE

Positions to and reads the first record that has a key less than or equal to the specified key.

#### KEY LT

Positions to and reads the first record that has a key less than the specified key.

## \_\_KEY\_NEXTEQ

Positions to and reads the next record that has a key equal to the key value at the current position. The *key* parameter is ignored.

## \_\_KEY\_NEXTUNQ

Positions to and reads the next record with a unique key from the current position in the access path. The *key* parameter is ignored.

#### \_\_KEY\_PREVEQ

Positions to and reads the last record that has a key equal to the key value at the current position. The *key* parameter is ignored.

## \_\_KEY\_PREVUNQ

Positions to and reads the previous record with a unique key from the current position in the access path. The *key* parameter is ignored.

## \_\_NO\_LOCK

Do not lock the record for updating.

The positioning options are mutually exclusive.

The following options may be combined with the positioning options using the bit-wise OR (|) operator.

## KEY NULL MAP

The NULL key map is to be considered when reading a record by key.

## \_\_NO\_LOCK

The record that is positioned will not be locked.

The Rreadk() function is valid for database and DDM files.

#### Return Value

The \_Rreadk() function returns a pointer to the \_RIOFB\_T structure associated with fp. If the \_Rreadk() operation is successful the num\_bytes field is set to the number of bytes transferred from the system buffer to the user's buffer (move mode) or the record length of the file (locate mode). The key and rrn fields will be updated. The key field will always contain the complete key if a partial key is specified. When using record blocking with \_Rreadk(), only one record is read into the block. Thus there are zero records remaining in the block and the blk\_count field of the \_RIOFB\_T structure will be updated with 0. The blk\_filled\_by field is not applicable to \_Rreadk() and is not updated. If the record specified by key cannot be found, the num\_bytes field is set to zero. If you are reading a record by a partial key, then the entire key is returned in the feedback structure. If it is unsuccessful, the num\_bytes field is set to a value less than size and errno will be changed.

The value of errno may be set to:

## Value Meaning

#### **EBADKEYLN**

The key length specified is not valid.

## **ENOTREAD**

The file is not open for read operations.

## **ETRUNC**

Truncation occurred on an I/O operation.

## **EIOERROR**

A non-recoverable I/O error occurred.

## **EIORECERR**

A recoverable I/O error occurred.

See Table 12 on page 485 and Table 14 on page 489 for errno settings.

Example that uses \_Rreadk()

```
#include <stdio.h>
#include <recio.h>
#include <stdlib.h>
int main(void)
     RFILE *fp;
     RIOFB T *fb;
              buf[4];
    char
    /* Create a physical file
                                                                             */
    system("CRTPF FILE(QTEMP/MY FILE)");
    /* Open the file for write
                                                                             */
    if ( (fp = Ropen("QTEMP/MY FILE", "wr")) == NULL )
        printf("open for write fails\n");
        exit(1);
    /* write some records into the file
                                                                             */
    _Rwrite(fp, "KEY9", 4);
_Rwrite(fp, "KEY8", 4);
_Rwrite(fp, "KEY7", 4);
_Rwrite(fp, "KEY6", 4);
     _Rwrite(fp, "KEY5", 4);
     __Rwrite(fp, "KEY3", 4);
    _Rwrite(fp, "KEY2", 4);
_Rwrite(fp, "KEY1", 4);
    /* Close the file
                                                                             */
     Rclose(fp);
    7* Open the file for read
                                                                             */
    if ( (fp = _Ropen("QTEMP/MY_FILE", "rr")) == NULL )
        printf("open for read fails\n");
        exit(2);
    /* Read the record with key KEY3
                                                                             */
    fb = _Rreadk(fp, buf, 4, __KEY_EQ, "KEY3", 4);
printf("record %d with value %4.4s\n", fb->rrn, buf);
    /* Read the next record with key less than KEY3
    fb = _Rreadk(fp, buf, 4, __KEY_LT, "KEY3", 4);
    printf("record %d with value %4.4s\n", fb->rrn, buf);
    /* Read the next record with key greater than KEY3
    fb = Rreadk(fp, buf, 4, KEY GT, "KEY3", 4);
    printf("record %d with value %4.4s\n", fb->rrn, buf);
    /* Read the next record with different key
    fb = _Rreadk(fp, buf, 4, __KEY_NEXTUNQ, "", 4);
    printf("record %d with value %4.4s\n", fb->rrn, buf);
                                                                             */
    /* Close the file
    Rclose(fp);
```

- "\_Rreadd() Read a Record by Relative Record Number" on page 277
- "\_Rreadf() Read the First Record" on page 279
- "\_Rreadindv() Read from an Invited Device" on page 281
- "\_Rreadl() Read the Last Record" on page 288
- "\_Rreadn() Read the Next Record" on page 289
- "\_Rreadnc() Read the Next Changed Record in a Subfile" on page 292
- "\_Rreadp() Read the Previous Record" on page 293
- "\_Rreads() Read the Same Record" on page 296

## \_Rreadl() — Read the Last Record

#### **Format**

```
#include <recio.h>
_RIOFB_T *_Rreadl(_RFILE *fp, void *buf, size_t size, int opts);
```

Language Level: ILE C Extension

**Threadsafe:** Yes. However, if the file pointer is passed among threads, the I/O feedback area is shared among those threads.

## Description

The \_Rreadl() function reads the last record in the access path currently being used for the file specified by *fp*. The access path may be keyed sequence or arrival sequence. Up to *size* number of bytes are copied from the record into *buf* (move mode only). The \_Rreadl() function locks the last record unless \_\_NO\_LOCK is specified.

The following parameters are valid for the Rreadl() function.

Points to the buffer where the data that is read is to be stored. If locate mode is used, this parameter must be set to NULL.

size Specifies the number of bytes that are to be read and stored in *buf*. If locate mode is used, this parameter is ignored.

opts Specifies the processing options for the file. Possible values are:

DFT

If the file is opened for updating, then the record being read or positioned to is locked. The previously locked record will no longer be locked.

#### \_\_NO\_LOCK

Do not lock the record being positioned to.

The \_Rreadl() function is valid for database and DDM files.

#### Return Value

The \_Rreadl() function returns a pointer to the \_RIOFB\_T structure that is associated with fp. If the \_Rreadl() operation is successful the num\_bytes field is set to the number of bytes transferred from the system buffer to the user's buffer (move mode) or the record length of the file (locate mode). The key and rrn fields will be updated. If record blocking is taking place, the blk\_count and blk\_filled\_by fields will be updated. If the file is empty, the num\_bytes field is set to EOF. If it is unsuccessful, the num\_bytes field is set to a value less than size and errno will be changed.

The value of errno may be set to:

## Value Meaning

#### **ENOTREAD**

The file is not open for read operations.

#### **ETRUNC**

Truncation occurred on an I/O operation.

#### **EIOERROR**

A non-recoverable I/O error occurred.

## **EIORECERR**

A recoverable I/O error occurred.

See Table 12 on page 485 and Table 14 on page 489 for errno settings.

## Example that uses \_Rread1()

```
#include <stdio.h>
#include <stdlib.h>
#include <recio.h>
int main(void)
               *fp;
    RFILE
   XXOPFB T *opfb;
   /* Open the file for processing in arrival sequence.
   if (( fp = _Ropen ( "MYLIB/T1677RD1", "rr+, arrseq=Y" )) == NULL )
       printf ( "Open failed\n" );
       exit (1);
   /* Get the library and file names of the file opened.
                                                                     */
   opfb = _Ropnfbk ( fp );
   printf ( "Library: %10.10s\nFile: %10.10s\n",
             opfb->library name,
             opfb->file name);
   /* Get the last record.
                                                                     */
    Rreadl (fp, NULL, 20,
                            DFT );
   printf ("Last record: \sqrt[8]{10.10}s\n", *(fp->in buf));
    Rclose (fp);
```

## **Related Information**

- "\_Rreadd() Read a Record by Relative Record Number" on page 277
- "\_Rreadf() Read the First Record" on page 279
- "\_Rreadindv() Read from an Invited Device" on page 281
- "\_Rreadk() Read a Record by Key" on page 284
- "\_Rreadn() Read the Next Record"
- "\_Rreadnc() Read the Next Changed Record in a Subfile" on page 292
- "\_Rreadp() Read the Previous Record" on page 293
- "\_Rreads() Read the Same Record" on page 296

# \_Rreadn() — Read the Next Record

## Format

```
#include <recio.h>
_RIOFB_T *_Rreadn (_RFILE *fp, void *buf, size_t size, int opts);
```

## Language Level: ILE C Extension

Threadsafe: Yes. However, if the file pointer is passed among threads, the I/O feedback area is shared among those threads.

## Description

The Rreadn() function reads the next record in the access path that is currently being used for the file that is associated with fp. The access path may be keyed sequence or arrival sequence. Up to size number of bytes are copied from the record into buf (move mode only). The \_Rreadn() function locks the record positioned to unless \_\_NO\_LOCK is specified.

If the file associated with fp is opened for sequential member processing and the current record position is the last record of any member in the file except the last, \_Rreadn() will read the first record in the next member of the file.

If an Rlocate() operation positioned to a record specifying the \_\_PRIOR option, Rreadn() will read the record positioned to by the Rlocate() operation.

If the file is open for record blocking and a call to Rreadp() has filled the block, the Rreadn() function is not valid if there are records remaining in the block. You can check the blk\_count in \_RIOFB\_T to see if there are any remaining records.

The following are valid parameters for the Rreadn() function.

- buf Points to the buffer where the data that is read is to be stored. If locate mode is used, this parameter must be set to NULL.
- size Specifies the number of bytes that are to be read and stored in buf. If locate mode is used, this parameter is ignored.
- Specifies the processing options for the file. Possible values are: opts

\_\_DFT

If the file is opened for updating, then the record being read or positioned to is locked. The previously locked record will no longer be locked.

NO LOCK

Do not lock the record being positioned to.

The Rreadn() function is valid for all types of files except printer files.

#### Return Value

The \_Rreadn() function returns a pointer to the \_RIOFB\_T structure that is associated with fp. If the Rreadn() operation is successful the num\_bytes field is set to the number of bytes transferred from the system buffer to the user's buffer (move mode) or the record length of the file (locate mode). The key and rrn fields are updated. If the file that is associated with fp is a display file, the sysparm field is also updated. If record blocking is taking place, the blk\_count and the blk\_filled\_by fields of the \_RIOFB\_T structure are updated. If attempts are made to read beyond the last record in the file, the num\_bytes field is set to EOF. If it is unsuccessful, the num bytes field is set to a value less than size, and errno is changed. If you are using device files and specify zero as the size, check errno to determine if the function was successful.

The value of errno may be set to:

#### Value Meaning

#### **ENOTREAD**

The file is not open for read operations.

## **ETRUNC**

Truncation occurred on an I/O operation.

#### **EIOERROR**

A non-recoverable I/O error occurred.

#### **EIORECERR**

A recoverable I/O error occurred.

See Table 12 on page 485 and Table 14 on page 489 for errno settings.

## Example that uses \_Rreadn()

```
#include <stdio.h>
#include <stdlib.h>
#include <recio.h>
int main(void)
     RFILE
                 *fp;
    XXOPFB T *opfb;
    /* Open the file for processing in arrival sequence.
    if (( fp = _Ropen ( "MYLIB/T1677RD1", "rr+, arrseq=Y" )) == NULL )
        printf ( "Open failed\n" );
        exit (1);
    }
    /* Get the library and file names of the file opened.
                                                                          */
    opfb = _Ropnfbk ( fp );
    printf ( "Library: %10.10s\nFile: %10.10s\n",
              opfb->library_name,
              opfb->file name);
    /* Get the first record.
                                                                          */
    _Rreadf ( fp, NULL, 20, __DFT ); printf ( "First record: \frac{10.10s}{10.10s}, *(fp->in_buf) );
    /* Delete the second record.
                                                                          */
    _Rreadn ( fp, NULL, 20, __DFT );
    _Rdelete ( fp );
    Rclose (fp);
```

## **Related Information**

- "\_Rreadd() Read a Record by Relative Record Number" on page 277
- "\_Rreadf() Read the First Record" on page 279
- "\_Rreadindv() Read from an Invited Device" on page 281
- "\_Rreadk() Read a Record by Key" on page 284
- "\_Rreadl() Read the Last Record" on page 288
- "\_Rreadnc() Read the Next Changed Record in a Subfile" on page 292
- "\_Rreadp() Read the Previous Record" on page 293
- "\_Rreads() Read the Same Record" on page 296

## \_Rreadnc() — Read the Next Changed Record in a Subfile

#### **Format**

```
#include <recio.h>
RIOFB T * Rreadnc( RFILE *fp, void *buf, size t size);
```

Language Level: ILE C Extension

Threadsafe: No.

#### Description

The Rreadnc() function reads the next changed record from the current position in the subfile that is associated with fp. The minimum size of data that is read from the screen are copied from the system buffer to buf.

The following are valid parameters for the Rreadnc() function.

Points to the buffer where the data that is read is to be stored. If locate mode is used, this parameter must be set to NULL.

size Specifies the number of bytes that are to be read and stored in buf.

The Rreadnc() function is valid for subfiles.

#### Return Value

The \_Rreadnc() function returns a pointer to the \_RIOFB\_T structure that is associated with fp. If the Rreadnc() operation is successful the num\_bytes field is set to the number of bytes transferred from the system buffer to the user's buffer (move mode) or the record length of the file (locate mode). The rrn and sysparm fields are updated. If there are no changed records between the current position and the end of the file, the num\_bytes field is set to EOF. If it is unsuccessful, the num\_bytes field is set to a value less than *size*, and errno is changed.

The value of errno may be set to:

## Value Meaning

#### **ENOTREAD**

The file is not open for read operations.

## **ETRUNC**

Truncation occurred on an I/O operation.

#### **EIOERROR**

A non-recoverable I/O error occurred.

#### **EIORECERR**

A recoverable I/O error occurred.

See Table 12 on page 485 and Table 14 on page 489 for errno settings.

Example that uses Rreadnc()

```
#include <stdio.h>
#include <stdlib.h>
#include <recio.h>
#define LEN
                   10
#define NUM RECS
                  20
#define SUBFILENAME "MYLIB/T1677RD6"
                  "MYLIB/T1677RDB"
#define PFILENAME
typedef struct {
   char name[LEN];
   char phone [LEN];
} pf t;
#define RECLEN sizeof(pf t)
void init_subfile(_RFILE *, _RFILE *);
int main(void)
    RFILE
                   *pf;
    RFILE
                  *subf;
   /**************
    * Open the subfile and the physical file.
    ************************************
   if ((pf = Ropen(PFILENAME, "rr")) == NULL) {
       printf("can't open file %s\n", PFILENAME);
       exit(1);
   if ((subf = Ropen(SUBFILENAME, "ar+")) == NULL) {
       printf("can't open file %s\n", SUBFILENAME);
       exit(2);
   /**************
    * Initialize the subfile with records
    * from the physical file.
   init subfile(pf, subf);
   /**************
    \star Write the subfile to the display by writing \star
    * a record to the subfile control format.
    ************************************
     _Rformat(subf, "SFLCTL");
_Rwrite(subf, "", 0);
_Rreadnc(subf, "", 0);
    * Close the physical file and the subfile.
    ************************************
    Rclose(pf);
   _Rclose(subf);
```

- "\_Rreadd() Read a Record by Relative Record Number" on page 277
- "\_Rreadf() Read the First Record" on page 279
- "\_Rreadindv() Read from an Invited Device" on page 281
- "\_Rreadk() Read a Record by Key" on page 284
- "\_Rreadl() Read the Last Record" on page 288
- "\_Rreadn() Read the Next Record" on page 289
- "\_Rreadp() Read the Previous Record"
- "\_Rreads() Read the Same Record" on page 296

# \_Rreadp() — Read the Previous Record

**Format** 

```
#include <recio.h>
RIOFB T * Rreadp( RFILE *fp, void *buf, size t size, int opts);
```

## Language Level: ILE C Extension

Threadsafe: Yes. However, if the file pointer is passed among threads, the I/O feedback area is shared among those threads.

## Description

The \_Rreadp() function reads the previous record in the access path that is currently being used for the file that is associated with fp. The access path may be keyed sequence or arrival sequence. Up to size number of bytes are copied from the record into buf (move mode only). The \_Rreadp() function locks the record positioned to unless \_\_NO\_LOCK is specified.

If the file associated with fp is opened for sequential member processing and the current record position is the first record of any member in the file except the first, \_Rreadp() will read the last record in the previous member of the file.

If the file is open for record blocking and a call to Rreadn() has filled the block, the \_Rreadp() function is not valid if there are records remaining in the block. You can check the blk\_count in \_RIOFB\_T to see if there are any remaining records.

The following are valid parameters for the Rreadp() function.

- buf Points to the buffer where the data that is read is to be stored. If locate mode is used, this parameter must be set to NULL.
- size Specifies the number of bytes that are to be read and stored in buf. If locate mode is used, this parameter is ignored.
- opts Specifies the processing options for the file. Possible values are:

## \_\_DFT

If the file is opened for updating, then the record being read or positioned to is locked. The previously locked record will no longer be locked.

#### NO LOCK

Do not lock the record being positioned to.

The \_Rreadp() function is valid for database and DDM files.

#### Return Value

The \_Rreadp() function returns a pointer to the \_RIOFB\_T structure that is associated with fp. If the Rreadp() operation is successful the num\_bytes field is set to the number of bytes transferred from the system buffer to the user's buffer (move mode) or the record length of the file (locate mode). The key and rrn fields are also updated. If record blocking is taking place, the blk\_count and the blk\_filled\_by fields of the \_RIOFB\_T structure are updated. If attempts are made to read prior to the first record in the file, the num\_bytes field is set to EOF. If it is unsuccessful, the num\_bytes field is set to a value less than size, and errno is changed.

The value of errno may be set to:

## Value Meaning

#### **ENOTREAD**

The file is not open for read operations.

#### **ETRUNC**

Truncation occurred on an I/O operation.

#### **EIOERROR**

A non-recoverable I/O error occurred.

#### **EIORECERR**

A recoverable I/O error occurred.

See Table 12 on page 485 and Table 14 on page 489 for errno settings.

## Example that uses Rreadp()

```
#include <stdio.h>
#include <stdlib.h>
#include <recio.h>
int main(void)
     RFILE
                *fp;
    XXOPFB T *opfb;
    /* Open the file for processing in arrival sequence.
    if (( fp = Ropen ( "MYLIB/T1677RD1", "rr+, arrseq=Y" )) == NULL )
        printf ( "Open failed\n" );
        exit ( 1 );
    }
   /* Get the library and file names of the file opened.
                                                                     */
   opfb = Ropnfbk ( fp );
   printf ( "Library: %10.10s\nFile: %10.10s\n",
              opfb->library_name,
             opfb->file name);
    /* Get the last record.
                                                                     */
    _Rreadl ( fp, NULL, 20, __DFT );
   printf ("Last record: \sqrt[8]{10.10}s\n", *(fp->in buf));
    /* Get the previous record.
                                                                     */
    _Rreadp ( fp, NULL, 20, __DFT );
    printf ("Next to last record: %10.10s\n", *(fp->in_buf));
    _Rclose (fp);
```

#### **Related Information**

- "\_Rreadd() Read a Record by Relative Record Number" on page 277
- "\_Rreadf() Read the First Record" on page 279
- "\_Rreadindv() Read from an Invited Device" on page 281
- "\_Rreadk() Read a Record by Key" on page 284
- "\_Rreadl() Read the Last Record" on page 288
- "\_Rreadn() Read the Next Record" on page 289
- "\_Rreadnc() Read the Next Changed Record in a Subfile" on page 292
- "\_Rreads() Read the Same Record" on page 296

## \_Rreads() — Read the Same Record

#### **Format**

```
#include <recio.h>
RIOFB T * Rreads( RFILE *fp, void *buf, size t size, int opts);
```

Language Level: ILE C Extension

Threadsafe: Yes. However, if the file pointer is passed among threads, the I/O feedback area is shared among those threads.

## Description

The Rreads() function reads the current record in the access path that is currently being used for the file that is associated with fp. The access path may be keyed sequence or arrival sequence. Up to size number of bytes are copied from the record into buf (move mode only). The Rreads () function locks the record positioned to unless \_\_NO\_LOCK is specified.

If the current position in the file that is associated with fp has no record associated with it, the Rreads() function will fail.

The Rreads() function is not valid when the file is open for record blocking.

The following are valid parameters for the \_Rreads() function.

buf Points to the buffer where the data that is read is to be stored. If locate mode is used, this parameter must be set to NULL.

size Specifies the number of bytes that are to be read and stored in buf. If locate mode is used, this parameter is ignored.

opts Specifies the processing options for the file. Possible values are:

DFT

If the file is opened for updating, then the record being read or positioned to is locked. The previously locked record will no longer be locked.

#### NO LOCK

Do not lock the record being positioned to.

The Rreads() function is valid for database and DDM files.

## Return Value

The Rreads() function returns a pointer to the RIOFB T structure that is associated with fp. If the Rreads() operation is successful the num\_bytes field is set to the number of bytes transferred from the system buffer to the user's buffer (move mode) or the record length of the file (locate mode). The key and rrn fields are also updated. If it is unsuccessful, the num\_bytes field is set to a value less than size, and errno is changed.

The value of errno may be set to:

## Value Meaning

### **ENOTREAD**

The file is not open for read operations.

#### **ETRUNC**

Truncation occurred on an I/O operation.

## **EIOERROR**

A non-recoverable I/O error occurred.

#### **EIORECERR**

A recoverable I/O error occurred.

See Table 12 on page 485 and Table 14 on page 489 for errno settings.

## Example that uses Rreads()

```
#include <stdlib.h>
#include <recio.h>
int main(void)
    RFILE
                *fp;
   XXOPFB T *opfb;
    /* Open the file for processing in arrival sequence.
   if (( fp = _Ropen ( "MYLIB/T1677RD1", "rr+, arrseq=Y" )) == NULL )
       printf ( "Open failed\n" );
       exit (1);
   /* Get the library and file names of the file opened.
                                                                     */
   opfb = Ropnfbk (fp);
   printf ( "Library: %10.10s\nFile: %10.10s\n",
             opfb->library name,
             opfb->file name);
    /* Get the last record.
    _Rreadl ( fp, NULL, 20, _
                             DFT );
   printf ("Last record: \sqrt[8]{10.10s}", *(fp->in buf));
   /* Get the same record without locking it.
    Rreads (fp, NULL, 20, NO LOCK);
   printf ( "Same record: \sqrt[8]{10.10}s\n", *(fp->in buf) );
    Rclose (fp);
```

## **Related Information**

- "\_Rreadd() Read a Record by Relative Record Number" on page 277
- "\_Rreadf() Read the First Record" on page 279
- "\_Rreadindv() Read from an Invited Device" on page 281
- "\_Rreadk() Read a Record by Key" on page 284
- "\_Rreadl() Read the Last Record" on page 288
- "\_Rreadn() Read the Next Record" on page 289
- "\_Rreadnc() Read the Next Changed Record in a Subfile" on page 292
- "\_Rreadp() Read the Previous Record" on page 293

# \_Rrelease() — Release a Program Device

**Format** 

```
#include <recio.h>
int Rrelease( RFILE *fp, char *dev);
```

Language Level: ILE C Extension

Threadsafe: No.

## Description

The \_Rrelease() function releases the program device that is specified by *dev* from the file that is associated with *fp*. The device name must be specified in uppercase.

The dev parameter is a null-ended C string.

**Note:** The *dev* parameter string must be EBCIDIC, even if the program is compiled using LOCALETYPE(\*LOCALEUTF).

The \_Rrelease() function is valid for display and ICF files.

#### Return Value

The \_Rrelease() function returns 1 if it is successful or zero if it is unsuccessful. The value of errno may be set to EIOERROR (a non-recoverable I/O error occurred) or EIORECERR (a recoverable I/O error occurred). See Table 12 on page 485 and Table 14 on page 489 for errno settings.

## Example that uses Rrelease()

```
#include <stdio.h>
#include <recio.h>
#include <string.h>
#include <stdlib.h>
typedef struct {
   char name[20];
   char address[25];
} format1;
typedef struct {
   char name[8];
    char password[10];
} format2;
typedef union {
    format1 fmt1;
    format2 fmt2;
} formats :
int main(void)
    RFILE
           *fp; /* File pointer
    RIOFB T *rfb; /*Pointer to the file's feedback structure
    XXIOFB T *iofb; /* Pointer to the file's feedback area
   formats buf, in_buf, out_buf; /* Buffers to hold data
 /* Open the device \overline{f}ile.
   if (( fp = _{Ropen} ( "MYLIB/T1677RD2", "ar+" )) == NULL )
       printf ( "Could not open file\n" );
        exit (1);
    Racquire ( fp,"DEVICE1" );
                                   /* Acquire another device. Replace */
                                   /* with actual device name.
    Rformat ( fp,"FORMAT1" );
                                 /* Set the record format for the
                                  /* display file.
   rfb = Rwrite (fp, "", 0); /* Set up the display.
```

```
_Rpgmdev ( fp,"DEVICE2" ); /* Change the default program device. */
                               /* Replace with actual device name.
   Rformat ( fp,"FORMAT2" );
                               /* Set the record format for the
                                                                     */
                                /* display file.
                                                                     */
   rfb = _{Rwrite} ( fp, "", 0 ); /* Set up the display.
                                                                     */
   rfb = _Rwriterd ( fp, &buf, sizeof(buf) );
   rfb = _Rwrread ( fp, &in_buf, sizeof(in_buf), &out_buf,
                   sizeof(out_buf ));
   _Rreadindv ( fp, &buf, sizeof(buf), __DFT );
                                 /* Read from the first device that */
                                 /* enters data - device becomes
                                 /* default program device.
                                                                     */
/* Determine which terminal responded first.
   iofb = _Riofbk ( fp );
   if (!strncmp ("FORMAT1", iofb -> rec format, 10))
       Rrelease ( fp, "DEVICE1" );
   else
       _Rrelease(fp, "DEVICE2");
/* Continue processing.
                                                                  */
   printf ( "Data displayed is %45.45s\n", &buf);
   _Rclose (fp);
```

• "\_Racquire() —Acquire a Program Device" on page 240

## \_Rrlslck() — Release a Record Lock

### **Format**

```
#include <recio.h>
int _Rrlslck(_RFILE *fp);
```

Language Level: ILE C Extension

Threadsafe: Yes.

## Description

The \_Rrlslck() function releases the lock on the currently locked record for the file specified by *fp*. The file must be open for update, and a record must be locked. If the \_NO\_POSITION option was specified on the \_Rlocate() operation that locked the record, the record released may not be the record currently positioned to.

The Rrlslck() function is valid for database and DDM files.

#### Return Value

The \_Rrlslck() function returns 1 if the operation is successful, or zero if the operation is unsuccessful.

The value of errno may be set to:

## Value Meaning

#### **ENOTUPD**

The file is not open for update operations.

#### **EIOERROR**

A non-recoverable I/O error occurred.

## **EIORECERR**

A recoverable I/O error occurred.

See Table 12 on page 485 and Table 14 on page 489 for errno settings.

```
Example that uses _Rrlslck()
```

```
#include <stdio.h>
#include <stdlib.h>
#include <recio.h>
int main(void)
    char
                buf[21];
    _RFILE
                *fp;
    _XXOPFB_T *opfb;
                result;
    /* Open the file for processing in arrival sequence.
    if (( fp = Ropen ( "MYLIB/T1677RD1", "rr+, arrseq=Y" )) == NULL )
        printf ( "Open failed\n" );
        exit (1);
    };
    /* Get the library and file names of the file opened.
                                                                      */
    opfb = Ropnfbk (fp);
    printf ( "Library: %10.10s\nFile: %10.10s\n",
              opfb->library_name,
              opfb->file name);
    /* Get the last record.
                                                                      */
    Rreadl (fp, NULL, 20, DFT);
    printf ( "Last record: \sqrt[8]{10}.10s\n", *(fp->in_buf) );
    /* Rrlslck example.
                                                                      */
    result = _Rrlslck ( fp );
    if ( resu\overline{1}t == 0 )
       printf(" Rrlslck failed.\n");
    _Rclose (fp);
}
```

#### **Related Information**

• "\_Rdelete() —Delete a Record" on page 244

## \_Rrollbck() — Roll Back Commitment Control Changes

### **Format**

```
#include <recio.h>
int _Rrollbck(void);
```

Language Level: ILE C Extension

Threadsafe: No.

Description

The \_Rrollbck() function reestablishes the last commitment boundary as the current commitment boundary. All changes that are made to the files under commitment control in the job, are reversed. All locked records are released. Any file that is open under commitment control in the job will be affected. You must specify the keyword parameter commit=y when the file is opened to be under commitment control. A commitment control environment must have been set up prior to this.

The \_Rrollbck() function is valid for database and DDM files.

#### Return Value

The \_Rrollbck() function returns 1 if the operation is successful or zero if the operation is unsuccessful. The value of errno may be set to EIOERROR (a non-recoverable I/O error occurred) or EIORECERR (a recoverable I/O error occurred). See Table 12 on page 485 and Table 14 on page 489 for errno settings.

## Example that uses Rrollbck()

```
#include <stdio.h>
#include <recio.h>
#include <stdlib.h>
#include <string.h>
int main(void)
 char
            buf[40];
 int
            rc = 1;
  RFILE
            *purf;
  RFILE
            *dailyf;
  /* Open purchase display file and daily transaction file
 if ( ( purf = _Ropen ( "MYLIB/T1677RD3", "ar+,indicators=y" )) == NULL )
     printf ( "Display file did not open.\n" );
     exit (1);
 if ( ( dailyf = Ropen ( "MYLIB/T1677RDA", "wr,commit=y") ) == NULL )
     printf ( "Daily transaction file did not open.\n" );
     exit (2);
  /* Select purchase record format */
  _Rformat ( purf, "PURCHASE" );
  /* Invite user to enter a purchase transaction.
  /* The Rwrite function writes the purchase display.
  _Rwrite ( purf, "", 0 );
  _Rreadn ( purf, buf, sizeof(buf), __DFT );
  /* Update daily transaction file
                                                                    */
 rc = (( _Rwrite ( dailyf, buf, sizeof(buf) ))->num_bytes );
  /* If the databases were updated, then commit the transaction.
  /* Otherwise, rollback the transaction and indicate to the
  /* user that an error has occurred and end the application.
 if (rc)
   {
        Rcommit ( "Transaction complete" );
 else
    {
```

```
_Rrollbck ();
      Rformat ( purf, "ERROR" );
Rclose ( purf );
_Rclose ( dailyf );
```

- " Rcommit() —Commit Current Record" on page 243
- · Backup and Recovery manual

## \_Rupdate() — Update a Record

## **Format**

```
#include <recio.h>
RIOFB T * Rupdate( RFILE *fp, void *buf, size t size);
```

Language Level: ILE C Extension

Threadsafe: Yes. However, if the file pointer is passed among threads, the I/O feedback area is shared among those threads.

## Description

The Rupdate() function updates the record that is currently locked for update in the file that is specified by fp. The file must be open for update. A record is locked for update by reading or locating to it unless \_\_NO\_LOCK is specified on the read or locate operation. If the \_\_NO\_POSITION option is specified on a locate operation the record updated may not be the record currently positioned to. After the update operation, the updated record is no longer locked.

The number of bytes that are copied from buf to the record is the minimum of size and the record length of the file (move mode only). If size is greater than the record length, the data is truncated, and errno is set to ETRUNC. One complete record is always written to the file. If the size is less than the record length of the file, the remaining data in the record will be the original data that was read into the system buffer by the read that locked the record. If a locate operation locked the record, the remaining data will be what was in the system input buffer prior to the locate.

The Rupdate() function can be used to update deleted records and key fields. A deleted record that is updated will no longer be marked as a deleted record. In both of these cases any keyed access paths defined for fp will be changed.

Note: If locate mode is being used, Rupdate() works on the data in the file's input buffer.

The Rupdate() function is valid for database, display (subfiles) and DDM files.

#### Return Value

The \_Rupdate() function returns a pointer to the \_RIOFB\_T structure associated with fp. If the Rupdate() function is successful, the num\_bytes field is set to the number of bytes transferred from the system buffer to the user's buffer (move mode) or the record length of the file (locate mode). If fp is a display file, the sysparm field is updated. If the Rupdate() function is unsuccessful, the

num\_bytes field is set to a value less than the *size* specified (move mode) or zero (locate mode). The errno value will also be changed.

The value of errno may be set to:

## Value Meaning

#### **ENOTUPD**

The file is not open for update operations.

#### **EIOERROR**

A non-recoverable I/O error occurred.

#### **EIORECERR**

A recoverable I/O error occurred.

See Table 12 on page 485 and Table 14 on page 489 for errno settings.

## Example that uses \_Rupdate()

```
#include <stdio.h>
#include <stdlib.h>
#include <recio.h>
int main(void)
    RFILE *in;
   char new purchase[21] = "PEAR 1002022244";
   /* Open the file for processing in keyed sequence.
                                                                   */
   if ( (in = Ropen("MYLIB/T1677RD4", "rr+, arrseq=N")) == NULL )
       printf("Open failed\n");
       exit(1);
    };
    /* Update the first record in the keyed sequence.
                                                                   */
    _Rlocate(in, NULL, 0, __FIRST);
   _Rupdate(in, new_purchase, 20);
    /* Force the end of data.
    Rfeod(in);
    Rclose(in);
}
```

#### **Related Information**

- "\_Rreadd() Read a Record by Relative Record Number" on page 277
- "\_Rreadf() Read the First Record" on page 279
- "\_Rreadindv() Read from an Invited Device" on page 281
- "\_Rreadk() Read a Record by Key" on page 284
- "\_Rreadl() Read the Last Record" on page 288
- "\_Rreadn() Read the Next Record" on page 289
- "\_Rreadnc() Read the Next Changed Record in a Subfile" on page 292
- "\_Rreadp() Read the Previous Record" on page 293
- "\_Rreads() Read the Same Record" on page 296

# \_Rupfb() — Provide Information on Last I/O Operation

#### **Format**

```
#include <recio.h>
RIOFB T * Rupfb( RFILE *fp);
```

## Language Level: ILE C Extension

Threadsafe: Yes. However, if the file pointer is passed among threads, the I/O feedback area is shared among those threads.

## Description

The Rupfb() function updates the feedback structure associated with the file specified by fp with information about the last I/O operation. The \_RIOFB\_T structure will be updated even if riofb=N was specified when the file was opened. The num bytes field of the RIOFB T structure will not be updated. See "<recio.h>" on page 8 for a description of the \_RIOFB\_T structure.

The Rupfb() function is valid for all types of files.

#### Return Value

The Rupfb() function returns a pointer to the \_RIOFB\_T structure specified by fp. See Table 12 on page 485 and Table 14 on page 489 for errno settings.

## Example that uses Rupfb()

```
#include <stdio.h>
#include <recio.h>
#include <stdlib.h>
int main(void)
     RFILE *fp;
     RIOFB T *fb;
    /* Create a physical file
                                                                                 */
    system("CRTPF FILE(QTEMP/MY FILE) RCDLEN(80)");
                                                                                 */
    /* Open the file for write
    if ( (fp = Ropen("QTEMP/MY FILE", "wr")) == NULL )
         printf("open for write fails\n");
         exit(1);
    /* Write some records into the file
                                                                                 */
    _Rwrite(fp, "This is record 1", 16);
_Rwrite(fp, "This is record 2", 16);
_Rwrite(fp, "This is record 3", 16);
     Rwrite(fp, "This is record 4", 16);
     _Rwrite(fp, "This is record 5", 16);
     _Rwrite(fp, "This is record 6", 16);
     Rwrite(fp, "This is record 7", 16);
     _Rwrite(fp, "This is record 8", 16);
_Rwrite(fp, "This is record 9", 16);
    /* Close the file
                                                                                 */
     Rclose(fp);
    /* Open the file for read
    if ( (fp = Ropen("QTEMP/MY FILE", "rr, blkrcd = y")) == NULL )
         printf("open for read fails\n");
         exit(2);
```

```
/* Read some records
                                                            */
_Rreadn(fp, NULL, 80, __DFT);
_Rreadn(fp, NULL, 80, __DFT);
/* Call Rupfb and print feed back information
                                                            */
fb = Rupfb(fp);
printf("record number ----- %d\n".
      fb->rrn);
printf("number of bytes read ----- %d\n",
      fb->num bytes);
printf("number of records remaining in block --- %hd\n",
      fb->blk count);
if ( fb->blk filled by == READ NEXT )
   printf("block filled by ----- READ NEXT\n");
else
   printf("block filled by ----- __READ_PREV\n");
/* Close the file
                                                            */
Rclose(fp);
```

• "\_Ropnfbk() — Obtain Open Feedback Information" on page 275

## \_Rwrite() — Write the Next Record

## Format

```
#include <recio.h>
RIOFB T * Rwrite( RFILE *fp, void *buf, size t size);
```

#### Language Level: ILE C Extension

**Threadsafe:** Yes. However, if the file pointer is passed among threads, the I/O feedback area is shared among those threads.

## Description

The \_Rwrite() function has two modes: move and locate. When *buf* points to a user buffer, \_Rwrite() is in move mode. When *buf* is NULL, the function is in locate mode.

The \_Rwrite() function appends a record to the file specified by fp. The number of bytes copied from buf to the record is the minimum of size and the record length of the file (move mode only). If size is greater than the record length, the data is truncated and errno is set to ETRUNC. One complete record is always written if the operation is successful.

If you are using \_Ropen() and then \_Rwrite() to output records to a source physical file, the sequence numbers must be manually appended.

The \_Rwrite() function has no effect on the position of the file for a subsequent read operation.

If record blocking is taking place and the file associated with *fp* is nearing the limit of the number of records it can contain, records may be lost although the \_Rwrite() function indicates success. This can happen if another file pointer is being used to write records to the file and it fills the file before the records in the

block are written to the file. In this case, the \_Rwrite() function will indicate an error has occurred only on the call to the \_Rwrite() function that sends the data to the database.

The \_Rwrite() function is valid for all types of files.

#### Return Value

The \_Rwrite() function returns a pointer to the \_RIOFB\_T structure that is associated with fp. If the \_Rwrite() operation is successful the num\_bytes field is set to the number of bytes written for both move mode and locate mode. The function transfers the bytes from the user's buffer to the system buffer. If record blocking is taking place, the function only updates the rrn and key fields when it sends the block to the database. If fp is a display, ICF or printer file, the function updates the sysparm field. If it is unsuccessful, the num\_bytes field is set to a value less than size specified (move mode) or zero (locate mode) and errno is changed.

The value of errno may be set to:

## Value Meaning

### **ENOTWRITE**

The file is not open for write operations.

#### **ETRUNC**

Truncation occurred on an I/O operation.

#### **EIOERROR**

A non-recoverable I/O error occurred.

## **EIORECERR**

A recoverable I/O error occurred.

See Table 12 on page 485 and Table 14 on page 489 for errno settings.

## Example that uses Rwrite()

```
#include <stdio.h>
#include <recio.h>
#include <string.h>
#include <stdlib.h>
typedef struct {
   char name[20];
    char address[25];
} format1;
typedef struct
    char name[8];
   char password[10];
} format2;
typedef union {
    format1 fmt1;
   format2 fmt2;
} formats;
int main(void)
    RFILE *fp; /* File pointer
    RIOFB T *rfb; /*Pointer to the file's feedback structure
    XXIOFB T *iofb; /* Pointer to the file's feedback area
   formats buf, in buf, out buf; /* Buffers to hold data
 /* Open the device file.
   if (( fp = Ropen ( "MYLIB/T1677RD2", "ar+" )) == NULL )
```

```
printf ( "Could not open file\n" );
       exit (1);
   Racquire ( fp,"DEVICE1" );
                                  /* Acquire another device. Replace */
                                  /* with actual device name.
    Rformat ( fp,"FORMAT1" );
                                  /* Set the record format for the
                                  /* display file.
   rfb = _Rwrite ( fp, "", 0 ); /* Set up the display.
    _Rpgmdev ( fp,"DEVICE2" ); /* Change the default program device. */
                               /* Replace with actual device name.
    Rformat ( fp, "FORMAT2" );
                                /* Set the record format for the
                                /* display file.
                                                                     */
   rfb = _Rwrite ( fp, "", 0 ); /* Set up the display.
                                                                     */
   rfb = _Rwriterd ( fp, &buf, sizeof(buf) );
   rfb = _Rwrread ( fp, &in_buf, sizeof(in_buf), &out_buf,
                    sizeof(out buf ));
   _Rreadindv ( fp, &buf, sizeof(buf), __DFT );
                                 /* Read from the first device that */
                                 /* enters data - device becomes
                                 /* default program device.
/* Determine which terminal responded first.
   iofb = Riofbk ( fp );
   if (!strncmp ("FORMAT1", iofb -> rec format, 10))
       _Rrelease ( fp, "DEVICE1" );
   else
       _Rrelease(fp, "DEVICE2");
/* Continue processing.
                                                                  */
   printf ( "Data displayed is %45.45s\n", &buf);
    Rclose (fp);
Related Information
```

- "\_Rwrited() Write a Record Directly"
- "\_Rwriterd() Write and Read a Record" on page 310
- "\_Rwrread() Write and Read a Record (separate buffers)" on page 311

# Rwrited() — Write a Record Directly

## **Format**

```
#include <recio.h>
RIOFB T * Rwrited( RFILE *fp, void *buf, size t size, unsigned long rrn);
```

#### Language Level: ILE C Extension

Threadsafe: Yes. However, if the file pointer is passed among threads, the I/O feedback area is shared among those threads.

## Description

The Rwrited() function writes a record to the file associated with fp at the position specified by rrn. The Rwrited() function will only write over deleted records. The number of bytes copied from buf to the record is the minimum of size and the record length of the file (move mode only). If size is greater than the record length, the data is truncated, and errno is set to ETRUNC. One complete record is always written if the operation is successful.

The \_Rwrited() function has no effect on the position of the file for a read operation.

The Rwrited() function is valid for database, DDM and subfiles.

#### Return Value

The \_Rwrited() function returns a pointer to the \_RIOFB\_T structure associated with fp. If the \_Rwrited() operation is successful the num\_bytes field is set to the number of bytes transferred from the user's buffer to the system buffer (move mode) or the record length of the file (locate mode). The rrn field is updated. If fp is a display file, the sysparm field is updated. If it is unsuccessful, the num\_bytes field is set to a value less than size specified (move mode) or zero (locate mode) and errno is changed.

The value of errno may be set to:

## Value Meaning

#### **ENOTWRITE**

The file is not open for write operations.

## **ETRUNC**

Truncation occurred on an I/O operation.

#### **EIOERROR**

A non-recoverable I/O error occurred.

## **EIORECERR**

A recoverable I/O error occurred.

See Table 12 on page 485 and Table 14 on page 489 for errno settings.

Example that uses \_Rwrited()

```
#include <stdio.h>
#include <stdlib.h>
#include <recio.h>
#define LEN
                      10
#define NUM RECS
                      20
#define SUBFILENAME "MYLIB/T1677RD6"
                      "MYLIB/T1677RDB"
#define PFILENAME
typedef struct {
    char name[LEN];
    char phone [LEN];
} pf t;
#define RECLEN sizeof(pf t)
void init_subfile(_RFILE *, _RFILE *);
int main(\overline{v}oid)
     RFILE
                       *pf;
     RFILE
                      *subf;
/* Open the subfile and the physical file.
    if ((pf = Ropen(PFILENAME, "rr")) == NULL) {
    printf("can't open file %s\n", PFILENAME);
        exit(1);
    if ((subf = _Ropen(SUBFILENAME, "ar+")) == NULL) {
        printf("can't open file %s\n", SUBFILENAME);
        exit(2);
/* Initialize the subfile with records
  * from the physical file.
                                                      */
    init subfile(pf, subf);
/* Write the subfile to the display by writing
  * a record to the subfile control format.
     _Rformat(subf, "SFLCTL");
_Rwrite(subf, "", 0);
_Rreadnc(subf, "", 0);
/* Close the physical file and the subfile.
                                                      */
    _Rclose(pf);
    _Rclose(subf);
void init subfile( RFILE *pf, RFILE *subf)
         RIOFB_T
                        *fb;
        int
                        i;
        pf t
                        record;
/* Select the subfile record format.
                                                      */
         Rformat(subf, "SFL");
        for (i = 1; i <= NUM_RECS; i++)
             fb = Rreadn(pf, &record, RECLEN, __DFT);
             if (fb->num bytes != RECLEN)
                                             {
             printf("%d\n", fb->num_bytes);
             printf("%d\n", RECLEN);
                 printf("error occurred during read\n");
                 exit(3);
             fb = Rwrited(subf, &record, RECLEN, i);
             if (fb->num bytes != RECLEN) {
                 printf("error occurred during write\n");
                 exit(4);
        }
    }
```

- "\_Rwrite() Write the Next Record" on page 305
- "\_Rwriterd() Write and Read a Record" on page 310
- "\_Rwrread() Write and Read a Record (separate buffers)" on page 311

## \_Rwriterd() — Write and Read a Record

#### **Format**

```
#include <recio.h>
_RIOFB_T *_Rwriterd(_RFILE *fp, void *buf, size_t size);
```

Language Level: ILE C Extension

Threadsafe: No.

## Description

The \_Rwriterd() function performs a write and then a read operation on the file that is specified by *fp*. The minimum of size and the length of the current record format determines the amount of data to be copied between the system buffer and *buf* for both the write and read parts of the operation. If *size* is greater than the record length of the current format, errno is set to ETRUNC on the write part of the operation. If *size* is less than the length of the current record format, errno is set to ETRUNC on the read part of the operation.

The \_Rwriterd() function is valid for display and ICF files.

#### Return Value

The \_Rwriterd() function returns a pointer to the \_RIOFB\_T structure that is associated with *fp*. If the \_Rwriterd() operation is successful, the num\_bytes field is set to the number of bytes transferred from the system buffer to *buf* on the read part of the operation (move mode) or the record length of the file (locate mode).

The value of errno may be set to:

## Value Meaning

#### **ENOTUPD**

The file is not open for update operations.

#### **ETRUNC**

Truncation occurred on an I/O operation.

## **EIOERROR**

A non-recoverable I/O error occurred.

### **EIORECERR**

A recoverable I/O error occurred.

See Table 12 on page 485 and Table 14 on page 489 for errno settings.

Example that uses \_Rwriterd()

```
#include <stdio.h>
#include <recio.h>
#include <string.h>
#include <stdlib.h>
typedef struct {
    char name[20];
    char address[25];
} format1;
typedef struct {
    char name[8];
   char password[10];
} format2;
typedef union {
   format1 fmt1;
    format2 fmt2;
} formats;
int main(void)
    RFILE *fp; /* File pointer
    RIOFB T *rfb; /*Pointer to the file's feedback structure
   formats buf, in buf, out buf; /* Buffers to hold data
    /* Open the device file.
                                                                      */
    if (( fp = _{Ropen} ( "MYLIB/T1677RD2", "ar+" )) == NULL )
       printf ( "Could not open file\n" );
       exit ( 1 );
    Rpgmdev (fp, "DEVICE2");/* Change the default program device.
                              /* Replace with actual device name.
   _Rformat ( fp, "FORMAT2" ); /* Set the record format for the
                                 /* display file.
   rfb = _Rwrite ( fp, "", 0 ); /* Set up the display.
                                                                      */
   rfb = Rwriterd (fp, &buf, sizeof(buf));
    rfb = Rwrread (fp, &in buf, sizeof(in buf), &out buf,
                     sizeof(out buf ));
    /* Continue processing.
                                                                      */
    _Rclose ( fp );
```

- "\_Rwrite() Write the Next Record" on page 305
- "\_Rwrited() Write a Record Directly" on page 307
- "\_Rwrread() Write and Read a Record (separate buffers)"

# \_Rwrread() — Write and Read a Record (separate buffers)

#### **Format**

```
#include <recio.h>
_RIOFB_T *_Rwrread(_RFILE *fp, void *in_buf, size_t in_buf_size,
                   void *out_buf, size_t out_buf_size);
```

Language Level: ILE C Extension

Threadsafe: No.

## Description

The \_Rwrread() function performs a write and then a read operation on the file that is specified by fp. Separate buffers may be specified for the input and output data. The minimum of size and the length of the current record format determines the amount of data to be copied between the system buffer and the buffers for both the write and read parts of the operation. If out\_buf\_size is greater than the record length of the current format, errno is set to ETRUNC on the write part of the operation. If *in\_buf\_size* is less than the length of the current record format, errno is set to ETRUNC on the read part of the operation.

The Rwrread() function is valid for display and ICF files.

#### Return Value

The \_Rwrread() function returns a pointer to the \_RIOFB\_T structure that is associated with fp. If the Rwrread() operation is successful, the num\_bytes field is set to the number of bytes transferred from the system buffer to *in\_buf* in the read part of the operation (move mode) or the record length of the file (locate mode).

The value of errno may be set to:

## Value Meaning

#### **ENOTUPD**

The file is not open for update operations.

#### **ETRUNC**

Truncation occurred on an I/O operation.

#### **EIOERROR**

A non-recoverable I/O error occurred.

## **EIORECERR**

A recoverable I/O error occurred.

See Table 12 on page 485 and Table 14 on page 489 for errno settings.

Example that uses \_Rwrread()

```
#include <stdio.h>
#include <recio.h>
#include <string.h>
#include <stdlib.h>
typedef struct {
    char name[20];
    char address[25];
} format1;
typedef struct {
    char name[8];
    char password[10];
} format2;
typedef union {
    format1 fmt1;
    format2 fmt2;
} formats;
int main(void)
    RFILE *fp; /* File pointer
    RIOFB T *rfb; /*Pointer to the file's feedback structure
   formats buf, in buf, out buf; /* Buffers to hold data
    /* Open the device file.
                                                                      */
    if (( fp = _Ropen ( "MYLIB/T1677RD2", "ar+" )) == NULL )
        printf ( "Could not open file\n" );
       exit ( 1 );
    Rpgmdev (fp, "DEVICE2");/* Change the default program device.
                              /* Replace with actual device name.
    _Rformat ( fp, "FORMAT2" ); /* Set the record format for the
                                 /* display file.
   rfb = _Rwrite ( fp, "", 0 ); /* Set up the display.
                                                                      */
   rfb = Rwriterd (fp, &buf, sizeof(buf));
    rfb = Rwrread (fp, &in buf, sizeof(in buf), &out buf,
                    sizeof(out_buf ));
    /* Continue processing.
                                                                      */
    Rclose (fp);
```

#### **Related Information**

- "\_Rwrite() Write the Next Record" on page 305
- "\_Rwrited() Write a Record Directly" on page 307
- "\_Rwriterd() Write and Read a Record" on page 310

# scanf() — Read Data

## **Format**

```
#include <stdio.h>
int scanf(const char *format-string, argument-list);
```

#### Language Level: ANSI

Threadsafe: Yes.

## Description

The scanf() function reads data from the standard input stream stdin into the locations that is given by each entry in argument-list. Each argument must be a pointer to a variable with a type that corresponds to a type specifier in format-string. The format-string controls the interpretation of the input fields, and is a multibyte character string that begins and ends in its initial shift state.

The *format-string* can contain one or more of the following:

- White-space characters, as specified by the isspace() function (such as blanks and new-line characters). A white-space character causes the scanf() function to read, but not to store, all consecutive white-space characters in the input up to the next character that is not white space. One white-space character in format-string matches any combination of white-space characters in the input.
- Characters that are not white space, except for the percent sign character (%). A non-whitespace character causes the scanf() function to read, but not to store, a matching non-whitespace character. If the next character in stdin does not match, the scanf() function ends.
- Format specifications, introduced by the percent sign (%). A format specification causes the scanf() function to read and convert characters in the input into values of a specified type. The value is assigned to an argument in the argument

The scanf () function reads format-string from left to right. Characters outside of format specifications are expected to match the sequence of characters in stdin; the matched characters in stdin are scanned but not stored. If a character in stdin conflicts with format-string, scanf() ends. The conflicting character is left in stdin as if it had not been read.

When the first format specification is found, the value of the first input field is converted according to the format specification and stored in the location specified by the first entry in argument-list. The second format specification converts the second input field and stores it in the second entry in argument-list, and so on through the end of format-string.

An input field is defined as all characters up to the first white-space character (space, tab, or new line), up to the first character that cannot be converted according to the format specification, or until the field width is reached, whichever comes first. If there are too many arguments for the format specifications, the extra arguments are ignored. The results are undefined if there are not enough arguments for the format specifications.

A format specification has the following form:



Each field of the format specification is a single character or a number signifying a particular format option. The type character, which appears after the last optional format field, determines whether the input field is interpreted as a character, a

I

1

string, or a number. The simplest format specification contains only the percent sign and a *type* character (for example, %s).

Each field of the format specification is discussed in detail below. If a percent sign (%) is followed by a character that has no meaning as a format control character, that character and following characters up to the next percent sign are treated as an ordinary sequence of characters; that is, a sequence of characters that must match the input. For example, to specify a percent-sign character, use %%.

The following restrictions apply to pointer printing and scanning:

- If a pointer is printed out and scanned back from the same activation group, the scanned back pointer will be compared equal to the pointer that is printed out.
- If a scanf() family function scans a pointer that was printed out by a different activation group, the scanf() family function will set the pointer to NULL.

See the WebSphere Development Studio: ILE C/C++ Programmer's Guide for more information about using iSeries pointers.

An asterisk (\*) following the percent sign suppresses assignment of the next input field, which is interpreted as a field of the specified *type*. The field is scanned but not stored.

The *width* is a positive decimal integer controlling the maximum number of characters to be read from stdin. No more than *width* characters are converted and stored at the corresponding *argument*. Fewer than *width* characters are read if a white-space character (space, tab, or new line), or a character that cannot be converted according to the given format occurs before *width* is reached.

The optional size modifiers h, l, ll, and L indicate the size of the receiving object. The conversion characters d, i, and n must be preceded by h if the corresponding argument is a pointer to short int rather than a pointer to int, by l if it is a pointer to long int, or by ll if it is a pointer to long long int. Similarly, the conversion characters o, u, x, and X must be preceded by h if the corresponding argument is a pointer to unsigned short int rather than a pointer to unsigned int, by l if it is a pointer to unsigned long int, or by ll if it is a pointer to unsigned long long int. The conversion characters e, E, f, g, and G must be preceded by l if the corresponding argument is a pointer to double rather than a pointer to float, or by L if it is a pointer to a long double. Finally, the conversion characters c, s, and [ must be preceded by l if the corresponding argument is a pointer to wchar\_t rather than a pointer to a single byte character type. If an h, l, L or ll appears with any other conversion character, the behavior is undefined.

The *type* characters and their meanings are in the following table:

Character	Type of Input Expected	Type of Argument
d	Signed decimal integer	Pointer to int.
o	Unsigned octal integer	Pointer to unsigned int.
x, X	Unsigned hexadecimal integer	Pointer to unsigned int.
i	Decimal, hexadecimal, or octal integer	Pointer to int.
u	Unsigned decimal integer	Pointer to unsigned int.

Character	Type of Input Expected	Type of Argument
e, f, g, E, G	Floating-point value consisting of an optional sign (+ or -); a series of one or more decimal digits possibly containing a decimal point; and an optional exponent (e or E) followed by a possibly signed integer value.	Pointer to float.
D(n,p)	Packed decimal value consisting of an optional sign (+ or -); then a non-empty sequence of digits, optionally a series of one or more decimal digits possibly containing a decimal point, but not a decimal suffix. The subject sequence is defined as the longest initial subsequence of the input string, starting with the first non-whitespace character, in the expected form. It contains no characters if the input string is empty or consists entirely of white space, or if the first non-whitespace character is anything other than a sign, a digit, or a decimal point character.	Pointer to decimal(n,p). Since the internal representation of the binary coded decimal object is the same as the internal representation of the packed decimal data type, you can use the type character D(n,p).
С	Character; white-space characters that are ordinarily skipped are read when c is specified	Pointer to char large enough for input field.
S	String	Pointer to character array large enough for input field plus a ending null character (\0), which is automatically appended.
n	No input read from stream or buffer	Pointer to int, into which is stored the number of characters successfully read from the <i>stream</i> or buffer up to that point in the call to scanf().
р	Pointer to void converted to series of characters	Pointer to void.
lc	Multibyte character constant	Pointer to wchar_t.
ls	Multibyte string constant	Pointer to wchar_t string.

To read strings not delimited by space characters, substitute a set of characters in brackets ([]) for the s (string) type character. The corresponding input field is read up to the first character that does not appear in the bracketed character set. If the first character in the set is a caret (^), the effect is reversed: the input field is read up to the first character that does appear in the rest of the character set.

To store a string without storing an ending null character (\0), use the specification %ac, where a is a decimal integer. In this instance, the c type character means that the argument is a pointer to a character array. The next a characters are read from the input stream into the specified location, and no null character is added.

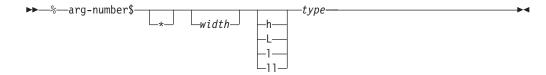
The input for a %x format specifier is interpreted as a hexadecimal number.

The scanf() function scans each input field character by character. It might stop reading a particular input field either before it reaches a space character, when the specified width is reached, or when the next character cannot be converted as

specified. When a conflict occurs between the specification and the input character, the next input field begins at the first unread character. The conflicting character, if there was one, is considered unread and is the first character of the next input field or the first character in subsequent read operations on stdin.

For %lc and %ls, specifies the data that is read is a multibyte string and is converted to wide characters as if by calls to mbtowc.

## **Alternative format specification** has the following form:



As an alternative, specific entries in the argument-list may be assigned by using the format specification outlined in the diagram above. This format specification and the previous format specification may not be mixed in the same call to scanf(). Otherwise, unpredictable results may occur.

The arg-number is a positive integer constant where 1 refers to the first entry in the argument-list. Arg-number may not be greater than the number of entries in the argument-list, or else the results are undefined. Arg-number also may not be greater than NL\_ARGMAX.

#### Return Value

I

I

1

I

The scanf() function returns the number of fields that were successfully converted and assigned. The return value does not include fields that were read but not assigned.

The return value is EOF for an attempt to read at end-of-file if no conversion was performed. A return value of 0 means that no fields were assigned.

### **Error Conditions**

If the type of the argument that is to be assigned into is different than the format specification, unpredictable results can occur. For example, reading a floating point value, but assigning it into a variable of type int, is incorrect and would have unpredictable results.

If there are more arguments than format specifications, the extra arguments are ignored. The results are undefined if there are not enough arguments for the format specifications.

If the format string contains an invalid format specification, and positional format specifications are being used, errno will be set to EILSEQ.

If positional format specifications are used and there are not enough arguments, errno will be set to EINVAL.

If a conversion error occurs, errno may be set to ECONVERT.

### Examples using scanf()

This example scans various types of data.

```
#include <stdio.h>
int main(void)
   int i;
   float fp;
   char c, s[81];
   printf("Enter an integer, a real number, a character "
          "and a string : \n");
   if (scanf("%d %f %c %s", &i, &fp, &c, s) != 4)
      printf("Not all fields were assigned\n");
   else
   {
      printf("integer = %d\n", i);
     printf("real number = %f\n", fp);
printf("character = %c\n", c);
     printf("string = %s\n",s);
   }
}
/******** If input is: 12 2.5 a yes, ************
****** then output should be similar to: ********
Enter an integer, a real number, a character and a string :
integer = 12
real number = 2.500000
character = a
string = yes
*/
```

This example converts a hexadecimal integer to a decimal integer. The while loop ends if the input value is not a hexadecimal integer.

```
#include <stdio.h>
int main(void)
  int number;
  printf("Enter a hexadecimal number or anything else to quit:\n");
  while (scanf("%x",&number))
     printf("Hexadecimal Number = %x\n",number);
     printf("Decimal Number = %d\n", number);
/******* If input is: 0x231 0xf5e 0x1 q, *********
****** then output should be similar to: ********
Enter a hexadecimal number or anything else to quit:
Hexadecimal Number = 231
Decimal Number = 561
Hexadecimal Number = f5e
Decimal Number = 3934
Hexadecimal Number = 1
              = 1
Decimal Number
*/
```

This example reads from stdin and assigns data by using the alternative positional format string.

```
#include <stdio.h>
int main(int argc, char *argv[])
{
  int i;
  char s[20];
  float f;

scanf("%2$s %3$f %1$d",&i, s, &f);

printf("The data read was %i\n%s\n%f\n,i,s,f);

return 0;
  }

/* If the input is : test 0.2 100
     then the output will be similar to: */
     The data read was
100
     test
     0.20000
```

This example reads in a multibyte character string into a wide Unicode string. The example can be compiled with either LOCALETYPE(\*LOCALEUCS2) or LOCALETYPE(\*LOCALEUTF).

```
#include <locale.h>
#include <stdio.h>
#include <wchar.h>

void main(void)
{
wchar_t uString[20];
setlocale(LC_UNI_ALL, "");
scanf("Enter a string %ls",uString);
printf("String read was %ls\n",uString);
}
/* if the input is : ABC
    then the output will be similiar to:
    String read was ABC

*/
```

### **Related Information**

- "fscanf() Read Formatted Data" on page 123
- "printf() Print Formatted Characters" on page 211
- "sscanf() Read Data" on page 339
- "wscanf() Read Data Using Wide-Character Format String" on page 482
- "fwscanf() Read Data from Stream Using Wide Character" on page 137
- "swscanf() Read Wide Character Data" on page 387
- "<stdio.h>" on page 14

# setbuf() — Control Buffering

**Format** 

```
#include <stdio.h>
void setbuf(FILE *, char *buffer);
```

Language Level: ANSI

Threadsafe: Yes.

### Description

If the operating system supports user-defined buffers, setbuf() controls buffering for the specified stream. The setbuf() function only works in ILE C when using the integrated file system. The stream pointer must refer to an open file before any I/O or repositioning has been done.

If the buffer argument is NULL, the stream is unbuffered. If not, the buffer must point to a character array of length BUFSIZ, which is the buffer size that is defined in the <stdio.h> include file. The system uses the buffer, which you specify, for input/output buffering instead of the default system-allocated buffer for the given *stream.* stdout, stderr, and stdin do not support user-defined buffers.

The setvbuf() function is more flexible than the setbuf() function.

#### Return Value

There is no return value.

## Example that uses setbuf()

This example opens the file setbuf.dat for writing. It then calls the setbuf() function to establish a buffer of length BUFSIZ. When string is written to the stream, the buffer buf is used and contains the string before it is flushed to the file.

```
#include <stdio.h>
int main(void)
  char buf[BUFSIZ];
  char string[] = "hello world";
  FILE *stream;
  memset(buf,'\0',BUFSIZ); /* initialize buf to null characters */
  stream = fopen("setbuf.dat", "wb");
  setbuf(stream,buf);
                          /* set up buffer */
  fwrite(string, sizeof(string), 1, stream);
  printf("%s\n",buf);
                         /* string is found in buf now */
  fclose(stream);
                          /* buffer is flushed out to myfile.dat */
```

## **Related Information**

- "fclose() Close Stream" on page 82
- "fflush() Write Buffer to File" on page 87
- "fopen() Open Files" on page 100
- "setvbuf() Control Buffering" on page 328

## setjmp() — Preserve Environment

#### **Format**

```
#include <setjmp.h>
int setjmp(jmp buf env);
```

Language Level: ANSI

Threadsafe: Yes.

### Description

The setjmp() function saves a stack environment that can subsequently be restored by the longjmp() function. The setjmp() and longjmp() functions provide a way to perform a non-local goto. They are often used in signal handlers.

A call to the setjmp() function causes it to save the current stack environment in env. A subsequent call to the longjmp() function restores the saved environment and returns control to a point corresponding to the setjmp() call. The values of all variables (except register variables) available to the function receiving control contain the values they had when the longjmp() function was called. The values of register variables are unpredictable. Nonvolatile auto variables that are changed between calls to the setjmp() function and the longjmp() function are also unpredictable.

#### Return Value

The setjmp() function returns the value 0 after saving the stack environment. If the setjmp() function returns as a result of a longjmp() call, it returns the *value* argument of the longjmp() function, or 1 if the *value* argument of the longjmp() function is 0. There is no error return value.

#### Example that uses setjmp()

This example stores the stack environment at the statement if(setimp(mark) != 0) ...

When the system first performs the if statement, it saves the environment in *mark* and sets the condition to FALSE because setjmp() returns a 0 when it saves the environment. The program prints the message:

```
setjmp has been called
```

The subsequent call to function p tests for a local error condition, which can cause it to perform the longjmp() function. Then, control returns to the original function using the environment that is saved in *mark*. This time, the condition is TRUE because -1 is the return value from the longjmp() function. The program then performs the statements in the block and prints:

```
setjmp has been called
```

Then the program calls the recover() function and exits.

```
#include <stdio.h>
#include <setjmp.h>
jmp buf mark;
```

```
void p(void);
void recover(void);
int main(void)
   if (setjmp(mark) != 0)
     printf("longjmp has been called\n");
     recover();
   printf("setjmp has been called\n");
  p();
   exit(1);
void p(void)
      longjmp(mark, -1);
void recover(void)
exit(1);
```

## **Related Information**

- "longjmp() Restore Stack Environment" on page 178
- "<setjmp.h>" on page 13

# setlocale() — Set Locale

## **Format**

```
#include <locale.h>
char *setlocale(int category, const char *locale);
```

Language Level: ANSI

Threadsafe: No.

## Description

The setlocale() function changes or queries variables that are defined in the <locale.h> include file, that indicate location. The values for category are listed below.

Category	Purpose
LC_ALL	Names entire locale of program.
LC_COLLATE	Affects behavior of the strcoll() and strxfrm() functions.
LC_CTYPE	Affects behavior of character handling functions.
LC_MONETARY	Affects monetary information returned by localeconv() and nl_langinfo() functions.
LC_NUMERIC	Affects the decimal-point character for the formatted input/output and string conversion functions, and the non-monetary formatting information returned by the localeconv() and nl_langinfo() functions.
LC_TIME	Affects behavior of the strftime() function and the time formatting information returned by the nl_langinfo() function.

Category	Purpose
LC_TOD	Affects the behavior of the time functions.
	The category LC_TOD has several fields in it. The TNAME field is the time zone name. The TZDIFF field is the difference between local time and Greenwich Meridian time. If the TNAME field is nonblank, then the TZDIFF field is used when determining the values that are returned by some of the time functions. This value takes precedence over the system value, QUTCOFFSET.
LC_UNI_ALL*	This category causes setlocale() to load all of the the LC_UNI_ categories from the locale specified. This category accepts only a locale with a UCS2 or UTF-32 CCSID.
LC_UNI_COLLATE*	Affects behavior of the wcscoll() and wcsxfrm() functions. This category accepts only a locale with a UCS2 or UTF-32 CCSID. <b>Note:</b> This category is not supported for UCS2.
LC_UNI_CTYPE*	Affects the behavior of the wide character handling functions. This category accepts only a locale with a UCS2 or UTF-32 CCSID.
LC_UNI_MESSAGES*	Affects the message formatting information returned by the _WCS_nl_langinfo() function. This category accepts only a locale with a UCS2 or UTF-32 CCSID.
LC_UNI_MONETARY*	Affects the monetary information returned by the wcslocaleconv() and _WCS_nl_langinfo() functions. This category accepts only a locale with a UCS2 or UTF-32 CCSID.
LC_UNI_NUMERIC*	Affects the decimal-point character for the wide character formatted input/output and wide character string conversion functions, and the non-monetary information returned by the wcslocaleconv() and _WCS_nl_langinfo() functions. This category accepts only a locale with a UCS2 or UTF-32 CCSID.
LC_UNI_TIME*	Affects the behavior of the wcsftime() function and the time formatting information returned by the _WCS_nl_langinfo() functions. This category accepts only a locale with a UCS2 or UTF-32 CCSID.
LC_UNI_TOD*	Affects the behavior of the wide character time functions. This category accepts only a locale with a UCS2 or UTF-32 CCSID.
To use categories with UNI in the name, LOCALETYPE(*LOCALEUCS2) or LOCALETYPE(*LOCALEUTF) must be specified on the compilation command. If LOCALETYPE(*LOCALEUCS2) is used, the locale specified must be a UCS2 locale. If LOCALETYPE(*LOCALEUTF) is used, the locale specified must be a UTF-32 locale.	

functions on the iSeries server. The original way to define setlocale() uses \*CLD locale objects to set the locale and retrieve locale-sensitive data. The second way to define setlocale() uses \*LOCALE objects to set the locale and retrieve locale-sensitive data. The original way is accessed by specifying LOCALETYPE(\*CLD) on the compilation command. The second way is accessed by specifying LOCALETYPE(\*LOCALE), LOCALETYPE(\*LOCALEUCS2), or LOCALETYPE(\*LOCALEUTF) on the compilation command. For more information on the two methods of locale definition in ILE C, see "International Locale Support" in the WebSphere Development Studio: ILE C/C++ Programmer's Guide.

## Setlocale using \*CLD locale objects

You can set the value of locale to "C", "", LC\_C, LC\_C\_GERMANY, LC\_C\_FRANCE, LC\_C\_SPAIN, LC\_C\_ITALY, LC\_C\_USA or LC\_C\_UK. A locale value of "C" indicates the default C environment. A locale value of "" tells the setlocale() function to use the default locale for the implementation.

## Setlocale with \*LOCALE objects.

You can set the value of locale to "", "C", "POSIX", or the fully qualified Integrated File System path name of a \*LOCALE object enclosed in double quotes. A locale value of "C" or "POSIX" indicates the default C \*LOCALE object. A locale value of "" tells the setlocale() function to use the default locale for the process.

The default locale for the process is determined using the following table:

LC_ALL	1. Check the LC_ALL environment variable <sup>1</sup> . If it is defined and not null, use the specified locale <sup>2</sup> for all POSIX locale categories. Otherwise, go to the next step.
	2. For each POSIX locale category (LC_CTYPE, LC_COLLATE, LC_TIME, LC_NUMERIC, LC_MESSAGES, LC_MONETARY, and LC_TOD), check the environment variable with the same name <sup>1</sup> . If it is defined and not null, use the locale specified <sup>2</sup> .
	3. Check the LANG environment variable <sup>1</sup> . For every locale category that was not set in the previous step, if the LANG environment variable is defined and not null, set the locale category to the specified locale <sup>2</sup> . Otherwise, set it to the default C *LOCALE object.
LC_CTYPE LC_COLLATE LC_TIME LC_NUMERIC LC_MESSAGES LC_MONETARY LC_TOD	<ol> <li>Check the LC_ALL environment variable<sup>1</sup>. If it is defined and not null, use the specified locale<sup>2</sup>. Otherwise, go to the next step.</li> <li>Check the environment variable with the same name<sup>1</sup> as the specified locale category. If it is defined and not null, use the locale specified<sup>2</sup>. Otherwise, go to the next step.</li> </ol>
	3. Check the LANG environment variable <sup>1</sup> . If it is defined and not null, set the locale category to the specified locale <sup>2</sup> . Otherwise, go to the next step.
	4. Set the locale category to the default C *LOCALE object.

1	LC_UNI_ALL	If your module is compiled with the LOCALETYPE(*LOCALEUCS2) option:
 		1. Check the LC_UCS2_ALL environment variable <sup>1</sup> . If it is defined and not null, use the specified locale for all Unicode locale categories. Otherwise, go to the next step.
 		2. For each Unicode locale category check the corresponding environment variable <sup>1</sup> (LC_UCS2_CTYPE, LC_UCS2_COLLATE, LC_UCS2_TIME, LC_UCS2_NUMERIC, LC_UCS2_MESSAGES, LC_UCS2_MONETARY, or LC_UCS2_TOD) <sup>3</sup> . If it is defined and not null, use the locale specified.
I I		3. Set the locale category to the default UCS2 *LOCALE object.
1		If your module is compiled with the LOCALETYPE(*LOCALEUTF) option:
 		1. Check the LC_UTF_ALL environment variable <sup>1</sup> . If it is defined and not null, use the specified locale for all Unicode locale categories. Otherwise, go to the next step.
 		2. For each Unicode locale category check the corresponding environment variable <sup>1</sup> (LC_UTF_CTYPE, LC_UTF_COLLATE, LC_UTF_TIME, LC_UTF_NUMERIC, LC_UTF_MESSAGES, LC_UTF_MONETARY, or LC_UTF_TOD) <sup>3</sup> . If it is defined and not null, use the locale specified.
 		3. Check the LANG environment variable <sup>1</sup> . For every locale category that was not set in the previous step, if the LANG environment variable is defined and not null, set the locale category to the specified locale. Otherwise, set it to the default UTF *LOCALE object.

LC\_UNI\_CTYPE LC\_UNI\_COLLATE LC\_UNI\_TIME LC\_UNI\_NUMERIC LC\_UNI\_MESSAGES LC\_UNI\_MONETARY LC\_UNI\_TOD of the following: Center).

If your module is compiled with the LOCALETYPE(\*LOCALEUCS2) option:

- 1. Check the environment variable corresponding to the specified locale category<sup>1</sup> (LC\_UCS2\_CTYPE, LC\_UCS2\_COLLATE, LC\_UCS2\_TIME, LC\_UCS2\_NUMERIC, LC\_UCS2\_MESSAGES, LC\_UCS2\_MONETARY, or LC\_UCS2\_TOD)<sup>3</sup>. If it is defined and not null, use the locale specified. Otherwise, go to the next step.
- 2. Check the LC\_UCS2\_ALL environment variable<sup>1</sup>. If it is defined and not null, use the specified locale. Otherwise, go to the next step.
- 3. Set the locale category to the default UCS2 \*LOCALE

If your module is compiled with the LOCALETYPE(\*LOCALEUTF) option:

- 1. Check the environment variable corresponding to the specified locale category<sup>1</sup> (LC\_UTF\_CTYPE, LC\_UTF\_COLLATE, LC\_UTF\_TIME, LC\_UTF\_NUMERIC, LC\_UTF\_MESSAGES, LC\_UTF\_MONETARY, or LC\_UTF\_TOD)3. If it is defined and not null, use the locale specified. Otherwise, go to the next step.
- 2. Check the LC\_UTF\_ALL environment variable<sup>1</sup>. If it is defined and not null, use the specified locale. Otherwise, go to the next step.
- 3. Check the LANG environment variable<sup>1</sup>. If the LANG environment variable is defined and not null, set the locale category to the specified locale. Otherwise, set it to the default UTF \*LOCALE object.

**Note:** <sup>1</sup> The environment variables with names corresponding to locale categories are created by the user. The LANG environment variable is automatically created during job initiation when you specify a locale path name for either

- the LOCALE parameter in your user profile (see the CHGUSRPRF (Change User Profile) command information in the iSeries Information
- the QLOCALE system value (see the QLOCALE system value information in the iSeries Information Center).

The locale environment variables are expected to contain a locale path name of the form /QSYS.LIB/<locname>.LOCALE or /QSYS.LIB/<libname>.LIB/<locname>.LOCALE. If your module is compiled with the LOCALETYPE(\*LOCALEUTF) option, the environment variable will be ignored if the <locname> portion of the path exceeds 8 characters. This restriction exists because a 2 character suffix must be appended to the locale name to get the name of the corresponding UTF locale.

**Note:** <sup>2</sup> When LOCALETYPE(\*LOCALEUTF) is specified on the compilation command, the setlocale() function appends a trailing "\_8" to the LC\_ALL, LC\_CTYPE, LC\_COLLATE, LC\_TIME, LC\_NUMERIC, LC\_MESSAGES, LC\_MONETARY, LC\_TOD, and LANG environment variables. If this locale is not found, the UTF default locale object is used. For example, setlocale(LC ALL, "") when LANG is set to /QSYS.LIB/EN US.LOCALE

Ι

1

1

LC\_UNI\_TIME, LC\_UNI\_NUMERIC, LC\_UNI\_MESSAGES, LC\_UNI\_MONETARY, or LC\_UNI\_TOD), setlocale() appends a trailing "\_4" to the locale name stored in the environment variable. This is an attempt to locate the corresponding UTF32 locale. If this locale is not found, the default UTF32 locale object is used. For example, setlocale(LC\_UNI\_TIME, "") when LANG is set to /QSYS.LIB/EN\_US.LOCALE causes setlocale() to attempt to load the locale /QSYS.LIB/EN US 4.LOCALE. Locale names ending in "\_4" and "\_8" follow a naming convention introduced by the CRTLOCALE CL command (see the CRTLOCALE (Create Locale) command information in the iSeries Information Center) for locales created with CCSID(\*UTF). Note: <sup>3</sup> The LC\_UNI\_ALL, LC\_UNI\_COLLATE, LC\_UNI\_CTYPE, LC\_UNI\_TIME, LC UNI NUMERIC, LC UNI MESSAGES, LC UNI MONETARY, and LC\_UNI\_TOD locale category names are shared between UCS2 and UTF. The environment variables corresponding to these categories cannot be shared, so the names of the environment variables do not exactly match the locale category names. For UCS2 environment variable names, "UNI" is replaced with "UCS2" (for example, LC\_UNI\_ALL locale category becomes LC UCS2 ALL environment variable). For UTF environment variable names, "UNI" is replaced with "UTF" (for example, LC\_UNI\_ALL locale category becomes LC\_UTF\_ALL environment variable).

If compiled with LOCALETYPE(\*LOCALEUCS2) or LOCALETYPE(\*LOCALEUTF), the locale must be a pointer to a valid Unicode locale for the categories starting with LC\_UNI\_, and must not be a Unicode locale for the other categories.

causes setlocale() to attempt to load the locale /QSYS.LIB/EN US 8.LOCALE.

If the LANG environment variable is used to set one of the Unicode locale

categories (LC\_UNI\_ALL, LC\_UNI\_CTYPE, LC\_UNI\_COLLATE,

#### Return Value

The setlocale() function returns a pointer to a string that, if passed back to the setlocale() function, would restore the locale to the previous setting. This string should be copied by the user as it will be overwritten on subsequent calls to setlocale().

**Note:** Because the string to which a successful call to setlocale() points may be overwritten by subsequent calls to the setlocale() function, you should copy the string if you plan to use it later. The exact format of the locale string is different between locale types of \*CLD, \*LOCALE, \*LOCALEUCS2, and \*LOCALEUTF.

To query the locale, give a NULL as the second parameter. For example, to query all the categories of your locale, enter the following statement:

```
char *string = setlocale(LC ALL, NULL);
```

#### **Error Conditions**

On error, the setlocale() function returns NULL, and the program's locale is not changed.

#### Example that uses \*CLD locale objects

```
/**********************************
This example sets the locale of the program to
LC_C_FRANCE *CLD and prints the string
that is associated with the locale. This example must be compiled with
the LOCALETYPE(*CLD) parameter on the compilation command.
#include <stdio.h>
#include <locale.h>
char *string;
int main(void)
  string = setlocale(LC ALL, LC C FRANCE);
  if (string != NULL)
  printf(" %s \n", string);
Example that uses *LOCALE objects
This example sets the locale of the program to be "POSIX" and prints
the string that is associated with the locale. This example must be
compiled with the LOCALETYPE(*LOCALE) parameter on the CRTCMOD or
CRTBNDC command.
#include <stdio.h>
#include <locale.h>
char *string;
int main(void)
  string = setlocale(LC_ALL, "POSIX");
  if (string != NULL)
    printf(" %s \n",string);
Related Information
```

- "getenv() Search for Environment Variables" on page 144
- "localeconv() Retrieve Information from the Environment" on page 168
- "nl\_langinfo() —Retrieve Locale Information" on page 206
- "<locale.h>" on page 7

# setvbuf() — Control Buffering

#### **Format**

```
#include <stdio.h>
int setvbuf(FILE *stream, char *buf, int type, size_t size);
```

Language Level: ANSI

Threadsafe: Yes.

## Description

The setvbuf() function allows control over the buffering strategy and buffer size for a specified stream. The setvbuf() function only works in ILE C when using the integrated file system. The stream must refer to a file that has been opened, but not read or written to.

The array pointed to by *buf* designates an area that you provide that the C library may choose to use as a buffer for the stream. A *buf* value of NULL indicates that no such area is supplied and that the C library is to assume responsibility for managing its own buffers for the stream. If you supply a buffer, it must exist until the stream is closed.

The *type* must be one of the following:

### Value Meaning

#### **IONBF**

No buffer is used.

## \_IOFBF

Full buffering is used for input and output. Use *buf* as the buffer and *size* as the size of the buffer.

### **IOLBF**

Line buffering is used. The buffer is deleted when a new-line character is written, when the buffer is full, or when input is requested.

If *type* is \_IOFBF or \_IOLBF, *size* is the size of the supplied buffer. If *buf* is NULL, the C library takes *size* as the suggested size for its own buffer. If *type* is \_IONBF, both *buf* and *size* are ignored.

The value for *size* must be greater than 0.

#### Return Value

The setvbuf() function returns 0 if successful. It returns nonzero if a value that is not valid was specified in the parameter list, or if the request cannot be performed.

The setvbuf() function has no effect on stdout, stdin, or stderr.

**Warning:** The array that is used as the buffer must still exist when the specified *stream* is closed. For example, if the buffer is declared within the scope of a function block, the *stream* must be closed before the function is ended and frees the storage allocated to the buffer.

## Example that uses setvbuf()

This example sets up a buffer of buf for stream1 and specifies that input to stream2 is to be unbuffered.

```
#include <stdio.h>
#define BUF_SIZE 1024

char buf[BUF_SIZE];
FILE *stream1, *stream2;

int main(void)
{
    stream1 = fopen("myfile1.dat", "r");
        stream2 = fopen("myfile2.dat", "r");

    /* stream1 uses a user-assigned buffer of BUF_SIZE bytes */
    if (setvbuf(stream1, buf, _IOFBF, sizeof(buf)) != 0)
        printf("Incorrect type or size of buffer\n");

    /* stream2 is unbuffered
    if (setvbuf(stream2, NULL, _IONBF, 0) != 0)
        printf("Incorrect type or size of buffer\n");

/* This is a program fragment and not a complete function example */
}
```

#### **Related Information**

- "fclose() Close Stream" on page 82
- "fflush() Write Buffer to File" on page 87
- "fopen() Open Files" on page 100
- "setbuf() Control Buffering" on page 319
- "<stdio.h>" on page 14

# signal() — Handle Interrupt Signals

### **Format**

```
#include <signal.h>
void ( *signal (int sig, void(*func)(int)) )(int);
```

Language Level: ANSI

Threadsafe: Yes.

### Description

The signal() function allows a program to choose one of several ways to handle an interrupt signal from the operating system or from the raise() function. If compiled with the SYSIFCOPT(\*ASYNCSIGNAL) option, this function uses asynchronous signals. The asynchronous version of this function behaves like sigaction() with SA\_NODEFER and SA\_RESETHAND options. Asynchronous signal handlers may not call abort() or exit(). The remainder of this function description will describe synchronous signals.

The *sig* argument must be one of the macros SIGABRT, SIGALL, SIGILL, SIGINT, SIGFPE, SIGIO, SIGOTHER, SIGSEGV, SIGTERM, SIGUSR1, or SIGUSR2, defined in the signal.h include file. SIGALL, SIGIO, and SIGOTHER are only supported by the ILE C/C++ Run-time library. The *func* argument must be one of the macros SIG\_DFL or SIG\_IGN, defined in the <signal.h> include file, or a function address.

The meaning of the values of *sig* is as follows:

## Value Meaning

#### **SIGABRT**

Abnormal termination

#### **SIGALL**

Catch-all for signals whose current handling action is SIG\_DFL.

When SYSIFCOPT(\*ASYNCSIGNAL) is specified, SIGALL is not a catch-all signal. A signal handler for SIGALL is only invoked for a user-raised SIGALL signal.

#### **SIGILL**

Detection of a function image that was not valid

### **SIGFPE**

Arithmetic exceptions that are not masked, such as overflow, division by zero, and operations that are not valid

#### **SIGINT**

Interactive attention

#### **SIGIO**

Record file I/O error

#### **SIGOTHER**

ILE C signal

#### **SIGSEGV**

Access to memory that was not valid

### **SIGTERM**

End request sent to the program

## SIGUSR1

Intended for use by user applications. (extension to ANSI)

## SIGUSR2

Intended for use by user applications. (extension to ANSI)

The action that is taken when the interrupt signal is received depends on the value of *func*.

## Value Meaning

#### SIG DFL

Default handling for the signal will occur.

### SIG\_IGN

The signal is to be ignored.

## Return Value

A return value of SIG\_ERR indicates an error in the call to signal(). If successful, the call to signal() returns the most recent value of *func*. The value of errno may be set to EINVAL (the signal is not valid).

### Example that uses signal()

This example shows you how to establish a signal handler.

```
#include <signal.h>
#include <stdio.h>
#include <stdlib.h>
#define ONE K 1024
#define OUT OF STORAGE
                             (SIGUSR1)
/* The SIGNAL macro does a signal() checking the return code */
#define SIGNAL(SIG, StrCln)
 if (signal((SIG), (StrCln)) == SIG ERR) {
   perror("Could not signal user signal");
    abort();
void StrCln(int);
void DoWork(char **, int);
int main(int argc, char *argv[]) {
 int size;
 char *buffer;
 SIGNAL(OUT_OF_STORAGE, StrCln);
 if (argc != 2) {
   printf("Syntax: %s size \n", argv[0]);
   return(-1);
 size = atoi(argv[1]);
 DoWork(&buffer, size);
 return(0);
void StrCln(int SIG_TYPE) {
 printf("Failed trying to malloc storage\n");
 SIGNAL(SIG_TYPE, SIG_DFL);
 exit(0);
void DoWork(char **buffer, int size) {
 int rc;
  *buffer = malloc(size*ONE K);
                                   /* get the size in number of K */
 if (*buffer == NULL) {
     if (raise(OUT OF STORAGE)) {
       perror("Could not raise user signal");
       abort();
    }
 return;
/* This is a program fragment and not a complete function example */
```

## **Related Information**

- "abort() Stop a Program" on page 38
- "atexit() Record Program Ending Function" on page 48
- "exit() End Program" on page 80
- "raise() Send Signal" on page 238
- "<signal.h>" on page 13
- signal() API in the APIs topic in the iSeries Information Center.

# sin() — Calculate Sine

**Format** 

```
#include <math.h>
double sin(double x);
```

## Language Level: ANSI

Threadsafe: Yes.

## Description

The sin() function calculates the sine of x, with x expressed in radians. If x is too large, a partial loss of significance in the result may occur.

### Return Value

The sin() function returns the value of the sine of x. The value of errno may be set to either EDOM or ERANGE.

## Example that uses sin()

This example computes y as the sine of  $\pi/2$ .

#### **Related Information**

- "acos() Calculate Arccosine" on page 40
- "asin() Calculate Arcsine" on page 44
- "atan() atan2() Calculate Arctangent" on page 47
- "cos() Calculate Cosine" on page 66
- "cosh() Calculate Hyperbolic Cosine" on page 67
- "sinh() Calculate Hyperbolic Sine"
- "tan() Calculate Tangent" on page 389
- "tanh() Calculate Hyperbolic Tangent" on page 390
- "<math.h>" on page 7

# sinh() — Calculate Hyperbolic Sine

## **Format**

```
#include <math.h>
double sinh(double x);
```

## Language Level: ANSI

Threadsafe: Yes.

## Description

The sinh() function calculates the hyperbolic sine of x, with x expressed in radians.

#### Return Value

The sinh() function returns the value of the hyperbolic sine of x. If the result is too large, the sinh() function sets errno to ERANGE and returns the value HUGE\_VAL (positive or negative, depending on the value of *x*).

## Example that uses sinh()

This example computes y as the hyperbolic sine of  $\pi/2$ .

```
#include <math.h>
#include <stdio.h>
int main(void)
  double pi, x, y;
  pi = 3.1415926535;
  x = pi/2;
  y = sinh(x);
  printf("sinh(%lf) = %lf\n", x, y);
/******** Output should be similar to: *******
sinh(1.570796) = 2.301299
```

#### Related Information

- "acos() Calculate Arccosine" on page 40
- "asin() Calculate Arcsine" on page 44
- "atan() atan2() Calculate Arctangent" on page 47
- "cos() Calculate Cosine" on page 66
- "cosh() Calculate Hyperbolic Cosine" on page 67
- "sin() Calculate Sine" on page 332
- "tan() Calculate Tangent" on page 389
- "tanh() Calculate Hyperbolic Tangent" on page 390
- "<math.h>" on page 7

# snprintf() — Print Formatted Data to Buffer

#### **Format**

```
#include <stdio.h>
int snprintf(char *buffer, size t n, const char *format-string,
             argument-list);
```

Language Level: ANSI

Threadsafe: Yes.

## Description

The snprintf() function formats and stores a series of characters and values in the array *buffer*. Any *argument-list* is converted and put out according to the corresponding format specification in the *format-string*. The snprintf() function is identical to the sprintf() function with the addition of the *n* argument, which indicates the maximum number of characters (including the ending null character) to be written to *buffer*.

The *format-string* consists of ordinary characters and has the same form and function as the format string for the printf() function.

#### Return Value

The snprintf() function returns the number of bytes that are written in the array, not counting the ending null character.

## Example that uses snprintf()

This example uses snprintf() to format and print various data.

```
#include <stdio.h>
char buffer[200];
int i, j;
double fp;
char *s = "baltimore";
char c;
int main(void)
   c = '1';
   i = 35;
   fp = 1.7320508;
   /* Format and print various data */
   j = snprintf(buffer, 6, "%s\n", s);
   j += snprintf(buffer+j, 6, "%c\n", c);
j += snprintf(buffer+j, 6, "%d\n", i);
j += snprintf(buffer+j, 6, "%f\n", fp);
   printf("string:\n%s\ncharacter count = %d\n", buffer, j);
/********* Output should be similar to: ********
string:
baltil
35
1.732
character count = 15
                                    */
```

#### Related Information

- "fprintf() Write Formatted Data to a Stream" on page 108
- "printf() Print Formatted Characters" on page 211
- "sprintf() Print Formatted Data to Buffer"
- "vsnprintf() Print Argument Data to Buffer" on page 414
- "<stdio.h>" on page 14

# sprintf() — Print Formatted Data to Buffer

**Format** 

```
#include <stdio.h>
int sprintf(char *buffer, const char *format-string, argument-list);
```

### Language Level: ANSI

Threadsafe: Yes.

## Description

The sprintf() function formats and stores a series of characters and values in the array buffer. Any argument-list is converted and put out according to the corresponding format specification in the format-string.

The format-string consists of ordinary characters and has the same form and function as the *format-string* argument for the printf() function.

### Return Value

The sprintf() function returns the number of bytes that are written in the array, not counting the ending null character.

## Example that uses sprintf()

This example uses sprintf() to format and print various data.

```
#include <stdio.h>
char buffer[200];
int i, j;
double fp;
char *s = "baltimore";
char c;
int main(void)
   c = '1';
   i = 35;
   fp = 1.7320508;
   /* Format and print various data */
   j = sprintf(buffer, "%s\n", s);
   j - sprintf(buffer+j, "%c\n", c);
j += sprintf(buffer+j, "%d\n", i);
j += sprintf(buffer+j, "%f\n", fp);
   printf("string:\n%s\ncharacter count = %d\n", buffer, j);
/******************* Output should be similar to: *********
string:
baltimore
35
1.732051
                                    */
character count = 24
```

### Related Information

- "fprintf() Write Formatted Data to a Stream" on page 108
- "printf() Print Formatted Characters" on page 211
- "sscanf() Read Data" on page 339

- "swprintf() Format and Write Wide Characters to Buffer" on page 385
- "vfprintf() Print Argument Data to Stream" on page 404
- "vprintf() Print Argument Data" on page 411
- "vsprintf() Print Argument Data to Buffer" on page 415
- "<stdio.h>" on page 14

# sqrt() — Calculate Square Root

#### **Format**

```
#include <math.h>
double sqrt(double x);
```

## Language Level: ANSI

Threadsafe: Yes.

## Description

The sqrt() function calculates the nonnegative value of the square root of x.

#### Return Value

The sqrt() function returns the square root result. If x is negative, the function sets errno to EDOM, and returns 0.

#### Example that uses sqrt()

This example computes the square root of the quantity that is passed as the first argument to main. It prints an error message if you pass a negative value.

```
#include <stdio.h>
#include <stdlib.h>
#include <math.h>
int main(int argc, char ** argv)
 char * rest;
 double value;
 if ( argc != 2 )
   printf( "Usage: %s value\n", argv[0] );
 else
   value = strtod( argv[1], &rest);
   if (value < 0.0)
      printf( "sqrt of a negative number\n" );
      printf("sqrt( %lf ) = %lf\n", value, sqrt( value ));
/************** If the input is 45, ******************
****** then the output should be similar to: *******
sqrt( 45.000000 ) = 6.708204
```

### **Related Information**

"exp() — Calculate Exponential Function" on page 81

- "hypot() Calculate Hypotenuse" on page 155
- "log() Calculate Natural Logarithm" on page 175
- "log10() Calculate Base 10 Logarithm" on page 176
- "pow() Compute Power" on page 210
- "<math.h>" on page 7

# srand() — Set Seed for rand() Function

#### **Format**

```
#include <stdlib.h>
void srand(unsigned int seed);
```

Language Level: ANSI

Threadsafe: No.

## Description

The srand() function sets the starting point for producing a series of pseudo-random integers. If srand() is not called, the rand() seed is set as if srand(1) were called at program start. Any other value for seed sets the generator to a different starting point.

The rand() function generates the pseudo-random numbers.

#### Return Value

There is no return value.

### Example that uses srand()

This example first calls srand() with a value other than 1 to initiate the random value sequence. Then the program computes five random values for the array of integers that are called ranvals.

```
#include <stdlib.h>
#include <stdio.h>
int main(void)
  int i, ranvals[5];
  srand(17);
  for (i = 0; i < 5; i++)
     ranvals[i] = rand();
     printf("Iteration %d ranvals [%d] = %d\n", i+1, i, ranvals[i]);
/******* Output should be similar to: *********
Iteration 1 ranvals [0] = 24107
Iteration 2 ranvals [1] = 16552
Iteration 3 ranvals [2] = 12125
Iteration 4 ranvals [3] = 9427
Iteration 5 ranvals [4] = 13152
*/
```

#### Related Information

- "rand(), rand\_r() Generate Random Number" on page 239
- "<stdlib.h>" on page 15

## sscanf() — Read Data

#### **Format**

```
#include <stdio.h>
int sscanf(const char *buffer, const char *format, argument-list);
```

## Language Level: ANSI

Threadsafe: Yes.

## Description

The sscanf() function reads data from *buffer* into the locations that are given by *argument-list*. Each *argument* must be a pointer to a variable with a type that corresponds to a type specifier in the *format-string*.

#### Return Value

The sscanf() function returns the number of fields that were successfully converted and assigned. The return value does not include fields that were read but not assigned.

The return value is EOF when the end of the string is encountered before anything is converted.

## Example that uses sscanf()

This example uses sscanf() to read various data from the string *tokenstring*, and then displays that data.

```
#include <stdio.h>
#include <stddef.h>
int main(void)
           *tokenstring = "15 12 14";
   char
   char *string = "ABC Z";
   wchar t ws[81];
   wchar_t wc;
int i;
    float fp;
   char s[81];
   char c;
    /* Input various data
    /* In the first invocation of sscanf, the format string is
    /* "%s %c%d%f". If there were no space between %s and %c,
    /* sscanf would read the first character following the
   /* string, which is a blank space.
   sscanf(tokenstring, "%s %c%d%f", s, &c, &i, &fp);
    sscanf(string, "%ls %lc", ws,&wc);
    /* Display the data */
    printf("\nstring = %s\n",s);
    printf("character = %c\n",c);
    printf("integer = %d\n",i);
```

-----

```
printf("floating-point number = %f\n",fp);
   printf("wide-character string = %S\n",ws);
   printf("wide-character = %C\n",wc);
/****** Output should be similar to: *********
string = 15
character = 1
integer = 2
floating-point number = 14.000000
wide-character string = ABC
wide-character = Z
```

## **Related Information**

- "fscanf() Read Formatted Data" on page 123
- "scanf() Read Data" on page 313
- "swscanf() Read Wide Character Data" on page 387
- "fwscanf() Read Data from Stream Using Wide Character" on page 137
- "wscanf() Read Data Using Wide-Character Format String" on page 482
- "sprintf() Print Formatted Data to Buffer" on page 335
- "<stdio.h>" on page 14

# strcasecmp() — Compare Strings without Case Sensitivity

#### **Format**

```
#include <strings.h>
int srtcasecmp(const char *string1, const char *string2);
```

Language Level: XPG4

Threadsafe: Yes.

## Description

The strcasecmp() function compares *string1* and *string2* without sensitivity to case. All alphabetic characters in string1 and string2 are converted to lowercase before comparison.

The strcasecmp() function operates on null terminated strings. The string arguments to the function are expected to contain a null character ('\0') marking the end of the string.

#### Return Value

The strcasecmp() function returns a value indicating the relationship between the two strings, as follows:

Table 6. Return values of strcasecmp()

Value	Meaning
Less than 0	string1 less than string2
0	string1 equivalent to string2
Greater than 0	string1 greater than string2

## Example that usesstrcasecmp()

```
This example uses strcasecmp() to compare two strings.
#include <stdio.h>
#include <strings.h>
int main(void)
 char_t *str1 = "STRING";
 char t *str2 = "string";
 int result;
 result = strcasecmp(str1, str2);
 if (result == 0)
   printf("Strings compared equal.\n");
 else if (result < 0)
   printf("\"%s\" is less than \"%s\".\n", str1, str2);
   printf("\"%s\" is greater than \"%s\".\n", str1, str2);
 return 0;
/***** The output should be similar to: *******
Strings compared equal.
****************************
```

### **Related Information**

- "strncasecmp() Compare Strings without Case Sensitivity" on page 359
- "strncmp() Compare Strings" on page 362
- "stricmp() Compare Strings without Case Sensitivity" on page 357
- "wcscmp() Compare Wide-Character Strings" on page 433
- "wcsncmp() Compare Wide-Character Strings" on page 443
- "\_wcsicmp() Compare Wide Character Strings without Case Sensitivity" on page 439
- "\_wcsnicmp() Compare Wide Character Strings without Case Sensitivity" on page 446
- "<strings.h>" on page 16

# strcat() — Concatenate Strings

#### **Format**

```
#include <string.h>
char *strcat(char *string1, const char *string2);
```

## Language Level: ANSI

Threadsafe: Yes.

#### Description

The strcat() function concatenates *string2* to *string1* and ends the resulting string with the null character.

The strcat() function operates on null-ended strings. The string arguments to the function should contain a null character (\0) that marks the end of the string. No length checking is performed. You should not use a literal string for a string1 value, although string2 may be a literal string.

If the storage of *string1* overlaps the storage of *string2*, the behavior is undefined.

#### Return Value

The strcat() function returns a pointer to the concatenated string (*string1*).

## Example that uses strcat()

This example creates the string "computer program" using strcat().

```
#include <stdio.h>
#include <string.h>
#define SIZE 40
int main(void)
 char buffer1[SIZE] = "computer";
 char * ptr;
 ptr = strcat( buffer1, " program" );
 printf( "buffer1 = %s\n", buffer1 );
/******* Output should be similar to: **********
buffer1 = computer program
```

### **Related Information**

- "strchr() Search for Character"
- "strcmp() Compare Strings" on page 343
- "strcpy() Copy Strings" on page 347
- "strcspn() Find Offset of First Character Match" on page 348
- "strncat() Concatenate Strings" on page 361
- "wcscat() Concatenate Wide-Character Strings" on page 430
- "wcsncat() Concatenate Wide-Character Strings" on page 442
- "<string.h>" on page 16

# strchr() — Search for Character

#### **Format**

```
#include <string.h>
char *strchr(const char *string, int c);
```

Language Level: ANSI

Threadsafe: Yes.

### Description

The strchr() function finds the first occurrence of a character in a string. The character c can be the null character ( $\setminus$ 0); the ending null character of *string* is included in the search.

The strchr() function operates on null-ended strings. The string arguments to the function should contain a null character (\0) that marks the end of the string.

#### Return Value

The strchr() function returns a pointer to the first occurrence of *c* that is converted to a character in *string*. The function returns NULL if the specified character is not found.

## Example that uses strchr()

This example finds the first occurrence of the character "p" in "computer program".

#### **Related Information**

- "strcat() Concatenate Strings" on page 341
- "strcmp() Compare Strings"
- "strcpy() Copy Strings" on page 347
- "strcspn() Find Offset of First Character Match" on page 348
- "strncmp() Compare Strings" on page 362
- "strpbrk() Find Characters in String" on page 367
- "strrchr() Locate Last Occurrence of Character in String" on page 373
- "strspn() —Find Offset of First Non-matching Character" on page 374
- "wcschr() Search for Wide Character" on page 431
- "wcsspn() Find Offset of First Non-matching Wide Character" on page 453
- "<string.h>" on page 16

# strcmp() — Compare Strings

### **Format**

```
#include <string.h>
int strcmp(const char *string1, const char *string2);
```

Language Level: ANSI

Threadsafe: Yes.

## Description

The strcmp() function compares *string1* and *string2*. The function operates on null-ended strings. The string arguments to the function should contain a null character (\0) that marks the end of the string.

#### Return Value

The strcmp() function returns a value indicating the relationship between the two strings, as follows:

Value	Meaning
Less than 0	string1 less than string2
0	string1 identical to string2
Greater than 0	string1 greater than string2

## Example that uses strcmp()

This example compares the two strings that are passed to main() using strcmp().

```
#include <stdio.h>
#include <string.h>
int main(int argc, char ** argv)
 int result;
 if ( argc != 3 )
   printf( "Usage: %s string1 string2\n", argv[0] );
 else
   result = strcmp( argv[1], argv[2] );
   if (result == 0)
    printf( "\"s\" is identical to \"s\"\n", argv[1], argv[2] );
   else if ( result < 0 )
    printf( "\"%s\" is less than \"%s\"\n", argv[1], argv[2] );
    printf( "\"s\" is greater than \"s\"\n", argv[1], argv[2] );
/************* If the input is the strings ****************
****** then the expected output is: **********
"is this first?" is greater than "is this before that one?"
```

#### **Related Information**

- "strcat() Concatenate Strings" on page 341
- "strchr() Search for Character" on page 342
- "strcpy() Copy Strings" on page 347
- "strcspn() Find Offset of First Character Match" on page 348
- "strncmp() Compare Strings" on page 362
- "strpbrk() Find Characters in String" on page 367
- "strrchr() Locate Last Occurrence of Character in String" on page 373
- "strspn() —Find Offset of First Non-matching Character" on page 374
- "wcschr() Search for Wide Character" on page 431
- "wcsspn() Find Offset of First Non-matching Wide Character" on page 453
- "<string.h>" on page 16

# strcmpi() - Compare Strings Without Case Sensitivity

## **Format**

```
#include <string.h>
int strcmpi(const char *string1, const char *string2);
```

**Note:** The strcmpi function is available for C++ programs. It is available for C only when the program defines the \_\_cplusplus\_\_strings\_\_ macro.

Language Level: Extension

Threadsafe: Yes.

### Description

strcmpi compares string1 and string2 without sensitivity to case. All alphabetic characters in the two arguments string1 and string2 are converted to lowercase before the comparison.

The function operates on null-ended strings. The string arguments to the function are expected to contain a null character (\0) marking the end of the string.

### Return Value

strcmpi returns a value indicating the relationship between the two strings, as follows:

Value	Meaning
Less than 0	string1 less than string2
0	string1 equivalent to string2
Greater than 0	string1 greater than string2

### Example that uses strcmpi()

```
This example uses strcmpi to compare two strings.
#include <stdio.h>
#include <string.h>
int main(void)
   /* Compare two strings without regard to case
```

```
if (0 == strcmpi("hello", "HELLO"))
   printf("The strings are equivalent.\n");
   printf("The strings are not equivalent.\n");
return 0;
```

The output should be:

The strings are equivalent.

#### **Related Information:**

- "strcoll() Compare Strings"
- "strcspn() Find Offset of First Character Match" on page 348
- "strdup Duplicate String" on page 350
- "stricmp() Compare Strings without Case Sensitivity" on page 357
- "strncmp() Compare Strings" on page 362
- "strnicmp Compare Substrings Without Case Sensitivity" on page 365
- "wcscmp() Compare Wide-Character Strings" on page 433
- "wcsncmp() Compare Wide-Character Strings" on page 443
- "strcasecmp() Compare Strings without Case Sensitivity" on page 340
- "strncasecmp() Compare Strings without Case Sensitivity" on page 359
- "<string.h>" on page 16

## strcoll() — Compare Strings

#### **Format**

```
#include <string.h>
int strcoll(const char *string1, const char *string2);
```

Language Level: ANSI

Threadsafe: Yes.

## Description

The strcoll() function compares two strings using the collating sequence that is specified by the program's locale.

The behavior of this function is affected by the LC\_COLLATE category of the current locale.

#### Return Value

The strcoll() function returns a value indicating the relationship between the strings, as listed below:

Value	Meaning
Less than 0	string1 less than string2
0	string1 equivalent to string2
Greater than 0	string1 greater than string2

If strcoll() is unsuccessful, errno is changed. The value of errno may be set to EINVAL (the *string1* or *string2* arguments contain characters that are not available in the current locale).

## Example that uses strcoll()

This example compares the two strings that are passed to main() using strcoll():

```
#include <stdio.h>
#include <string.h>
int main(int argc, char ** argv)
 int result;
 if ( argc != 3 )
   printf( "Usage: %s string1 string2\n", argv[0] );
 else
   result = strcoll( argv[1], argv[2] );
   if ( result == 0 )
    printf( "\"s\" is identical to \"s\"\n", argv[1], argv[2] );
   else if ( result < 0 )
    printf( "\"%s\" is less than \"%s\"\n", argv[1], argv[2] );
    printf( "\"%s\" is greater than \"%s\"\n", argv[1], argv[2] );
******* "firststring" and "secondstring", *********
****** then the expected output is: *********
"firststring" is less than "secondstring"
```

#### **Related Information**

- "setlocale() Set Locale" on page 322
- "strcmp() Compare Strings" on page 343
- "strncmp() Compare Strings" on page 362
- "wcscoll() —Language Collation String Comparison" on page 434
- "<string.h>" on page 16

# strcpy() — Copy Strings

#### **Format**

```
#include <string.h>
char *strcpy(char *string1, const char *string2);
```

Language Level: ANSI

Threadsafe: Yes.

Description

The strcpy() function copies *string*2, including the ending null character, to the location that is specified by *string*1.

The strcpy() function operates on null-ended strings. The string arguments to the function should contain a null character (\0) that marks the end of the string. No length checking is performed. You should not use a literal string for a *string1* value, although *string2* may be a literal string.

### Return Value

The strcpy() function returns a pointer to the copied string (*string1*).

## Example that uses strcpy()

This example copies the contents of source to destination.

#### Related Information

- "strcat() Concatenate Strings" on page 341
- "strchr() Search for Character" on page 342
- "strcmp() Compare Strings" on page 343
- "strcspn() Find Offset of First Character Match"
- "strncpy() Copy Strings" on page 364
- "strpbrk() Find Characters in String" on page 367
- "strrchr() Locate Last Occurrence of Character in String" on page 373
- "strspn() —Find Offset of First Non-matching Character" on page 374
- "wcscpy() Copy Wide-Character Strings" on page 435
- "wcsncpy() Copy Wide-Character Strings" on page 445
- "<string.h>" on page 16

# strcspn() — Find Offset of First Character Match

## Format

```
#include <string.h>
size t strcspn(const char *string1, const char *string2);
```

## Language Level: ANSI

Threadsafe: Yes.

## Description

The strcspn() function finds the first occurrence of a character in *string1* that belongs to the set of characters that is specified by *string2*. Null characters are not considered in the search.

The strcspn() function operates on null-ended strings. The string arguments to the function should contain a null character (\0) marking the end of the string.

### Return Value

The strcspn() function returns the index of the first character found. This value is equivalent to the length of the initial substring of *string1* that consists entirely of characters not in *string2*.

## Example that uses strcspn()

This example uses strcspn() to find the first occurrence of any of the characters "a", "x", "l", or "e" in *string*.

- "strcat() Concatenate Strings" on page 341
- "strchr() Search for Character" on page 342
- "strcmp() Compare Strings" on page 343
- "strcpy() Copy Strings" on page 347
- "strncmp() Compare Strings" on page 362
- "strpbrk() Find Characters in String" on page 367
- "strrchr() Locate Last Occurrence of Character in String" on page 373
- "strspn() —Find Offset of First Non-matching Character" on page 374

# strdup - Duplicate String

#### Format

```
#include <string.h>
char *strdup(const char *string);
```

**Note:** The strdup function is available for C++ programs. It is available for C only when the program defines the \_\_cplusplus\_\_strings\_\_ macro.

Language Level: XPG4, Extension

Threadsafe: Yes.

## Description

strdup reserves storage space for a copy of *string* by calling malloc. The string argument to this function is expected to contain a null character (\0) marking the end of the string. Remember to free the storage reserved with the call to strdup.

#### Return Value

strdup returns a pointer to the storage space containing the copied string. If it cannot reserve storage strdup returns NULL.

\*/

# Example that uses strdup()

This example uses strdup to duplicate a string and print the copy.

```
#include <stdio.h>
#include <string.h>
int main(void)
{
    char *string = "this is a copy";
    char *newstr;
    /* Make newstr point to a duplicate of string
    if ((newstr = strdup(string)) != NULL)
        printf("The new string is: %s\n", newstr);
    return 0;
}
```

The output should be:

The new string is: this is a copy

#### **Related Information:**

- "strcpy() Copy Strings" on page 347
- "strncpy() Copy Strings" on page 364
- "wcscpy() Copy Wide-Character Strings" on page 435
- "wcsncpy() Copy Wide-Character Strings" on page 445
- "wcscspn() Find Offset of First Wide-Character Match" on page 436
- "<string.h>" on page 16

# strerror() — Set Pointer to Run-Time Error Message

## **Format**

```
#include <string.h>
char *strerror(int errnum);
```

## Language Level: ANSI

Threadsafe: Yes.

## Description

The strerror() function maps the error number in *errnum* to an error message string.

### Return Value

ı

The strerror() function returns a pointer to the string. It does not return a NULL value. The value of errno may be set to **ECONVERT** (conversion error).

# Example that uses strerror()

This example opens a file and prints a run-time error message if an error occurs.

### Related Information

- "clearerr() Reset Error Indicators" on page 64
- "ferror() Test for Read/Write Errors" on page 87
- "perror() Print Error Message" on page 209
- "<string.h>" on page 16

# strfmon() — Convert Monetary Value to String

# Format

```
#include <monetary.h>
int strfmon(char *s, size_t maxsize, const char *format, argument_list);
```

# Language Level: XPG4

Threadsafe: Yes.

# Description

The strfmon() function places characters into the array pointed to by s as controlled by the string pointed to by *format*. No more than *maxsize* characters are placed into the array.

The character string format contains two types of objects: plain characters, which are copied to the output stream, and directives, each of which results in the fetching of zero or more arguments, which are converted and formatted. The results are undefined if there are insufficient arguments for the format. If the format is exhausted while arguments remain, the excess arguments are simply ignored. Only 15 significant digits are guaranteed on conversions involving double values.

A directive consists of a % character, optional conversion specifications, and a ending character that determines the directive's behavior.

A directive consists of the following sequence:

- · A % character.
- Optional flags.
- · Optional field width.
- · Optional left precision.
- · Optional right precision.
- · A required conversion character indicating the type of conversion to be performed.

Table 7. Flags

Flag	Meaning
=f	An = followed by a single character f which is used as the numeric fill character. By default the numeric fill character is a space character. This flag does not affect field width filling, which always uses a space character. This flag is ignored unless left precision is specified.
^	Do not use grouping characters when formatting the currency value. Default is to insert grouping characters as defined in the current locale.
+ or (	Specify the style representing positive and negative currency amounts. If + is specified, the locale's equivalent of + and – for monetary quantities will be used. If ( is specified, negative amounts are enclosed within parenthesis. Default is +.
!	Do not output the currency symbol. Default is to output the currency symbol.
-	Use left justification for double arguments. Default is right justification.

### Field Width

A decimal digit string w specifying a minimum field width in bytes in which the result of the conversion is right-justified (or left-justified if the flag - is specified). The default is 0.

## **Left Precision**

#n A # followed by a decimal digit string n specifying a maximum number of digits expected to be formatted to the left of the radix character. This option can be used to keep the formatted output from multiple calls to strfmon() aligned in the same columns. It can also be used to fill unused positions with a special character as in \$\*\*\*123.45. This option causes an

amount to be formatted as if it has the number of digits specified by n. If more than n digit positions are required, this conversion specification is ignored. Digit positions in excess of those actually required are filled with the numeric fill character (see the =f flag above).

If grouping has not been suppressed with the ^ flag, and it is defined for the current locale, grouping separators are inserted before the fill characters (if any) are added. Grouping separators are not applied to fill characters even if the fill character is a digit. To ensure alignment, any characters appearing before or after the number in the formatted output, such as currency or sign symbols, are padded as necessary with space characters to make their positive and negative formats an equal length.

# **Right Precision**

**.p** A period followed by a decimal digit string *p* specifies the number of digits after the radix character. If the value of the right precision *p* is 0, no radix character appears. If a right precision is not specified, a default specified by the current locale is used. The amount being formatted is rounded to the specified number of digits prior to formatting.

Table 8. Conversion Characters

Specifier	Meaning
%i	The double argument is formatted according to the locale's international currency format.
%n	The double argument is formatted according to the locale's national currency format.
%%	Is replaced by %. No argument is converted.

**Note:** This function is not available when LOCALETYPE(\*CLD) is specified on the compilation command.

## Return Value

ı

If the total number of resulting bytes including the ending null character is not more than *maxsize*, the strfmon() function returns the number of bytes placed into the array pointed to by *s*, but excludes the ending null character. Otherwise, zero is returned, and the contents of the array are undefined.

The value of errno may be set to:

**E2BIG** Conversion stopped due to lack of space in the buffer.

## Example that uses strfmon()

```
#include <stdio.h>
#include <monetary.h>
#include <locale.h>

int main(void)
{
    char string[100];
    double money = 1234.56;
    if (setlocale(LC_ALL, "/qsys.lib/en_us.locale") == NULL) {
        printf("Unable to setlocale().\n");
        exit(1);
    }

    strfmon(string, 100, "%i", money); /* USD 1,234.56 */
```

```
printf("%s\n", string);
strfmon(string, 100, "%n", money); /* $1,234.56 */
printf("%s\n", string);
     The output should be similar to:
    USD 1,234.56
    $1,234.56
```

#### **Related Information**

- "localeconv() Retrieve Information from the Environment" on page 168
- "<monetary.h>" on page 8

# strftime() — Convert Date/Time to String

#### **Format**

```
#include <time.h>
size t strftime(char *s, size t maxsize, const char *format,
                   const struct tm *timeptr);
```

Language Level: ANSI

Threadsafe: Yes.

### Description

The strftime() function places bytes into the array pointed to by s as controlled by the string pointed to by format. The format string consists of zero or more conversion specifications and ordinary characters. A conversion specification consists of a % character and a terminating conversion character that determines the behavior of the conversion. All ordinary characters (including the terminating null byte, and multi-byte chars) are copied unchanged into the array. If copying takes place between objects that overlap, then the behavior is undefined. No more than *maxsize* bytes are placed in the array. The appropriate characters are determined by the values contained in the structure pointed to by timeptr, and by the values stored in the current locale.

Each standard conversion specification is replaced by appropriate characters as described in the following table:

Specifier	Meaning
%a	Abbreviated weekday name.
%A	Full weekday name.
%b	Abbreviated month name.
%В	Full month name.
%с	Date/Time in the format of the locale.
%C	Century number [00-99], the year divided by 100 and truncated to an integer.
%d	Day of the month [01-31].
%D	Date Format, same as %m/%d/%y.
%e	Same as %d, except single digit is preceded by a space [1-31].
%g	2 digit year portion of ISO week date [00,99].

I

١

%G %h	4 digit year portion of ISO week date. Can be negative.
%h	
	Same as %b.
%Н	Hour in 24-hour format [00-23].
%I	Hour in 12-hour format [01-12].
%j	Day of the year [001-366].
%m	Month [01-12].
%M	Minute [00-59].
%n	Newline character.
%p	AM or PM string.
%r	Time in AM/PM format of the locale. If not available in the locale time format, defaults to the POSIX time AM/PM format: %I:%M:%S %p.
%R	24-hour time format without seconds, same as %H:%M.
%S	Second [00-61]. The range for seconds allows for a leap second and a double leap second.
%t	Tab character.
%T	24-hour time format with seconds, same as %H:%M:%S.
%u	Weekday [1,7]. Monday is 1 and Sunday is 7.
%U	Week number of the year [00-53]. Sunday is the first day of the week.
%V	ISO week number of the year [01-53]. Monday is the first day of the week. If the week containing January 1st has four or more days in the new year then it is considered week 1. Otherwise, it is the last week of the previous year, and the next year is week 1 of the new year.
%w	Weekday [0,6], Sunday is 0.
%W	Week number of the year [00-53]. Monday is the first day of the week.
%x	Date in the format of the locale.
%X	Time in the format of the locale.
%y	2 digit year [00,99].
%Y	4-digit year. Can be negative.
%z	UTC offset. Output is a string with format +HHMM or -HHMM, where + indicates east of GMT, - indicates west of GMT, HH indicates the number of hours from GMT, and MM indicates the number of minutes from GMT.
%Z	Time zone name.
%%	% character.

# **Modified Conversion Specifiers**

Some conversion specifiers can be modified by the E or O modifier characters to indicate that an alternate format or specification should be used rather than the one normally used by the unmodified conversion specifier. If a modified conversion specifier uses a field in the current locale that is unavailable, then the behavior will be as if the unmodified conversion specification were used. For example, if the *era* string is the empty string "", which means that the string is unavailable, then %EY would act like %Y.

**Note:** %C, %D, %e, %h, %n, %r, %R, %t, %T, %u, %V, and the modified conversion specifiers are not available when LOCALETYPE(\*CLD) is specified on the compilation command.

# Return Value

If the total number of resulting bytes including the terminating null byte is not more than maxsize, strftime() returns the number of bytes placed into the array pointed to by s, not including the terminating null byte. Otherwise, 0 is returned and the contents of the array are indeterminate.

If a conversion error occurs, errno may be set to ECONVERT.

Example that uses strftime()

```
#include <stdio.h>
#include <time.h>
int main(void)
    char s[100];
   int rc;
   time t temp;
   struct tm *timeptr;
    temp = time(NULL);
    timeptr = localtime(&temp);
    rc = strftime(s,sizeof(s),"Today is %A, %b %d.\nTime: %r", timeptr);
    printf("%d characters written.\n%s\n",rc,s);
   return 0;
}
/***************
    The output should be similar to:
    46 characters written
   Today is Wednesday, Oct 24.
   Time: 01:01:15 PM
```

### **Related Information**

- "asctime() Convert Time to Character String" on page 41
- "asctime\_r() Convert Time to Character String (Restartable)" on page 43
- "ctime() Convert Time to Character String" on page 68
- "ctime\_r() Convert Time to Character String (Restartable)" on page 69
- "gmtime() Convert Time" on page 151
- "gmtime\_r() Convert Time (Restartable)" on page 153
- "localtime() Convert Time" on page 173
- "localtime\_r() Convert Time (Restartable)" on page 174
- "setlocale() Set Locale" on page 322
- "strptime()— Convert String to Date/Time" on page 369
- "time() Determine Current Time" on page 391
- "<time.h>" on page 16

# stricmp() - Compare Strings without Case Sensitivity

# Format

| |

```
#include <string.h>
int stricmp(const char *string1, const char *string2);
```

**Note:** The stricmp function is available for C++ programs. It is available for C only when the program defines the \_\_cplusplus\_\_strings\_\_ macro.

Language Level: Extension

Threadsafe: Yes.

Description

stricmp compares *string1* and *string2* without sensitivity to case. All alphabetic characters in the two arguments *string1* and *string2* are converted to lowercase before the comparison.

The function operates on null-ended strings. The string arguments to the function are expected to contain a null character (\0) marking the end of the string.

#### Return Value

stricmp returns a value indicating the relationship between the two strings, as follows:

Value	Meaning
Less than 0	string1 less than string2
0	string1 equivalent to string2
Greater than 0	string1 greater than string2

## Example that uses stricmp()

This example uses stricmp to compare two strings.

```
#include <stdio.h>
#include <string.h>
int main(void)
{
    /* Compare two strings as lowercase
    if (0 == stricmp("hello", "HELLO"))
        printf("The strings are equivalent.\n");
    else
        printf("The strings are not equivalent.\n");
    return 0;
}
```

The output should be:

The strings are equivalent.

## **Related Information:**

- "strcmpi() Compare Strings Without Case Sensitivity" on page 345
- "strcoll() Compare Strings" on page 346
- "strcspn() Find Offset of First Character Match" on page 348
- "strdup Duplicate String" on page 350
- "strncmp() Compare Strings" on page 362
- "strcasecmp() Compare Strings without Case Sensitivity" on page 340
- "strncasecmp() Compare Strings without Case Sensitivity" on page 359
- "strnicmp Compare Substrings Without Case Sensitivity" on page 365
- "wcscmp() Compare Wide-Character Strings" on page 433
- "wcsncmp() Compare Wide-Character Strings" on page 443
- "<string.h>" on page 16

# strlen() — Determine String Length

### Format

```
#include <string.h>
size t strlen(const char *string);
```

## Language Level: ANSI

Threadsafe: Yes.

## Description

The strlen() function determines the length of *string* excluding the ending null character.

# Return Value

The strlen() function returns the length of string.

# Example that uses strlen()

This example determines the length of the string that is passed to main().

## **Related Information**

- "mblen() Determine Length of a Multibyte Character" on page 182
- "strncat() Concatenate Strings" on page 361
- "strncmp() Compare Strings" on page 362
- "strncpy() Copy Strings" on page 364
- "wcslen() Calculate Length of Wide-Character String" on page 440
- "<string.h>" on page 16

# strncasecmp() — Compare Strings without Case Sensitivity

#### **Format**

```
#include <strings.h>
int srtncasecmp(const char *string1, const char *string2, size_t count);
```

Language Level: XPG4

Threadsafe: Yes.

### Description

The strncasecmp() function compares up to *count* characters of *string1* and *string2* without sensitivity to case. All alphabetic characters in *string1* and *string2* are converted to lowercase before comparison.

The strncasecmp() function operates on null terminated strings. The string arguments to the function are expected to contain a null character ('\0') marking the end of the string.

### Return Value

Thestrncasecmp() function returns a value indicating the relationship between the two strings, as follows:

Table 9. Return values of strncasecmp()

Value	Meaning
Less than 0	string1 less than string2
0	string1 equivalent to string2
Greater than 0	string1 greater than string2

# Example that uses strncasecmp()

```
#include <stdio.h>
#include <strings.h>

int main(void)
{
    char_t *str1 = "STRING ONE";
    char_t *str2 = "string TWO";
    int result;

    result = strncasecmp(str1, str2, 6);

    if (result == 0)
        printf("Strings compared equal.\n");
    else if (result < 0)
        printf("\"%s\" is less than \"%s\".\n", str1, str2);
    else
        printf("\"%s\" is greater than \"%s\".\n", str1, str2);
    return 0;
}</pre>
```

This example uses strncasecmp() to compare two strings.

/\*\*\*\*\*\* The output should be similar to: \*\*\*\*\*\*\*\*\*\*

Strings compared equal.

\*

- "strcasecmp() Compare Strings without Case Sensitivity" on page 340
- "strncmp() Compare Strings" on page 362
- "stricmp() Compare Strings without Case Sensitivity" on page 357
- "wcscmp() Compare Wide-Character Strings" on page 433
- "wcsncmp() Compare Wide-Character Strings" on page 443
- "\_wcsicmp() Compare Wide Character Strings without Case Sensitivity" on page 439

- "\_wcsnicmp() Compare Wide Character Strings without Case Sensitivity" on page 446
- "<strings.h>" on page 16

# strncat() — Concatenate Strings

#### **Format**

```
#include <string.h>
char *strncat(char *string1, const char *string2, size_t count);
```

Language Level: ANSI

Threadsafe: Yes.

# Description

The strncat() function appends the first *count* characters of *string2* to *string1* and ends the resulting string with a null character (\0). If *count* is greater than the length of *string2*, the length of *string2* is used in place of *count*.

The strncat() function operates on null-ended strings. The string argument to the function should contain a null character (\0) marking the end of the string.

#### Return Value

The strncat() function returns a pointer to the joined string (*string1*).

# Example that uses strncat()

This example demonstrates the difference between strcat() and strncat(). The strcat() function appends the entire second string to the first, whereas strncat() appends only the specified number of characters in the second string to the first.

```
#include <stdio.h>
#include <string.h>
#define SIZE 40
int main(void)
 char buffer1[SIZE] = "computer";
 char * ptr;
 /* Call strcat with buffer1 and "program" */
 ptr = strcat( buffer1, " program" );
 printf( "strcat : buffer1 = \"%s\"\n", buffer1 );
 /* Reset buffer1 to contain just the string "computer" again */
 memset( buffer1, '\0', sizeof( buffer1 ));
 ptr = strcpy( buffer1, "computer" );
 /* Call strncat with buffer1 and " program" */ ptr = strncat( buffer1, " program", 3 );
 printf( "strncat: buffer1 = \"%s\"\n", buffer1 );
/****** Output should be similar to: *********
strcat : buffer1 = "computer program"
strncat: buffer1 = "computer pr"
```

## **Related Information**

- "strcat() Concatenate Strings" on page 341
- "strncmp() Compare Strings"
- "strncpy() Copy Strings" on page 364
- "strpbrk() Find Characters in String" on page 367
- "strrchr() Locate Last Occurrence of Character in String" on page 373
- "strspn() —Find Offset of First Non-matching Character" on page 374
- "wcscat() Concatenate Wide-Character Strings" on page 430
- "wcsncat() Concatenate Wide-Character Strings" on page 442
- "<string.h>" on page 16

# strncmp() — Compare Strings

#### **Format**

```
#include <string.h>
int strncmp(const char *string1, const char *string2, size t count);
```

Language Level: ANSI

Threadsafe: Yes.

# Description

The strncmp() function compares *string1* and *string2* to the maximum of *count*.

## Return Value

The strncmp() function returns a value indicating the relationship between the strings, as follows:

Value	Meaning
Less than 0	string1 less than string2
0	string1 equivalent to string2
Greater than 0	string1 greater than string2

## Example that uses strncmp()

This example demonstrates the difference between the strcmp() function and the strncmp() function.

```
#include <stdio.h>
#include <string.h>
#define SIZE 10
int main(void)
 int result;
 int index = 3;
 char buffer1[SIZE] = "abcdefg";
 char buffer2[SIZE] = "abcfg";
 void print result( int, char *, char * );
 result = strcmp( buffer1, buffer2 );
 printf( "Comparison of each character\n" );
 printf( " strcmp: " );
 print result( result, buffer1, buffer2 );
 result = strncmp( buffer1, buffer2, index);
 printf( "\nComparison of only the first %i characters\n", index );
 printf( " strncmp: ");
 print result( result, buffer1, buffer2 );
void print_result( int res, char * p_buffer1, char * p_buffer2 )
 if ( res == 0 )
   printf( "\"%s\" is identical to \"%s\"\n", p buffer1, p buffer2);
 else if (res < 0)
    printf( "\"%s\" is less than \"%s\"\n", p_buffer1, p_buffer2);
    printf( "\"%s\" is greater than \"%s\"\n", p buffer1, p buffer2 );
/****** Output should be similar to: ********
Comparison of each character
 strcmp: "abcdefg" is less than "abcfg"
Comparison of only the first 3 characters
 strncmp: "abcdefg" is identical to "abcfg"
```

- "strcmp() Compare Strings" on page 343
- "strcspn() Find Offset of First Character Match" on page 348
- "strncat() Concatenate Strings" on page 361

- "strncpy() Copy Strings"
- "strpbrk() Find Characters in String" on page 367
- "strrchr() Locate Last Occurrence of Character in String" on page 373
- "strspn() —Find Offset of First Non-matching Character" on page 374
- "wcscmp() Compare Wide-Character Strings" on page 433
- "wcsncmp() Compare Wide-Character Strings" on page 443
- "<string.h>" on page 16
- "\_wcsicmp() Compare Wide Character Strings without Case Sensitivity" on
- "\_wcsnicmp() Compare Wide Character Strings without Case Sensitivity" on page 446

# strncpy() — Copy Strings

#### **Format**

```
#include <string.h>
char *strncpy(char *string1, const char *string2, size t count);
```

Language Level: ANSI

Threadsafe: Yes.

# Description

The strncpy() function copies count characters of string2 to string1. If count is less than or equal to the length of string2, a null character (\0) is not appended to the copied string. If count is greater than the length of string2, the string1 result is padded with null characters (\0) up to length *count*.

### Return Value

The strncpy() function returns a pointer to *string1*.

# Example that uses strncpy()

This example demonstrates the difference between strcpy() and strncpy().

```
#include <stdio.h>
#include <string.h>
#define SIZE
int main(void)
  char source[ SIZE ] = "123456789";
  char source1[ SIZE ] = "123456789";
  char destination[ SIZE ] = "abcdefg";
  char destination1[ SIZE ] = "abcdefg";
  char * return string;
       index = 5;
  int
  /* This is how strcpy works */
  printf( "destination is originally = '%s'\n", destination );
  return_string = strcpy( destination, source );
  printf( "After strcpy, destination becomes 'ss'\n\n", destination );
  /* This is how strncpy works */
  printf( "destination1 is originally = \space{1}%s'\n", destination1 );
  return_string = strncpy( destination1, source1, index );
  printf( "After strncpy, destination1 becomes '%s'\n", destination1 );
/****** Output should be similar to: *********
destination is originally = 'abcdefg'
After strcpy, destination becomes '123456789'
destination1 is originally = 'abcdefg'
After strncpy, destination1 becomes '12345fg'
Related Information

    "strcpy() — Copy Strings" on page 347

    "strcspn() — Find Offset of First Character Match" on page 348
```

- "strncat() Concatenate Strings" on page 361
- "strncmp() Compare Strings" on page 362
- "strpbrk() Find Characters in String" on page 367
- "strrchr() Locate Last Occurrence of Character in String" on page 373
- "strspn() —Find Offset of First Non-matching Character" on page 374
- "<string.h>" on page 16

# strnicmp - Compare Substrings Without Case Sensitivity

#### Format

1

```
#include <string.h>
int strnicmp(const char *string1, const char *string2, int n);
```

**Note:** The strnset and strset functions are available for C++ programs. They are available for C only when the program defines the \_\_cplusplus\_\_strings\_\_ macro.

Language Level: Extension

Threadsafe: Yes.

#### Description

strnicmp compares, at most, the first n characters of string1 and string2 without sensitivity to case.

The function operates on null terminated strings. The string arguments to the function are expected to contain a null character (\0) marking the end of the string.

#### Return Value

strnicmp returns a value indicating the relationship between the substrings, as follows:

\*/

Value	Meaning
Less than 0	substring1 less than substring2
0	substring1 equivalent to substring2
Greater than 0	substring1 greater than substring2

## Example that uses strnicmp()

This example uses strnicmp to compare two strings.

```
#include <stdio.h>
#include <string.h>
int main(void)
  char *str1 = "THIS IS THE FIRST STRING";
  char *str2 = "This is the second string";
  int numresult:
    /* Compare the first 11 characters of str1 and str2
       without regard to case
  numresult = strnicmp(str1, str2, 11);
  if (numresult < 0)</pre>
     printf("String 1 is less than string2.\n");
  else
      if (numresult > 0)
         printf("String 1 is greater than string2.\n");
        printf("The two strings are equivalent.\n");
   return 0;
```

The output should be:

The two strings are equivalent.

### **Related Information:**

- "strcmp() Compare Strings" on page 343
- "strcmpi() Compare Strings Without Case Sensitivity" on page 345
- "stricmp() Compare Strings without Case Sensitivity" on page 357
- "strncmp() Compare Strings" on page 362
- "wcscmp() Compare Wide-Character Strings" on page 433
- "wcsncmp() Compare Wide-Character Strings" on page 443
- "<string.h>" on page 16

# strnset - strset - Set Characters in String

#### **Format**

```
#include <string.h>
char *strnset(char *string, int c, size_t n);
char *strset(char *string, int c);
```

**Note:** The strnset and strset functions are available for C++ programs. They are available for C only when the program defines the \_\_cplusplus\_\_strings\_\_ macro.

Language Level: Extension

Threadsafe: Yes.

# Description

| |

Ι

strnset sets, at most, the first n characters of string to c (converted to a char). If n is greater than the length of string, the length of string is used in place of n. strset sets all characters of string, except the ending null character ( $\setminus 0$ ), to c (converted to a char). For both functions, the string is a null-terminated string.

#### Return Value

Both strset and strnset return a pointer to the altered string. There is no error return value.

# Example that uses strnset() and strset()

In this example, strnset sets not more than four characters of a string to the character 'x'. Then the strset function changes any non-null characters of the string to the character 'k'.

```
#include <stdio.h>
#include <string.h>
int main(void)
{
    char str[] = "abcdefghi";
    printf("This is the string: %s\n", str);
    printf("This is the string after strnset: %s\n", strnset((char*)str, 'x', 4));
    printf("This is the string after strset: %s\n", strset((char*)str, 'k'));
    return 0;
}
```

# The output should be:

```
This is the string: abcdefghi
This is the string after strnset: xxxxefghi
This is the string after strset: kkkkkkkkk
```

#### **Related Information:**

- "strchr() Search for Character" on page 342
- "strpbrk() Find Characters in String"
- "wcschr() Search for Wide Character" on page 431
- "wcspbrk() Locate Wide Characters in String" on page 447
- "<string.h>" on page 16

# strpbrk() — Find Characters in String

**Format** 

```
#include <string.h>
char *strpbrk(const char *string1, const char *string2);
```

## Language Level: ANSI

Threadsafe: Yes.

## Description

The strpbrk() function locates the first occurrence in the string pointed to by *string1* of any character from the string pointed to by *string2*.

### Return Value

The strpbrk() function returns a pointer to the character. If *string1* and *string2* have no characters in common, a NULL pointer is returned.

## Example that uses strpbrk()

This example returns a pointer to the first occurrence in the array *string* of either a or b.

- "strchr() Search for Character" on page 342
- "strcmp() Compare Strings" on page 343
- "strcspn() Find Offset of First Character Match" on page 348
- "strncmp() Compare Strings" on page 362
- "strrchr() Locate Last Occurrence of Character in String" on page 373
- "strspn() —Find Offset of First Non-matching Character" on page 374
- "wcschr() Search for Wide Character" on page 431
- "wcscspn() Find Offset of First Wide-Character Match" on page 436
- "wcspbrk() Locate Wide Characters in String" on page 447
- "wcsrchr() Locate Last Occurrence of Wide Character in String" on page 450
- "wcswcs() Locate Wide-Character Substring" on page 465
- "<string.h>" on page 16

# strptime()— Convert String to Date/Time

#### **Format**

#include <time.h>
char \*strptime(const char \*buf, const char \*format, struct tm \*tm);

Language Level: XPG4

Threadsafe: Yes.

# Description

The strptime() function converts the character string pointed to by *buf* to values that are stored in the *tm* structure pointed to by *tm*, using the format specified by *format*.

The *format* contains zero or more directives. A directive contains either an ordinary character (not % or a white space), or a conversion specification. Each conversion specification is composed of a % character followed by one or more conversion characters, which specify the replacement required. There must be a white space or other delimiter in both *buf* and *format* to be guaranteed that the function will behave as expected. There must be a delimiter between two string-to-number conversions, or the first number conversion may convert characters that belong to the second conversion specifier.

Any whitespace (as specified by isspace()) encountered before a directive is scanned in either the format string or the input string will be ignored. A directive that is an ordinary character must exactly match the next scanned character in the input string. Case is relevant when matching ordinary character directives. If the ordinary character directive in the format string does not match the character in the input string, strptime is not successful. No more characters will be scanned.

Any other conversion specification is matched by scanning characters in the input string until a character that is not a possible character for that specification is found or until no more characters can be scanned. If the specification was string-to-number, the possible character range is +,- or a character specified by isdigit(). Number specifiers do not require leading zeros. If the specification needs to match a field in the current locale, scanning is repeated until a match is found. Case is ignored when matching fields in the locale. If a match is found, the structure pointed to by *tm* will be updated with the corresponding locale information. If no match is found, strptime is not successful. No more characters will be scanned.

Missing fields in the *tm* structure may be filled in by strftime if given enough information. For example, if a date is given, tm\_yday can be calculated.

Each standard conversion specification is replaced by appropriate characters as described in the following table:

Specifier	Meaning
%a	Name of day of the week, can be either the full name or an abbreviation.
%A	Same as %a.
%b	Month name, can be either the full name or an abbreviation.

Specifier	Meaning
%B	Same as %b.
%с	Date/time, in the format of the locale.
%C	Century number [00–99]. Calculates the year if a two-digit year is used.
%d	Day of the month [1–31].
%D	Date format, same as %m/%d/%y.
%e	Same as %d.
%g	2 digit year portion of ISO week date [00–99].
%G	4 digit year portion of ISO week date. Can be negative.
%h	Same as %b.
%Н	Hour in 24-hour format [0–23].
%I	Hour in 12-hour format [1-12].
%j	Day of the year [1-366].
%m	Month [1-12].
%M	Minute [0-59].
%n	Skip all whitespaces until a newline character is found.
%p	AM or PM string, used for calculating the hour if 12-hour format is used.
%r	Time in AM/PM format of the locale. If not available in the locale time format, defaults to the POSIX time AM/PM format: %I:%M:%S %p.
%R	24-hour time format without seconds, same as %H:%M.
%S	Second [00-61]. The range for seconds allows for a leap second and a double leap second.
%t	Skip all whitespaces until a tab character is found.
%T	24 hour time format with seconds, same as %H:%M:%S.
%u	Weekday [1-7]. Monday is 1 and Sunday is 7.
%U	Week number of the year [0-53], Sunday is the first day of the week. Used in calculating the day of the year.
%V	ISO week number of the year [1-53]. Monday is the first day of the week. If the week containing January 1st has four or more days in the new year, it is considered week 1. Otherwise, it is the last week of the previous year, and the next week is week 1 of the new year. Used in calculating the day of the year.
%w	Weekday [0 -6]. Sunday is 0.
%W	Week number of the year [0-53]. Monday is the first day of the week. Used in calculating the day of the year.
%X	Date in the format of the locale.
%X	Time in the format of the locale.
%у	2-digit year [0-99].
%Y	4-digit year. Can be negative.
%Z	UTC offset. Output is a string with format +HHMM or -HHMM, where + indicates east of GMT, - indicates west of GMT, HH indicates the number of hours from GMT, and MM indicates the number of minutes from GMT.
%Z	Time zone name.

Specifier	Meaning
%%	% character.

# **Modified Conversion Specifiers**

Some conversion specifiers can be modified by the E or O modifier characters to indicate that an alternate format or specification should be used. If a modified conversion specifier uses a field in the current locale that is unavailable, then the behavior will be as if the unmodified conversion specification were used. For example, if the *era* string is the empty string "", which means that *era* is unavailable, then "EY would act like "Y."

Specifier	Meaning
%Ec	Date/time for current era.
%EC	Era name.
%Ex	Date for current era.
%EX	Time for current era.
%Ey	Era year. This is the offset from the base year.
%EY	Year for the current era.
%Od	Day of the month using alternate digits.
%Oe	Same as %Od.
%OH	Hour in 24-hour format using alternate digits.
%OI	Hour in 12-hour format using alternate digits.
%Om	Month using alternate digits.
%OM	Minutes using alternate digits.
%OS	Seconds using alternate digits.
%Ou	Day of the week using alternate digits. Monday is 1 and Sunday is 7.
%OU	Week number of the year using alternate digits. Sunday is the first day of the week.
%OV	ISO week number of the year using alternate digits. See %V for explanation of ISO week number.
%Ow	Weekday using alternate digit. Sunday is 0 and Saturday is 6.
%OW	Week number of the year using alternate digits. Monday is the first day of the week.
%Oy	2-digit year using alternate digits.

**Note:** This function is not available when LOCALETYPE(\*CLD) is specified on the compilation command.

#### Return Value

1

1

On successful completion, the strptime() function returns a pointer to the character following the last character parsed. Otherwise, a null pointer is returned. The value of errno may be set to ECONVERT (conversion error).

# Example that uses strptime()

```
#include <stdio.h>
#include <locale.h>
#include <time.h>
int main(void)
    char buf[100];
    time t t;
    struct tm *timeptr,result;
    setlocale(LC ALL,"/QSYS.LIB/EN US.LOCALE");
    t = time(NULL);
    timeptr = localtime(&t);
    strftime(buf,sizeof(buf), "%a %m/%d/%Y %r", timeptr);
    if(strptime(buf, "%a %m/%d/%Y %r",&result) == NULL)
          printf("\nstrptime failed\n");
   else
          printf("tm_hour: %d\n",result.tm_hour);
          printf('tm_nour. %d\n',result.tm_nour)
printf("tm_min: %d\n',result.tm_min);
printf("tm_sec: %d\n",result.tm_sec);
printf("tm_mon: %d\n",result.tm_mon);
          printf("tm mday: %d\n",result.tm mday);
          printf("tm year: %d\n",result.tm year);
          printf("tm_yday: %d\n",result.tm_yday);
          printf("tm_wday: %d\n",result.tm_wday);
   }
   return 0;
/***********************
     The output should be similar to:
     Tue 10/30/2001 10:59:10 AM
     tm_hour: 10
     tm min: 59
     tm sec: 10
     tm_mon: 9
     tm mday: 30
     tm year: 101
     tm_yday: 302
     tm wday: 2
************************************
```

- "asctime() Convert Time to Character String" on page 41
- "asctime\_r() Convert Time to Character String (Restartable)" on page 43
- "ctime() Convert Time to Character String" on page 68
- "ctime\_r() Convert Time to Character String (Restartable)" on page 69
- "gmtime() Convert Time" on page 151
- "gmtime\_r() Convert Time (Restartable)" on page 153
- "localtime() Convert Time" on page 173
- "localtime\_r() Convert Time (Restartable)" on page 174
- "setlocale() Set Locale" on page 322
- "strftime() Convert Date/Time to String" on page 354
- "time() Determine Current Time" on page 391
- "<time.h>" on page 16
- "wcsptime()— Convert Wide Character String to Date/Time" on page 448

# strrchr() — Locate Last Occurrence of Character in String

#### **Format**

```
#include <string.h>
char *strrchr(const char *string, int c);
```

## Language Level: ANSI

Threadsafe: Yes.

# Description

The strrchr() function finds the last occurrence of *c* (converted to a character) in *string*. The ending null character is considered part of the *string*.

#### Return Value

The strrchr() function returns a pointer to the last occurrence of *c* in *string*. If the given character is not found, a NULL pointer is returned.

# Example that uses strrchr()

This example compares the use of strchr() and strrchr(). It searches the string for the first and last occurrence of p in the string.

```
#include <stdio.h>
#include <string.h>
#define SIZE 40
int main(void)
 char buf[SIZE] = "computer program";
 char * ptr;
 int ch = 'p';
 /* This illustrates strchr */
 ptr = strchr( buf, ch );
 printf( "The first occurrence of %c in '%s' is '%s'\n", ch, buf, ptr );
 /* This illustrates strrchr */
 ptr = strrchr( buf, ch );
 printf( "The last occurrence of %c in '%s' is '%s'\n", ch, buf, ptr );
/****** Output should be similar to: *********
The first occurrence of p in 'computer program' is 'puter program'
The last occurrence of p in 'computer program' is 'program'
```

- "strchr() Search for Character" on page 342
- "strcmp() Compare Strings" on page 343
- "strcspn() Find Offset of First Character Match" on page 348
- "strncmp() Compare Strings" on page 362
- "strpbrk() Find Characters in String" on page 367
- "strspn() —Find Offset of First Non-matching Character" on page 374

# strspn() —Find Offset of First Non-matching Character

#### **Format**

```
#include <string.h>
size t strspn(const char *string1, const char *string2);
```

## Language Level: ANSI

Threadsafe: Yes.

# Description

The strspn() function finds the first occurrence of a character in *string1* that is not contained in the set of characters that is specified by string2. The null character (\0) that ends *string2* is not considered in the matching process.

#### Return Value

The strspn() function returns the index of the first character found. This value is equal to the length of the initial substring of string1 that consists entirely of characters from *string2*. If *string1* begins with a character not in *string2*, the strspn() function returns 0. If all the characters in string1 are found in string2, the length of *string1* is returned.

## Example that uses strspn()

This example finds the first occurrence in the array string of a character that is not an a, b, or c. Because the string in this example is cabbage, the strspn() function returns 5, the length of the segment of cabbage before a character that is not an a, b, or c.

```
#include <stdio.h>
#include <string.h>
int main(void)
 char * string = "cabbage";
 char * source = "abc";
 int index;
 index = strspn( string, "abc" );
 printf( "The first %d characters of \"%s\" are found in \"%s\"\n",
         index, string, source );
/****** Output should be similar to: ********
The first 5 characters of "cabbage" are found in "abc"
*/
```

- "strcat() Concatenate Strings" on page 341
- "strchr() Search for Character" on page 342
- "strcmp() Compare Strings" on page 343
- "strcpy() Copy Strings" on page 347
- "strcspn() Find Offset of First Character Match" on page 348

- "strpbrk() Find Characters in String" on page 367
- "strrchr() Locate Last Occurrence of Character in String" on page 373
- "wcschr() Search for Wide Character" on page 431
- "wcscspn() Find Offset of First Wide-Character Match" on page 436
- "wcspbrk() Locate Wide Characters in String" on page 447
- "wcsspn() Find Offset of First Non-matching Wide Character" on page 453
- "wcswcs() Locate Wide-Character Substring" on page 465
- "wcsrchr() Locate Last Occurrence of Wide Character in String" on page 450
- "<string.h>" on page 16

# strstr() — Locate Substring

## **Format**

```
#include <string.h>
char *strstr(const char *string1, const char *string2);
```

Language Level: ANSI

Threadsafe: Yes.

## Description

The strstr() function finds the first occurrence of *string2* in *string1*. The function ignores the null character (\0) that ends *string2* in the matching process.

#### Return Value

The strstr() function returns a pointer to the beginning of the first occurrence of *string2* in *string1*. If *string2* does not appear in *string1*, the strstr() function returns NULL. If *string2* points to a string with zero length, the strstr() function returns *string1*.

## Example that uses strstr()

This example locates the string "haystack" in the string "needle in a haystack".

### Related Information

• "strchr() — Search for Character" on page 342

- "strcmp() Compare Strings" on page 343
- "strcspn() Find Offset of First Character Match" on page 348
- "strncmp() Compare Strings" on page 362
- "strpbrk() Find Characters in String" on page 367
- "strrchr() Locate Last Occurrence of Character in String" on page 373
- "strspn() —Find Offset of First Non-matching Character" on page 374
- "wcschr() Search for Wide Character" on page 431
- "wcscspn() Find Offset of First Wide-Character Match" on page 436
- "wcspbrk() Locate Wide Characters in String" on page 447
- "wcsrchr() Locate Last Occurrence of Wide Character in String" on page 450
- "wcsspn() Find Offset of First Non-matching Wide Character" on page 453
- "wcswcs() Locate Wide-Character Substring" on page 465
- "<string.h>" on page 16

# strtod() — Convert Character String to Double

#### **Format**

```
#include <stdlib.h>
double strtod(const char *nptr, char **endptr);
```

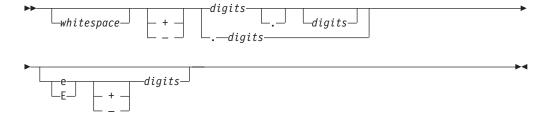
Language Level: ANSI

Threadsafe: Yes.

## Description

The strtod() function converts a character string to a double-precision value. The parameter *nptr* points to a sequence of characters that can be interpreted as a numeric value of the type double. This function stops reading the string at the first character that it cannot recognize as part of a number. This character can be the null character at the end of the string.

The strtod() function expects *nptr* to point to a string with the following form:



The first character that does not fit this form stops the scan.

The behavior of this function is affected by the LC\_NUMERIC category of the current locale.

#### Return Value

The strtod() function returns the value of the floating-point number, except when the representation causes an underflow or overflow. For an overflow, it returns -HUGE\_VAL or +HUGE\_VAL; for an underflow, it returns 0.

In both cases, errno is set to ERANGE, depending on the base of the value. If the string pointed to by *nptr* does not have the expected form, no conversion is performed and the value of *nptr* is stored in the object pointed to by *endptr*, provided that *endptr* is not a NULL pointer.

The strtod() function does not fail if a character other than a digit follows an E or e read in as an exponent. For example, 100elf will be converted to the floating-point value 100.0.

## Example that uses strtod()

This example converts the strings to a double value. It prints out the converted value and the substring that stopped the conversion.

```
#include <stdlib.h>
#include <stdio.h>
int main(void)
   char *string, *stopstring;
  double x;
   string = "3.1415926This stopped it";
  x = strtod(string, &stopstring);
   printf("string = %s\n", string);
  printf(" strtod = %1f\n", x);
printf(" Stopped scan at %s\n\n", stopstring);
  string = "100ergs";
   x = strtod(string, &stopstring);
   printf("string = \"%s\"\n", string);
  printf(" strtod = %lf\n", x);
printf(" Stopped scan at \"%s\"\n\n", stopstring);
/****** Output should be similar to: *********
string = 3.1415926This stopped it
   strtod = 3.141593
   Stopped scan at This stopped it
string = 100ergs
   strtod = 100.000000
   Stopped scan at ergs
```

- "atof() Convert Character String to Float" on page 49
- "atoi() Convert Character String to Integer" on page 50
- "atol() atoll() Convert Character String to Long or Long Integer" on page 51
- "strtol() strtoll() Convert Character String to Long and Long Long Integer" on page 380
- "strtoul() strtoull() Convert Character String to Unsigned Long and Unsigned Long Integer" on page 382
- "wcstod() Convert Wide-Character String to Double" on page 455
- "<stdlib.h>" on page 15

# strtok() — Tokenize String

#### **Format**

#include <string.h> char \*strtok(char \*string1, const char \*string2);

Language Level: ANSI

Threadsafe: No. Use strtok r() instead.

# Description

The strtok() function reads string1 as a series of zero or more tokens, and string2 as the set of characters serving as delimiters of the tokens in *string1*. The tokens in string1 can be separated by one or more of the delimiters from string2. The tokens in *string1* can be located by a series of calls to the strtok() function.

In the first call to the strtok() function for a given *string1*, the strtok() function searches for the first token in string1, skipping over leading delimiters. A pointer to the first token is returned.

When the strtok() function is called with a NULL string1 argument, the next token is read from a stored copy of the last non-null string1 parameter. Each delimiter is replaced by a null character. The set of delimiters can vary from call to call, so string2 can take any value. Note that the initial value of string1 is not preserved after the call to the strtok() function.

Note that the strtok() function writes data into the buffer. The function should be passed to a non-critical buffer containing the string to be tokenized because the buffer will be damaged by the strtok() function.

### Return Value

The first time the strtok() function is called, it returns a pointer to the first token in string1. In later calls with the same token string, the strtok() function returns a pointer to the next token in the string. A NULL pointer is returned when there are no more tokens. All tokens are null-ended.

Note: The strtok() function uses an internal static pointer to point to the next token in the string being tokenized. A reentrant version of the strtok() function, strtok\_r(), which does not use any internal static storage, can be used in place of the strtok() function.

#### Example that uses strtok()

Using a loop, this example gathers tokens, separated by commas, from a string until no tokens are left. The example prints the tokens, a string, of, and tokens.

### **Related Information**

- "strcat() Concatenate Strings" on page 341
- "strchr() Search for Character" on page 342
- "strcmp() Compare Strings" on page 343
- "strcpy() Copy Strings" on page 347
- "strcspn() Find Offset of First Character Match" on page 348
- "strspn() —Find Offset of First Non-matching Character" on page 374
- "strtok\_r() Tokenize String (Restartable)"
- "<string.h>" on page 16

# strtok\_r() — Tokenize String (Restartable)

#### **Format**

Language Level: XPG4

Threadsafe: Yes.

# Description

This function is the restartable version of strtok().

The strtok\_r() function reads *string* as a series of zero or more tokens, and *seps* as the set of characters serving as delimiters of the tokens in *string*. The tokens in *string* can be separated by one or more of the delimiters from *seps*. The arguments *lasts* points to a user-provided pointer, which points to stored information necessary for the strtok\_r() function to continue scanning the same string.

In the first call to the strtok r() function for a given null-ended *string*, it searches for the first token in string, skipping over leading delimiters. It returns a pointer to the first character of the first token, writes a null character into string immediately following the returned token, and updates the pointer to which *lasts* points.

To read the next token from *string*, call the strtok\_r() function with a NULL *string* argument. This causes the strtok\_r() function to search for the next token in the previous token string. Each delimiter is replaced in the original string is replaced by a null character, and the pointer to which lasts points is updated. The set of delimiters in seps can vary from call to call, but lasts must remain unchanged from the previous call. When no tokens remain in *string*, a NULL pointer is returned.

#### Return Value

The first time the strtok r() function is called, it returns a pointer to the first token in *string*. In later calls with the same token string, the strtok r() function returns a pointer to the next token in the string. A NULL pointer is returned when there are no more tokens. All tokens are null-ended.

### **Related Information**

- "strcat() Concatenate Strings" on page 341
- "strchr() Search for Character" on page 342
- "strcmp() Compare Strings" on page 343
- "strcpy() Copy Strings" on page 347
- "strcspn() Find Offset of First Character Match" on page 348
- "strspn() —Find Offset of First Non-matching Character" on page 374
- "strtok() Tokenize String" on page 378
- "<string.h>" on page 16

# strtol() — strtoll() — Convert Character String to Long and Long Long Integer

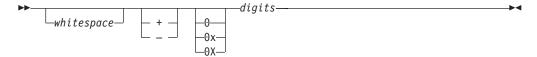
```
Format (strtol())
#include <stdlib.h>
long int strtol(const char *nptr, char **endptr, int base);
Format (strtoll())
#include <stdlib.h>
long long int strtoll(char *string, char **endptr, int base);
Language Level: ANSI
```

Threadsafe: Yes.

## Description

The strtol() function converts a character string to a long integer value. The parameter *nptr* points to a sequence of characters that can be interpreted as a numeric value of type long int.

The strtoll() function converts a character string to a long long integer value. The parameter *nptr* points to a sequence of characters that can be interpreted as a numeric value of type long long int.



If the *base* parameter is a value between 2 and 36, the subject sequence's expected form is a sequence of letters and digits representing an integer whose radix is specified by the *base* parameter. This sequence is optionally preceded by a positive (+) or negative (-) sign. Letters from a to z inclusive (either upper or lower case) are ascribed the values 10 to 35; only letters whose ascribed values are less than that of the base parameter are permitted. If the base parameter has a value of 16, the characters 0x or 0X optionally precede the sequence of letters and digits, following the positive (+) or negative (-) sign, if present.

If the value of the base parameter is 0, the string determines the base. After an optional leading sign a leading 0 indicates octal conversion, a leading 0x or 0X indicates hexadecimal conversion, and all other leading characters result in decimal conversion.

These functions scan the string up to the first character that is inconsistent with the *base* parameter. This character may be the null character ('\0') at the end of the string. Leading white-space characters are ignored, and an optional sign may precede the digits.

If the value of the *endptr* parameter is not null a pointer, a pointer to the character that ended the scan is stored in the value pointed to by *endptr*. If a value cannot be formed, the value pointed to by *endptr* is set to the *nptr* parameter

## Return Value

If base has an invalid value (less than 0, 1, or greater than 36), errno is set to EINVAL and 0 is returned. The value pointed to by the *endptr* parameter is set to the value of the *nptr* parameter.

If the value is outside the range of representable values, errno is set to ERANGE. If the value is positive, the strtol() function will return LONG\_MAX, and the strtoll() function will return LONGLONG\_MAX. If the value is negative, the strtol() function will return LONG\_MIN, and the strtoll() function will return LONGLONG\_MIN.

If no characters are converted, the strtoll() and strtol() functions will set errno to EINVAL and 0 is returned. For both functions, the value pointed to by *endptr* is set to the value of the *nptr* parameter. Upon successful completion, both functions return the converted value.

## Example that uses strtol()

This example converts the strings to a long value. It prints out the converted value and the substring that stopped the conversion.

1

| |

```
#include <stdlib.h>
#include <stdio.h>
int main(void)
   char *string, *stopstring;
  long 1;
  int bs;
  string = "10110134932";
  printf("string = %s\n", string);
for (bs = 2; bs <= 8; bs *= 2)</pre>
      1 = strtol(string, &stopstring, bs);
      printf(" strtol = %ld (base %d)\n", l, bs);
      printf(" Stopped scan at %s\n\n", stopstring);
/****** Output should be similar to: *********
string = 10110134932
  strtol = 45 (base 2)
  Stopped scan at 34932
  strtol = 4423 (base 4)
  Stopped scan at 4932
```

#### **Related Information**

- "atof() Convert Character String to Float" on page 49
- "atoi() Convert Character String to Integer" on page 50
- "atol() atoll() Convert Character String to Long or Long Long Integer" on page 51
- "strtod() Convert Character String to Double" on page 376
- "strtoul() strtoull() Convert Character String to Unsigned Long and Unsigned Long Long Integer"
- "wcstol() wcstoll() Convert Wide Character String to Long and Long Long Integer" on page 458
- "<stdlib.h>" on page 15


# strtoul() — strtoull() — Convert Character String to Unsigned Long and **Unsigned Long Long Integer**

```
Format (strtoul())
#include <stdlib.h>
unsigned long int strtoul(const char *nptr, char **endptr, int base);
Format (strtoull())
#include <stdlib.h>
unsigned long long int strtoull(char *string, char **endptr, int base);
Language Level: ANSI
Threadsafe: Yes.
Description
```

The strtoul() function converts a character string to an unsigned long integer value. The parameter *nptr* points to a sequence of characters that can be interpreted as a numeric value of type unsigned long int.

The strtoull() function converts a character string to an unsigned long long integer value. The parameter *nptr* points to a sequence of characters that can be interpreted as a numeric value of type unsigned long long int.

When you use these functions, the *nptr* parameter should point to a string with the following form:



If the *base* parameter is a value between 2 and 36, the subject sequence's expected form is a sequence of letters and digits representing an integer whose radix is specified by the base parameter. This sequence is optionally preceded by a positive (+) or negative (-) sign. Letters from a to z inclusive (either upper or lower case) are ascribed the values 10 to 35. Only letters whose ascribed values are less than that of the base parameter are permitted. If the *base* parameter has a value of 16 the characters 0x or 0x optionally precede the sequence of letters and digits, following the positive (+) or negative (-) sign, if present.

If the value of the *base* parameter is 0, the string determines the *base*. After an optional leading sign a leading 0 indicates octal conversion, a leading 0x or 0x indicates hexadecimal conversion, and all other leading characters result in decimal conversion.

These functions scan the string up to the first character that is inconsistent with the base parameter. This character may be the null character ('\0') at the end of the string. Leading white-space characters are ignored, and an optional sign may precede the digits.

If the value of the *endptr* parameter is not null a pointer, a pointer to the character that ended the scan is stored in the value pointed to by endptr. If a value cannot be formed, the value pointed to by *endptr* is set to the *nptr* parameter.

# Return Value

If *base* has an invalid value (less than 0, 1, or greater than 36), errno is set to EINVAL and 0 is returned. The value pointed to by the *endptr* parameter is set to the value of the *nptr* parameter.

If the value is outside the range of representable values, errno is set to ERANGE. The strtoul() function will return ULONG\_MAX and the strtoull() function will return ULONGLONG\_MAX.

If no characters are converted, the strtoull() function will set errno to EINVAL and 0 is returned. The strtoul() function will return 0 but will not set errno to EINVAL. In both cases the value pointed to by *endptr* is set to the value of the *nptr* parameter. Upon successful completion, both functions return the converted value.

# Example that uses strtoul()

This example converts the string to an unsigned long value. It prints out the converted value and the substring that stopped the conversion.

```
#include <stdio.h>
#include <stdlib.h>
#define BASE 2
int main(void)
  char *string, *stopstring;
  unsigned long ul;
  string = "1000e13 e";
  printf("string = %s\n", string);
  ul = strtoul(string, &stopstring, BASE);
  printf(" strtoul = %ld (base %d)\n", ul, BASE);
  printf("
           Stopped scan at %s\n\n", stopstring);
/****** Output should be similar to: *********
string = 1000e13 e
  strtoul = 8 (base 2)
  Stopped scan at e13 e
```

#### Related Information

- "atof() Convert Character String to Float" on page 49
- "atoi() Convert Character String to Integer" on page 50
- "atol() atoll() Convert Character String to Long or Long Long Integer" on page 51
- "strtod() Convert Character String to Double" on page 376
- "strtol() strtoll() Convert Character String to Long and Long Long Integer" on page 380
- "wcstoul() wcstoull() Convert WideCharacter String to Unsigned Long and Unsigned Long Long Integer" on page 463
- "<stdlib.h>" on page 15

# strxfrm() — Transform String

# **Format**

```
#include <string.h>
size_t strxfrm(char *string1, const char *string2, size_t count);
```

Language Level: ANSI

Threadsafe: Yes.

## Description

The strxfrm() function transforms the string pointed to by *string2* and places the result into the string pointed to by string1. The transformation is determined by the program's current locale. The transformed string is not necessarily readable, but can be used with the strcmp() or the strncmp() functions.

The behavior of this function is affected by the LC\_COLLATE category of the current locale.

# Return Value

The strxfrm() function returns the length of the transformed string, excluding the ending null character. If the returned value is greater than or equal to *count*, the contents of the transformed string are indeterminate.

If strxfrm() is unsuccessful, errno is changed. The value of errno may be set to EINVAL (the *string1* or *string2* arguments contain characters which are not available in the current locale).

# Example that uses strxfrm()

This example prompts the user to enter a string of characters, then uses strxfrm() to transform the string and return its length.

```
#include <stdio.h>
#include <string.h>

int main(void)
{
    char *string1, buffer[80];
    int length;

    printf("Type in a string of characters.\n ");
    string1 = gets(buffer);
    length = strxfrm(NULL, string1, 0);
    printf("You would need a %d element array to hold the string\n",length);
    printf("\n\n%s\n\n transformed according",string1);
    printf(" to this program's locale. \n");
}
```

#### **Related Information**

- "localeconv() Retrieve Information from the Environment" on page 168
- "setlocale() Set Locale" on page 322
- "strcmp() Compare Strings" on page 343
- "strcoll() Compare Strings" on page 346
- "strncmp() Compare Strings" on page 362
- "<string.h>" on page 16

# swprintf() — Format and Write Wide Characters to Buffer

#### **Format**

Language Level: ANSI

Threadsafe: Yes.

Description

The swprintf() function formats and stores a series of wide characters and values into the wide-character buffer wesbuffer. The swprintf() function is equivalent to the sprintf() function, except that it operates on wide characters.

The value *n* specifies the maximum number of wide characters to be written, including the ending null character. The swprintf()function converts each entry in the argument-list according to the corresponding wide-character format specifier in format. The format has the same form and function as the format string for the printf() function, with the following exceptions:

- %c (without an l prefix) converts a character argument to wchar\_t, as if by calling the mbtowc() function.
- %lc and %C copy a wchar\_t to wchar\_t. %#lc and %#C are equivalent to %lc and %C, respectively.
- %s (without an 1 prefix) converts an array of multibyte characters to an array of wchar\_t, as if by calling the mbstowcs() function. The array is written up to, but not including, the ending null character, unless the precision specifies a shorter output.
- %ls and %S copy an array of wchar\_t (no conversion). The array is written up to, but not including, the ending NULL character, unless the precision specifies a shorter output. %#ls and %#S are equivalent to %ls and %S, respectively.

Width and precision always are wide characters.

When the program is compiled with LOCALETYPE(\*LOCALEUCS2) or LOCALETYPE(\*LOCALEUTF), and SYSIFCOPT(\*IFSIO), the wide characters that are written by this function are Unicode characters, and the inputs for %lc and %ls are assumed to be Unicode characters. To view Unicode examples, see "fwprintf() — Format Data as Wide Characters and Write to a Stream" on page 133.

A null wide character is added to the end of the wide characters written; the null wide character is not counted as part of the returned value. If copying takes place between objects that overlap, the behavior is undefined.

In extended mode, the swprintf() function also converts floating-point values of NaN and infinity to the strings "NAN" or "nan" and "INFINITY" or "infinity". The case and sign of the string is determined by the format specifiers.

**Note:** This function is not available when either LOCALETYPE(\*CLD) or SYSIFCOPT(\*NOIFSIO) is specified on the compilation command.

## Return Value

The swprintf() function returns the number of wide characters that are written in the array, not counting the ending null wide character.

The value of errno may be set to **EINVAL**, invalid argument.

## Example that uses swprintf()

This example uses the swprintf() function to format and print several values to buffer.

```
#include <wchar.h>
#include <stdio.h>
#define BUF_SIZE 100
int main(void)
  wchar t wcsbuf[BUF SIZE];
  wchar_t wstring[] = L"ABCDE";
        num;
  num = swprintf(wcsbuf, BUF_SIZE, L"%s", "xyz");
  num += swprintf(wcsbuf + num, BUF_SIZE - num, L"%1s", wstring);
  num += swprintf(wcsbuf + num, BUF_SIZE - num, L"%i", 100);
  printf("The array wcsbuf contains: \"%ls\"\n", wcsbuf);
  return 0;
  /***********************
    The output should be similar to:
    The array wcsbuf contains: "xyzABCDE100"
```

- "printf() Print Formatted Characters" on page 211
- "sprintf() Print Formatted Data to Buffer" on page 335
- "vswprintf() Format and Write Wide Characters to Buffer" on page 418
- "<wchar.h>" on page 17

# swscanf() — Read Wide Character Data

#### Format

```
#include <wchar.h>
int swscanf(const wchar_t *buffer, const wchar_t *format, argument-list);
```

Language Level: ANSI

Threadsafe: Yes.

# Description

The swscanf() function is equivalent of the fwscanf() function, except that the argument buffer specifies a wide string from which the input is to be obtained, rather than from a stream. Reaching the end of the wide string is equivalent to encountering end-of-file for the fwscanf() function.

# Return Value

The swscanf() function returns the number of fields that were successfully converted and assigned. The return value does not include fields that were read but not assigned. The return value is EOF when the end of the string is encountered before anything is converted.

The value of errno may be set EINVAL, invalid argument.

Example that uses swscanf()

This example uses the swscanf() function to read various data from the string *ltokenstring*, and then displays that data.

```
#include <wchar.h>
#include <stdio.h>
wchar t *ltokenstring = L"15 12 14";
int i;
float fp;
char s[10];
char c;
int main(void)
  /* Input various data
                                                                    */
  swscanf(ltokenstring, L"%s %c%d%f", s, &c, &i, &fp);
  /* If there were no space between %s and %c,
  /* swscanf would read the first character following */
  /* the string, which is a blank space.
  printf("string = %s\n",s);
  printf("character = %c\n",c);
  printf("integer = %d\n",i);
  printf("floating-point number = %f\n",fp);
```

#### **Related Information**

- "fscanf() Read Formatted Data" on page 123
- "scanf() Read Data" on page 313
- "fwscanf() Read Data from Stream Using Wide Character" on page 137
- "wscanf() Read Data Using Wide-Character Format String" on page 482
- "sscanf() Read Data" on page 339
- "sprintf() Print Formatted Data to Buffer" on page 335
- "<wchar.h>" on page 17

# system() — Execute a Command

#### **Format**

```
#include <stdlib.h>
int system(const char *string);
```

# Language Level: ANSI

**Threadsafe:** Yes. However, the CL command processor and all CL commands are NOT threadsafe. Use this function with caution.

#### Description

The system() function passes the given *string* to the CL command processor for processing.

## Return Value

If passed a non-NULL pointer to a string, the system() function passes the argument to the CL command processor. The system() function returns zero if the

command is successful. If passed a NULL pointer to a string, system() returns -1, and the command processor is not called. If the command fails, system() returns 1. If the system() function fails, the global variable \_EXCP\_MSGID in <stddef.h> is set with the exception message ID. The exception message ID set within the \_EXCP\_MSGID variable is in job CCSID.

# Example that uses system()

```
#include <stdlib.h>
int main(void)
{
  int result;

  /* A data area is created, displayed and deleted: */
  result = system("CRTDTAARA QTEMP/TEST TYPE(*CHAR) VALUE('Test')");
  result = system("DSPDTAARA TEST");
  result = system("DLTDTAARA TEST");
}
```

#### **Related Information**

- "exit() End Program" on page 80
- "<stdlib.h>" on page 15

# tan() — Calculate Tangent

| |

ı

#### **Format**

```
#include <math.h>
double tan(double x);
```

Language Level: ANSI

Threadsafe: Yes.

# Description

The tan() function calculates the tangent of x, where x is expressed in radians. If x is too large, a partial loss of significance in the result can occur and sets errno to ERANGE. The value of errno may also be set to EDOM.

# Return Value

The tan() function returns the value of the tangent of x.

#### Example that uses tan()

This example computes x as the tangent of  $\pi/4$ .

- "acos() Calculate Arccosine" on page 40
- "asin() Calculate Arcsine" on page 44
- "atan() atan2() Calculate Arctangent" on page 47
- "cos() Calculate Cosine" on page 66
- "cosh() Calculate Hyperbolic Cosine" on page 67
- "sin() Calculate Sine" on page 332
- "sinh() Calculate Hyperbolic Sine" on page 333
- "tanh() Calculate Hyperbolic Tangent"
- "<math.h>" on page 7

# tanh() — Calculate Hyperbolic Tangent

## **Format**

```
#include <math.h>
double tanh(double x);
```

Language Level: ANSI

Threadsafe: Yes.

# Description

The tanh() function calculates the hyperbolic tangent of x, where x is expressed in radians.

# Return Value

The tanh() function returns the value of the hyperbolic tangent of x. The result of tanh() cannot have a range error.

## Example that uses tanh()

This example computes x as the hyperbolic tangent of  $\pi/4$ .

- "acos() Calculate Arccosine" on page 40
- "asin() Calculate Arcsine" on page 44
- "atan() atan2() Calculate Arctangent" on page 47
- "cos() Calculate Cosine" on page 66
- "cosh() Calculate Hyperbolic Cosine" on page 67
- "sin() Calculate Sine" on page 332
- "sinh() Calculate Hyperbolic Sine" on page 333
- "tan() Calculate Tangent" on page 389
- "<math.h>" on page 7

# time() — Determine Current Time

## **Format**

```
#include <time.h>
time_t time(time_t *timeptr);
```

Language Level: ANSI

Threadsafe: Yes.

## Description

The time() function determines the current calendar time, in seconds.

**Note:** Calendar time is the number of seconds that have elapsed since EPOCH, which is 00:00:00, January 1, 1970 Universal Coordinate Time (UTC).

#### Return Value

The time() function returns the current calendar time. The return value is also stored in the location that is given by *timeptr*. If *timeptr* is NULL, the return value is not stored. If the calendar time is not available, the value (time\_t)(-1) is returned.

Example that uses time()

This example gets the time and assigns it to *ltime*. The ctime() function then converts the number of seconds to the current date and time. This example then prints a message giving the current time.

```
#include <time.h>
#include <stdio.h>
int main(void)
  time t ltime;
  if(time(\&1time) == -1)
  printf("Calendar time not available.\n");
  exit(1);
  printf("The time is %s\n", ctime(&ltime));
/******* Output should be similar to: ********
The time is Mon Mar 22 19:01:41 2004
```

# **Related Information**

- "asctime() Convert Time to Character String" on page 41
- "asctime\_r() Convert Time to Character String (Restartable)" on page 43
- "ctime() Convert Time to Character String" on page 68
- "ctime\_r() Convert Time to Character String (Restartable)" on page 69
- "gmtime() Convert Time" on page 151
- "gmtime\_r() Convert Time (Restartable)" on page 153
- "localtime() Convert Time" on page 173
- "localtime\_r() Convert Time (Restartable)" on page 174
- "mktime() Convert Local Time" on page 204
- "<time.h>" on page 16

# tmpfile() — Create Temporary File

# **Format**

```
#include <stdio.h>
FILE *tmpfile(void);
```

Language Level: ANSI

Threadsafe: Yes.

## Description

The tmpfile() function creates a temporary binary file. The file is automatically removed when it is closed or when the program is ended.

The tmpfile() function opens the temporary file in wb+ mode.

# Return Value

The tmpfile() function returns a stream pointer, if successful. If it cannot open the file, it returns a NULL pointer. On normal end (exit()), these temporary files are removed.

On the iSeries Data Management system, the tmpfile() function creates a new file that is named QTEMP/QACXxxxx. If you specify the SYSIFCOPT(\*IFSIO) option on the compilation command, the tmpfile() function creates a new file that is named /tmp/QACXaaaaaaaa. At the end of the job, the file that is created with the filename from the tmpfile() function is discarded. You can use the remove() function to remove files.

# Example that uses tmpfile()

This example creates a temporary file, and if successful, writes tmpstring to it. At program end, the file is removed.

```
#include <stdio.h>
FILE *stream;
char tmpstring[] = "This is the string to be temporarily written";
int main(void)
{
   if((stream = tmpfile()) == NULL)
        perror("Cannot make a temporary file");
   else
        fprintf(stream, "%s", tmpstring);
}
```

#### **Related Information**

- "fopen() Open Files" on page 100
- "<stdio.h>" on page 14

# tmpnam() — Produce Temporary File Name

#### Format

```
#include <stdio.h>
char *tmpnam(char *string);
```

# Language Level: ANSI

Threadsafe: Yes. However, using tmpnam(NULL) is NOT threadsafe.

# Description

The tmpnam() function produces a valid file name that is not the same as the name of any existing file. It stores this name in *string*. If *string* is NULL, the tmpnam() function leaves the result in an internal static buffer. Any subsequent calls destroy this value. If *string* is not NULL, it must point to an array of at least L\_tmpnam bytes. The value of L\_tmpnam is defined in <stdio.h>.

The tmpnam() function produces a different name each time it is called within an activation group up to at least TMP\_MAX names. For ILE C, TMP\_MAX is 32 767. This is a theoretical limit; the actual number of files that can be opened at the same time depends on the available space in the system.

## Return Value

The tmpnam() function returns a pointer to the name. If it cannot create a unique name then it returns NULL.

# Example that uses tmpnam()

This example calls tmpnam() to produce a valid file name.

```
#include <stdio.h>
int main(void)
{
   char *name1;
   if ((name1 = tmpnam(NULL)) !=NULL)
        printf("%s can be used as a file name.\n", name1);
   else printf("Cannot create a unique file name\n");
}
```

## **Related Information**

- "fopen() Open Files" on page 100
- "remove() Delete File" on page 257
- "<stdio.h>" on page 14

# toascii() — Convert Character to Character Representable by ASCII

## **Format**

```
#include <ctype.h>
int toascii(int c);
```

Language Level: XPG4

Threadsafe: Yes.

## Description

The toascii() function determines to what character *c* would be mapped to in a 7–bit US-ASCII locale and returns the corresponding character encoding in the current locale.

## Return Value

The toascii() function maps the character *c* according to a 7–bit US-ASCII locale and returns the corresponding character encoding in the current locale.

# Example that uses toascii()

This example prints encodings of the 7-bit US-ASCII characters 0x7c to 0x82 are mapped to by toascii().

- "isascii() Test for Character Representable as ASCII Value" on page 158
- "<ctype.h>" on page 3

# tolower() - toupper() - Convert Character Case

# **Format**

```
#include <ctype.h>
int tolower(int C);
int toupper(int c);
```

# Language Level: ANSI

Threadsafe: Yes.

## Description

The tolower() function converts the uppercase letter C to the corresponding lowercase letter.

The toupper() function converts the lowercase letter c to the corresponding uppercase letter.

## Return Value

Both functions return the converted character. If the character c does not have a corresponding lowercase or uppercase character, the functions return c unchanged.

**Note:** This function is locale sensitive.

Example that uses toupper() and tolower()

This example uses the toupper() and tolower() functions to change characters between code 0 and code 7f.

```
#include <stdio.h>
#include <ctype.h>
int main(void)
   int ch;
  for (ch = 0; ch \leq 0x7f; ch++)
      printf("toupper=%#04x\n", toupper(ch));
      printf("tolower=%#04x\n", tolower(ch));
      putchar('\n');
```

- "isalnum() isxdigit() Test Integer Value" on page 156
- "towlower() –towupper() Convert Wide Character Case" on page 397
- "<ctype.h>" on page 3

# towctrans() — Translate Wide Character

#### Format

```
#include <wctype.h>
wint_t towctrans(wint_t wc, wctrans_t desc);
```

Language Level: ANSI

Threadsafe: Yes.

## Description

The towctrans() function maps the wide character wc using the mapping that is described by desc. The current setting of the LC\_CTYPE category (or the LC\_UNI\_CTYPE category if a UNICODE LOCALETYPE was specified) will be the same as the one used during the call to the wctrans() function that returned the value desc.

A towctrans(wc, wctrans("tolower")) behaves in the same way as the call to the wide-character, case-mapping function towlower().

A towctrans(wc, wctrans("toupper")) behaves in the same way as the call to the wide-character, case-mapping function towupper().

## Return Value

The towctrans() function returns the mapped value of wc using the mapping that is described by desc.

Example that uses towctrans()

```
#include <stdio.h>
#include <stdlib.h>
#include <string.h>
#include <wchar.h>
#include <wctype.h>
int main()
   char *alpha = "abcdefghijklmnopqrstuvwxyz";
   char *tocase[2] = {"toupper", "tolower"};
  wchar_t *wcalpha;
   int i, j;
   size_t alphalen;
   alphalen = strlen(alpha)+1;
   wcalpha = (wchar_t *)malloc(sizeof(wchar_t)*alphalen);
  mbstowcs(wcalpha, alpha, 2*alphalen);
   for (i=0; i<2; ++i) {
      printf("Input string: %ls\n", wcalpha);
      for (j=0; j
      for (j=0; j
```

- "wctrans() —Get Handle for Character Mapping" on page 470
- "<wchar.h>" on page 17

# towlower() -towupper() - Convert Wide Character Case

#### **Format**

```
#include <wctype.h>
wint_t towlower(wint_t wc);
wint_t towupper(wint_t wc);
```

Language Level: ANSI

Threadsafe: Yes.

## Description

The towupper() function converts the lowercase character wc to the corresponding uppercase letter. The towlower() function converts the uppercase character wc to the corresponding lowercase letter.

**Note:** This function is not available when LOCALETYPE(\*CLD) is specified on the compilation command..

# Return Value

If wc is a wide character for which iswupper() (or iswlower()) is true and there is a corresponding wide character for which iswlower() (or iswupper()) is true, towlower() (or towupper()) returns the corresponding wide character. Otherwise, the argument is returned unchanged.

Example that uses towlower() and towupper()

This example uses towlower() and towupper() to convert characters between 0 and 0x7f.

```
#include <wctype.h>
#include <stdio.h>
int main(void)
     wint t w ch;
     for (w_ch = 0; w_ch <= 0xff; w_ch++) {
    printf ("towupper : %#04x %#04x, ", w_ch, towupper(w_ch));
    printf ("towlower : %#04x %#04x\n", w_ch, towlower(w_ch));</pre>
     return 0:
                  ****************
The output should be similar to:
towupper : 0xc1 0xc1, towlower : 0xc1 0x81
towupper : 0xc2 0xc2, towlower : 0xc2 0x82
towupper: 0xc3 0xc3, towlower: 0xc3 0x83
towupper: 0xc4 0xc4, towlower: 0xc4 0x84
towupper: 0xc5 0xc5, towlower: 0xc5 0x85
towupper: 0x81 0xc1, towlower: 0x81 0x81
towupper: 0x82 0xc2, towlower: 0x82 0x82
towupper: 0x83 0xc3, towlower: 0x83 0x83
towupper: 0x84 0xc4, towlower: 0x84 0x84
towupper: 0x85 0xc5, towlower: 0x85 0x85
```

# **Related Information**

- "iswalnum() to iswxdigit() Test Wide Integer Value" on page 160
- "tolower() toupper() Convert Character Case" on page 395
- "<wctype.h>" on page 17

# \_ultoa - Convert Unsigned Long Integer to String

## **Format**

```
#include <stdlib.h>
char * ultoa(unsigned long value, char *string, int radix);
```

Note: The \_ultoa function is supported only for C++, not for C.

Language Level: Extension

Threadsafe: Yes.

# Description

\_ultoa converts the digits of the given unsigned long *value* to a character string that ends with a null character and stores the result in *string*. The *radix* argument specifies the base of *value*; it must be in the range 2 to 36.

**Note:** The space allocated for *string* must be large enough to hold the returned string. The function can return up to 33 bytes including the null character (\0).

#### Return Value

1

\_ultoa returns a pointer to *string*. There is no error return value.

When the string argument is NULL or the *radix* is outside the range 2 to 36, errno will be set to EINVAL.

# Example that uses \_ultoa()

This example converts the integer value 255 to a decimal, binary, and hexidecimal representation.

```
#include <stdio.h>
#include <stdlib.h>
int main(void)
{
    char buffer[35];
    char *p;
    p = _ultoa(255UL, buffer, 10);
    printf("The result of _ultoa(255) with radix of 10 is %s\n", p);
    p = _ultoa(255UL, buffer, 2);
    printf("The result of _ultoa(255) with radix of 2\n is %s\n", p);
    p = _ultoa(255UL, buffer, 16);
    printf("The result of _ultoa(255) with radix of 16 is %s\n", p);
    return 0;
}
```

The output should be:

```
The result of _ultoa(255) with radix of 10 is 255
The result of _ultoa(255) with radix of 2
   is 11111111
The result of _ultoa(255) with radix of 16 is ff
```

#### **Related Information**

- "\_gcvt Convert Floating-Point to String" on page 141
- "\_itoa Convert Integer to String" on page 163
- "\_ltoa Convert Long Integer to String" on page 177
- "<stdlib.h>" on page 15

# ungetc() — Push Character onto Input Stream

## **Format**

```
#include <stdio.h>
int ungetc(int c, FILE *stream);
```

Language Level: ANSI

Threadsafe: Yes.

## Description

The ungetc() function pushes the unsigned character c back onto the given input stream. However, only one consecutive character is guaranteed to be pushed back onto the input stream if you call ungetc()consecutively. The stream must be open for reading. A subsequent read operation on the stream starts with c. The character c cannot be the EOF character.

Characters placed on the stream by ungetc() will be erased if fseek(), fsetpos(), rewind(), or fflush() is called before the character is read from the *stream*.

#### Return Value

The ungetc() function returns the integer argument c converted to an unsigned char, or EOF if c cannot be pushed back.

The value of errno may be set to:

# Value Meaning

#### **ENOTREAD**

The file is not open for read operations.

#### **EIOERROR**

A non-recoverable I/O error occurred.

#### **EIORECERR**

A recoverable I/O error occurred.

The ungetc() function is not supported for files opened with type=record.

# Example that uses ungetc()

In this example, the while statement reads decimal digits from an input data stream by using arithmetic statements to compose the numeric values of the numbers as it reads them. When a non-digit character appears before the end of the file, ungetc() replaces it in the input stream so that later input functions can process it.

```
#include <stdio.h>
#include <ctype.h>

int main(void)
{
   FILE *stream;
   int ch;
   unsigned int result = 0;
   while ((ch = getc(stream)) != EOF && isdigit(ch))
      result = result * 10 + ch - '0';
   if (ch != EOF)
      ungetc(ch,stream);
      /* Put the nondigit character back */
   printf("The result is: %d\n", result);
   if ((ch = getc(stream)) != EOF)
      printf("The character is: %c\n", ch);
}
```

#### **Related Information**

- "getc() getchar() Read a Character" on page 142
- "fflush() Write Buffer to File" on page 87
- "fseek() fseeko() Reposition File Position" on page 124
- "fsetpos() Set File Position" on page 126
- "putc() putchar() Write a Character" on page 221
- "rewind() Adjust Current File Position" on page 259
- "<stdio.h>" on page 14

# ungetwc() — Push Wide Character onto Input Stream

## **Format**

```
#include <wchar.h>
#include <stdio.h>
wint_t ungetwc(wint_t wc, FILE *stream);
```

Language Level: ANSI

Threadsafe: Yes.

# Description

The ungetwc() function pushes the wide character wc back onto the input stream. The pushed-back wide characters will be returned by subsequent reads on that stream in the reverse order of their pushing. A successful intervening call (on the stream) to a file positioning function (fseek(), fsetpos(), or rewind()) discards any pushed-back wide characters for the stream. The external storage corresponding to the stream is unchanged. There is always at least one wide character of push-back. If the value of wc is WEOF, the operation fails and the input stream is unchanged.

A successful call to the ungetwc() function clears the EOF indicator for the stream. The value of the file position indicator for the stream after reading or discarding all pushed-back wide characters is the same as it was before the wide characters were pushed back. However, only one consecutive wide character is guaranteed to be pushed back onto the input stream if you call ungetwc() consecutively.

For a text stream, the file position indicator is backed up by one wide character. This affects the ftell(), fflush(), fseek() (with SEEK\_CUR), and fgetpos()function. For a binary stream, the position indicator is unspecified until all characters are read or discarded, unless the last character is pushed back, in which case the file position indicator is backed up by one wide character. This affects the ftell(), fseek() (with SEEK\_CUR), fgetpos(), and fflush()function.

**Note:** This function is available when SYSIFCOPT(\*IFSIO) is specified on the compilation command, and LOCALETYPE(\*CLD) **is not** specified on the compilation command.

#### Return Value

| |

The ungetwc() function returns the wide character pushed back after conversion, or WEOF if the operation fails.

#### Example that uses ungetwc()

```
printf("Unable to open file.\n");
  exit(EXIT FAILURE);
while (WEOF != (wc = fgetwc(stream)) && iswdigit(wc))
  result = result * 10 + wc - L'0';
if (WEOF != wc)
  ungetwc(wc, stream);
                     /* Push the nondigit wide character back */
/* get the pushed back character */
if (WEOF != (wc2 = fgetwc(stream))) {
  if (wc != wc2) {
    printf("Subsequent fgetwc does not get the pushed back character.\n");
    exit(EXIT_FAILURE);
  printf("The digits read are '%i'\n"
        "The character being pushed back is '%1c'", result, wc2);
return 0;
Assuming the file ungetwo.dat contains:
  12345ABCDE67890XYZ
  The output should be similar to:
  The digits read are '12345'
  The character being pushed back is 'A'
```

- "fflush() Write Buffer to File" on page 87
- "fseek() fseeko() Reposition File Position" on page 124
- "fsetpos() Set File Position" on page 126
- "getwc() Read Wide Character from Stream" on page 147
- "putwc() Write Wide Character" on page 225
- "ungetc() Push Character onto Input Stream" on page 399
- "<wchar.h>" on page 17

# va\_arg() - va\_end() - va\_start() - Access Function Arguments

#### **Format**

```
#include <stdarg.h>
var type va arg(va list arg ptr, var type);
void va end(va list arg ptr);
void va_start(va_list arg_ptr, variable_name);
```

Language Level: ANSI

Threadsafe: Yes.

# Description

The va arg(), va end(), and va start() functions access the arguments to a function when it takes a fixed number of required arguments and a variable number of optional arguments. You declare required arguments as ordinary parameters to the function and access the arguments through the parameter names. | | | va\_start() initializes the *arg\_ptr* pointer for subsequent calls to va\_arg() and va end().

The argument <code>variable\_name</code> is the identifier of the rightmost named parameter in the parameter list (preceding , ...). Use <code>va\_start()</code> before <code>va\_arg()</code>. Corresponding <code>va\_start()</code> and <code>va\_end()</code> macros must be in the same function.

The va\_arg() function retrieves a value of the given  $var\_type$  from the location given by  $arg\_ptr$ , and increases  $arg\_ptr$  to point to the next argument in the list. The va\_arg() function can retrieve arguments from the list any number of times within the function. The  $var\_type$  argument must be one of int, long, decimal, double, struct, union, or pointer, or a typedef of one of these types.

The va\_end() function is needed to indicate the end of parameter scanning.

#### Return Value

The va\_arg() function returns the current argument. The va\_end and va\_start() functions do not return a value.

Example that uses va\_arg() - va\_end() - va\_start()

This example passes a variable number of arguments to a function, stores each argument in an array, and prints each argument.

```
#include <stdio.h>
#include <stdarg.h>
int vout(int max, ...);
int main(void)
  vout(3, "Sat", "Sun", "Mon");
printf("\n");
  vout(5, "Mon", "Tues", "Wed", "Thurs", "Fri");
int vout(int max, ...)
  va_list arg_ptr;
  int args = 0;
  char *days[7];
  va_start(arg_ptr, max);
  while(args < max)
     days[args] = va_arg(arg_ptr, char *);
     printf("Day: %s \n", days[args++]);
   va_end(arg_ptr);
/******* Output should be similar to: *********
Day: Sat
Day: Sun
Day: Mon
Day: Mon
Day: Tues
Day: Wed
Day: Thurs
Day: Fri
*/
```

- "vfprintf() Print Argument Data to Stream"
- "vprintf() Print Argument Data" on page 411
- "vfwprintf() Format Argument Data as Wide Characters and Write to a Stream" on page 407
- "vsprintf() Print Argument Data to Buffer" on page 415
- "<stdarg.h>" on page 13

# vfprintf() — Print Argument Data to Stream

#### **Format**

```
#include <stdarg.h>
#include <stdio.h>
int vfprintf(FILE *stream, const char *format, va list arg ptr);
```

Language Level: ANSI

Threadsafe: Yes.

Description

The vfprintf() function formats and writes a series of characters and values to the output *stream*. The vfprintf() function works just like the fprintf() function, except that *arg\_ptr* points to a list of arguments whose number can vary from call to call in the program. These arguments should be initialized by va\_start for each call. In contrast, the fprintf() function can have a list of arguments, but the number of arguments in that list is fixed when you compile the program.

The vfprintf() function converts each entry in the argument list according to the corresponding format specifier in *format*. The *format* has the same form and function as the format string for the printf() function.

#### Return Value

If successful, vfprintf() returns the number of bytes written to *stream*. If an error occurs, the function returns a negative value.

# Example that uses vfprintf()

This example prints out a variable number of strings to the file myfile.

# **Related Information**

- "fprintf() Write Formatted Data to a Stream" on page 108
- "printf() Print Formatted Characters" on page 211
- "va\_arg() va\_end() va\_start() Access Function Arguments" on page 402
- "vprintf() Print Argument Data" on page 411
- "vsprintf() Print Argument Data to Buffer" on page 415
- "vwprintf() Format Argument Data as Wide Characters and Print" on page 422
- "<stdarg.h>" on page 13
- "<stdio.h>" on page 14

# vfscanf() — Read Formatted Data

#### **Format**

#include <stdarg.h> #include <stdio.h> int vfscanf(FILE \*stream, const char \*format, va list arg ptr);

Language Level: ANSI

Threadsafe: Yes.

#### Description

The vfscanf() function reads data from a stream into locations specified by a variable number of arguments. The vfscanf() function works just like the fscanf()function, except that arg\_ptr points to a list of arguments whose number can vary from call to call in the program. These arguments should be initialized by va\_start for each call. In contrast, the fscanf() function can have a list of arguments, but the number of arguments in that list is fixed when you compile the program.

Each argument must be a pointer to a variable with a type that corresponds to a type specifier in format-string. The format has the same form and function as the format string for the scanf() function.

#### Return Value

The vfscanf() function returns the number of fields that were successfully converted and assigned. The return value does not include fields that were read but not assigned. The return value is EOF for an attempt to read at end-of-file if no conversion was performed. A return value of 0 means that no fields were assigned.

## Example that uses vfscanf()

This example opens the file myfile for input, and then scans this file for a string, a long integer value, and a floating point value.

```
#include <stdarg.h>
                         int vread(FILE *stream, char *fmt, ...)
                          int rc;
                          va list arg ptr;
                          va_start(arg_ptr, fmt);
                          rc = vfscanf(stream, fmt, arg_ptr);
                          va_end(arg_ptr);
                          return(rc);
                         #define MAX LEN 80
                         int main(void)
                          FILE *stream;
                          long 1;
                          float fp;
                          char s[MAX_LEN + 1];
                          stream = fopen("mylib/myfile", "r");
                          /* Put in various data. */
                          vread(stream, "%s", &s[0]);
vread(stream, "%1d", &1);
                          vread(stream, "%c", &c);
                          vread(stream, "%f", &fp);
                          printf("string = %s\n", s);
                          printf("long double = %ld\n", 1);
printf("char = %c\n", c);
                          printf("float = %f\n", fp);
                         /****** If myfile contains ************
                         ****** abcdefghijklmnopgrstuvwxyz 343.2 *******
                         ****** expected output is: **********
                         string = abcdefghijklmnopqrstuvwxyz
                         long double = 343
                         char = .
                         float = 2.000000
                         Related Information

    "fprintf() — Write Formatted Data to a Stream" on page 108

                         • "fscanf() — Read Formatted Data" on page 123

    "fwscanf() — Read Data from Stream Using Wide Character" on page 137

                         • "scanf() — Read Data" on page 313

    "sscanf() — Read Data" on page 339

    "swscanf() — Read Wide Character Data" on page 387

                         • "wscanf() — Read Data Using Wide-Character Format String" on page 482
                         • "<stdio.h>" on page 14
```

#include <stdio.h>

# vfwprintf() — Format Argument Data as Wide Characters and Write to a Stream

#### **Format**

```
#include <stdarg.h>
#include <stdio.h>
#include <wchar.h>
int vfwprintf(FILE *stream, const wchar_t *format, va_list arg);
```

Threadsafe: Yes.

# Description

The vfwprintf() function is equivalent to the fwprintf() function, except that the variable argument list is replaced by *arg*, which the va\_start macro (and possibly subsequent va\_arg calls) will have initialized. The vfwprintf() function does not invoke the va\_end macro.

Because the functions vfwprintf(), vswprintf(), and vwprintf()invoke the va\_arg macro, the value of *arg* after the return is unspecified.

**Note:** This function is available when SYSIFCOPT(\*IFSIO) is specified on the compilation command, and LOCALETYPE(\*CLD) **is not** specified on the compilation command.

#### Return Value

The vfwprintf() function returns the number of wide characters transmitted. If an output error occurred, it returns a negative value.

# Example that uses vfwprintf()

This example prints the wide character *a* to a file. The printing is done from the vout() function, which takes a variable number of arguments and uses vfwprintf() to print them to a file.

```
#include <wchar.h>
#include <stdarg.h>
#include <locale.h>
void vout (FILE *stream, wchar t *fmt, ...);
const char ifs path [] = "tmp/myfile";
int main(void) {
 FILE *stream;
 wchar t format [] = L"%1c";
 setlocale(LC ALL, "POSIX");
 if ((stream = fopen (ifs_path, "w")) == NULL) {
   printf("Could not open file.\n");
   return (-1);
 vout (stream, format, L'a');
 fclose (stream);
/**************
   The contents of output file tmp/myfile.dat should
   be a wide char 'a' which in the "POSIX" locale
   is '0081'x.
 return (0);
void vout (FILE *stream, wchar_t *fmt, ...)
```

408

```
{
  va_list arg_ptr;
  va_start (arg_ptr, fmt);
  vfwprintf (stream, fmt, arg_ptr);
  va_end (arg_ptr);
}
```

- "printf() Print Formatted Characters" on page 211
- "fprintf() Write Formatted Data to a Stream" on page 108
- "vfprintf() Print Argument Data to Stream" on page 404
- "vprintf() Print Argument Data" on page 411
- "btowc() Convert Single Byte to Wide Character" on page 55
- "mbrtowc() Convert a Multibyte Character to a Wide Character (Restartable)" on page 186
- "fwprintf() Format Data as Wide Characters and Write to a Stream" on page 133
- "vswprintf() Format and Write Wide Characters to Buffer" on page 418
- "vwprintf() Format Argument Data as Wide Characters and Print" on page 422
- "<stdarg.h>" on page 13
- "<stdio.h>" on page 14
- "<wchar.h>" on page 17

# vfwscanf() — Read Formatted Wide Character Data

#### **Format**

```
#include <stdarg.h>
#include <stdio.h>
int vfwscanf(FILE *stream, const wchar_t *format, va_list arg_ptr);
```

Language Level: ANSI

Threadsafe: Yes.

# Description

The vfwscanf() function reads wide data from a stream into locations specified by a variable number of arguments. The vfwscanf() function works just like the fwscanf() function, except that *arg\_ptr* points to a list of arguments whose number can vary from call to call in the program. These arguments should be initialized by va\_start for each call. In contrast, the fwscanf() function can have a list of arguments, but the number of arguments in that list is fixed when you compile the program.

Each argument must be a pointer to a variable with a type that corresponds to a type specifier in format-string. The *format* has the same form and function as the format string for the fwscanf() function.

**Note:** This function is available when SYSIFCOPT(\*IFSIO) is specified on the compilation command, and LOCALETYPE(\*CLD) **is not** specified on the compilation command.

#### Return Value

ı

ı

The vfwscanf() function returns the number of fields that were successfully converted and assigned. The return value does not include fields that were read but not assigned. The return value is EOF for an attempt to read at end-of-file if no conversion was performed. A return value of 0 means that no fields were assigned.

# Example that uses vfwscanf()

This example opens the file *myfile* for input, and then scans this file for a string, a long integer value, and a floating point value.

```
#include <stdio.h>
#include <stdarg.h>
#include <wchar.h>
int vread(FILE *stream, wchar_t *fmt, ...)
int rc;
va list arg ptr;
va_start(arg_ptr, fmt);
rc = vfwscanf(stream, fmt, arg ptr);
va end(arg ptr);
return(rc);
#define MAX LEN 80
int main(void)
FILE *stream;
long 1;
float fp;
char s[MAX LEN + 1];
char c;
stream = fopen("mylib/myfile", "r");
/* Put in various data. */
vread(stream, L"%s", &s [0]);
vread(stream, L"%ld", &l);
vread(stream, L"%c", &c);
vread(stream, L"%f", &fp);
printf("string = %s\n", s);
printf("long double = %ld\n", 1);
printf("char = %c\n", c);
printf("float = %f\n", fp);
/****** If myfile contains ***********
****** abcdefghijklmnopqrstuvwxyz 343.2 ********
******* expected output is: *********
string = abcdefghijklmnopqrstuvwxyz
long double = 343
char = .
float = 2.000000
*/
```

#### **Related Information**

- "fscanf() Read Formatted Data" on page 123
- "fwprintf() Format Data as Wide Characters and Write to a Stream" on page 133
- "fwscanf() Read Data from Stream Using Wide Character" on page 137
- "scanf() Read Data" on page 313
- "sscanf() Read Data" on page 339
- "swprintf() Format and Write Wide Characters to Buffer" on page 385
- "swscanf() Read Wide Character Data" on page 387

1	<ul> <li>"vfscanf() — Read Formatted Data" on page 406</li> </ul>
I	<ul> <li>"vfwscanf() — Read Formatted Wide Character Data" on page 409</li> </ul>
I	<ul> <li>"vscanf() — Read Formatted Data" on page 412</li> </ul>
I	<ul> <li>"vsscanf() — Read Formatted Data" on page 416</li> </ul>
I	<ul> <li>"vswscanf() — Read Formatted Wide Character Data" on page 420</li> </ul>
I	<ul> <li>"vwscanf() — Read Formatted Wide Character Data" on page 423</li> </ul>
I	<ul> <li>"wprintf() — Format Data as Wide Characters and Print" on page 481</li> </ul>
I	<ul> <li>"wscanf() — Read Data Using Wide-Character Format String" on page 482</li> </ul>
I	• " <wchar.h>" on page 17</wchar.h>

# vprintf() — Print Argument Data

#### **Format**

#include <stdarg.h>
#include <stdio.h>
int vprintf(const char \*format, va\_list arg\_ptr);

Language Level: ANSI

Threadsafe: Yes.

# Description

The vprintf() function formats and prints a series of characters and values to stdout. The vprintf() function works just like the printf() function, except that <code>arg\_ptr</code> points to a list of arguments whose number can vary from call to call in the program. These arguments should be initialized by va\_start for each call. In contrast, the printf() function can have a list of arguments, but the number of arguments in that list is fixed when you compile the program.

The vprintf() function converts each entry in the argument list according to the corresponding format specifier in *format*. The *format* has the same form and function as the format string for the printf() function.

#### Return Value

If successful, the vprintf() function returns the number of bytes written to stdout. If an error occurs, the vprintf() function returns a negative value. The value of errno may be set to ETRUNC.

# Example that uses vprintf()

This example prints out a variable number of strings to stdout.

```
#include <stdarg.h>
#include <stdio.h>
void vout(char *fmt, ...);
char fmt1 [] = "%s %s %s %s %s \n";
int main(void)
  FILE *stream;
  stream = fopen("mylib/myfile", "w");
  vout(fmt1, "Mon", "Tues", "Wed", "Thurs", "Fri");
void vout(char *fmt, ...)
  va list arg ptr;
  va_start(arg_ptr, fmt);
  vprintf(fmt, arg_ptr);
  va end(arg ptr);
/******* Output should be similar to: ********
Mon Tues Wed Thurs
                       Fri
```

- "printf() Print Formatted Characters" on page 211
- "va\_arg() va\_end() va\_start() Access Function Arguments" on page 402
- "vfprintf() Print Argument Data to Stream" on page 404
- "vsprintf() Print Argument Data to Buffer" on page 415
- "<stdarg.h>" on page 13
- "<stdio.h>" on page 14

# vscanf() — Read Formatted Data

#### **Format**

#include <stdarg.h> #include <stdio.h> int vscanf(const char \*format, va list arg ptr);

Language Level: ANSI

Threadsafe: Yes.

# Description

The vscanf() function reads data from stdin into locations specified by a variable number of arguments. The vscanf() function works just like the scanf()function, except that arg\_ptr points to a list of arguments whose number can vary from call to call in the program. These arguments should be initialized by va\_start for each call. In contrast, the scanf() function can have a list of arguments, but the number of arguments in that list is fixed when you compile the program.

Each argument must be a pointer to a variable with a type that corresponds to a type specifier in format-string. The format has the same form and function as the format string for the scanf() function.

#### Return Value

The vscanf() function returns the number of fields that were successfully converted and assigned. The return value does not include fields that were read but not assigned. The return value is EOF for an attempt to read at end-of-file if no conversion was performed. A return value of 0 means that no fields were assigned.

# Example that uses vscanf()

This example uses the vscanf() function to read an integer, a floating point value, a character, and a string from stdin and then displays these values.

```
#include <stdio.h>
#include <stdarg.h>
int vread(char *fmt, ...)
int rc;
va_list arg_ptr;
va_start(arg_ptr, fmt);
rc = vscanf(fmt, arg_ptr);
va_end(arg_ptr);
return(rc);
int main(void)
int i, rc;
float fp;
char c, s[81];
printf("Enter an integer, a real number, a character "
"and a string : \n");
rc = vread("%d %f %c %s", &i, &fp, &c, s);
if (rc != 4)
 printf("Not all fields are assigned\n");
else
 printf("integer = %d\n", i);
 printf("real number = %f\n", fp);
 printf("character = %c\n", c);
 printf("string = %s\n",s);
****** then output should be similar to: ********
Enter an integer, a real number, a character and a string :
integer = 12
real number = 2.500000
character = a
string = yes
```

#### **Related Information**

- "fscanf() Read Formatted Data" on page 123
- "fwprintf() Format Data as Wide Characters and Write to a Stream" on page 133
- "fwscanf() Read Data from Stream Using Wide Character" on page 137
- "scanf() Read Data" on page 313
- "sscanf() Read Data" on page 339
- "swprintf() Format and Write Wide Characters to Buffer" on page 385
- "swscanf() Read Wide Character Data" on page 387

```
    "vfscanf() — Read Formatted Data" on page 406

• "vfwscanf() — Read Formatted Wide Character Data" on page 409
• "vscanf() — Read Formatted Data" on page 412
• "vsscanf() — Read Formatted Data" on page 416
• "vswscanf() — Read Formatted Wide Character Data" on page 420
• "vwscanf() — Read Formatted Wide Character Data" on page 423
• "wprintf() — Format Data as Wide Characters and Print" on page 481

    "wscanf() — Read Data Using Wide-Character Format String" on page 482

• "<wchar.h>" on page 17
```

# vsnprintf() — Print Argument Data to Buffer

#### **Format**

```
#include <stdarg.h>
#include <stdio.h>
int vsnprintf(char *target-string, size t n, const char *format, va list arg ptr);
```

Language Level: ANSI

Threadsafe: Yes.

## Description

The vsnprintf() function formats and stores a series of characters and values in the buffer target-string. The vsnprintf() function works just like the snprintf() function, except that arg\_ptr points to a list of arguments whose number can vary from call to call in the program. These arguments should be initialized by the va start function for each call. In contrast, the snprintf() function can have a list of arguments, but the number of arguments in that list is fixed when you compile the program.

The vsnprintf() function converts each entry in the argument list according to the corresponding format specifier in format. The format has the same form and function as the format string for the printf() function.

## Return Value

The vsnprintf() function returns the number of bytes that are written in the array, not counting the ending null character.

# Example that uses vsnprintf()

This example assigns a variable number of strings to *string* and prints the resultant string.

```
#include <stdarg.h>
#include <stdio.h>
void vout(char *string, char *fmt, ...);
char fmt1 [] = "%s %s %s\n";
int main(void)
  char string[100];
  vout(string, fmt1, "Sat", "Sun", "Mon");
  printf("The string is: %s\n", string);
```

- "printf() Print Formatted Characters" on page 211
- "sprintf() Print Formatted Data to Buffer" on page 335
- "snprintf() Print Formatted Data to Buffer" on page 334
- "va\_arg() va\_end() va\_start() Access Function Arguments" on page 402
- "vfprintf() Print Argument Data to Stream" on page 404
- "vsprintf() Print Argument Data to Buffer"
- "<stdarg.h>" on page 13
- "<stdio.h>" on page 14

# vsprintf() — Print Argument Data to Buffer

#### **Format**

```
#include <stdarg.h>
#include <stdio.h>
int vsprintf(char *target-string, const char *format, va list arg ptr);
```

#### Language Level: ANSI

Threadsafe: Yes.

# Description

The vsprintf() function formats and stores a series of characters and values in the buffer *target-string*. The vsprintf() function works just like the sprintf() function, except that *arg\_ptr* points to a list of arguments whose number can vary from call to call in the program. These arguments should be initialized by the va\_start function for each call. In contrast, the sprintf() function can have a list of arguments, but the number of arguments in that list is fixed when you compile the program.

The vsprintf() function converts each entry in the argument list according to the corresponding format specifier in *format*. The *format* has the same form and function as the format string for the printf() function.

#### Return Value

If successful, the vsprintf() function returns the number of bytes written to *target-string*. If an error occurs, the vsprintf() function returns a negative value.

# Example that uses vsprintf()

This example assigns a variable number of strings to string and prints the resultant string.

# **Related Information**

- "printf() Print Formatted Characters" on page 211
- "sprintf() Print Formatted Data to Buffer" on page 335
- "va\_arg() va\_end() va\_start() Access Function Arguments" on page 402
- "vfprintf() Print Argument Data to Stream" on page 404
- "vprintf() Print Argument Data" on page 411
- "vswprintf() Format and Write Wide Characters to Buffer" on page 418
- "<stdarg.h>" on page 13
- "<stdio.h>" on page 14

# vsscanf() — Read Formatted Data

```
Format

#include <stdarg.h>
#include <stdio.h>
int vsscanf(const char *buffer, const char *format, va_list arg_ptr);

Language Level: ANSI

Threadsafe: Yes.

Description

The vsscanf() function reads data from a buffer into locations specified by a variable number of arguments. The vsscanf() function works just like the sscanf() function, except that arg_ptr points to a list of arguments whose number
```

can vary from call to call in the program. These arguments should be initialized by va\_start for each call. In contrast, the sscanf() function can have a list of arguments, but the number of arguments in that list is fixed when you compile the program.

Each argument must be a pointer to a variable with a type that corresponds to a type specifier in format-string. The *format* has the same form and function as the

## Return Value

|

ı

| | The vsscanf() function returns the number of fields that were successfully converted and assigned. The return value does not include fields that were read but not assigned. The return value is EOF for an attempt to read at end-of-file if no conversion was performed. A return value of 0 means that no fields were assigned.

# Example that uses vsscanf()

format string for the scanf() function.

This example uses vsscanf() to read various data from the string *tokenstring* and then displays that data.

```
#include <stdio.h>
#include <stdarg.h>
#include <stddef.h>
int vread(const char *buffer, char *fmt, ...)
int rc;
va list arg_ptr;
va_start(arg_ptr, fmt);
rc = vsscanf(buffer, fmt, arg_ptr);
va end(arg_ptr);
return(rc);
int main(void)
char *tokenstring = "15 12 14";
wchar_t * idestring = L"ABC Z";
wchar_t ws[81];
wchar_t wc;
int i;
float fp;
char s[81];
char c;
/* Input various data */
/* In the first invocation of vsscanf, the format string is */
/* "%s %c%d%f". If there were no space between %s and %c, */
/* vsscanf would read the first character following the */
/* string, which is a blank space. */
vread(tokenstring, "%s %c%d%f", s, &c, &i, &fp);
vread((char *) idestring, "%S %C", ws,&wc);
/* Display the data */
printf("\nstring = %s\n",s);
printf("character = %c\n",c);
printf("integer = %d\n",i);
printf("floating-point number = %f\n",fp);
printf("wide-character string = %S\n", ws);
printf("wide-character = %C\n", wc);
/****** Output should be similar to: *********
string = 15
character = 1
integer = 2
floating-point number = 14.000000
wide-character string = ABC
wide-character = Z
Related Information

    "fscanf() — Read Formatted Data" on page 123

    "fwscanf() — Read Data from Stream Using Wide Character" on page 137

    "scanf() — Read Data" on page 313

• "sscanf() — Read Data" on page 339
• "sprintf() — Print Formatted Data to Buffer" on page 335

    "<stdio.h>" on page 14

• "swscanf() — Read Wide Character Data" on page 387
• "wscanf() — Read Data Using Wide-Character Format String" on page 482
```

# vswprintf() — Format and Write Wide Characters to Buffer

**Format** 

```
|
|
|
```

Language Level: ANSI

Threadsafe: Yes.

# Description

The vswprintf() function formats and stores a series of wide characters and values in the buffer <code>wcsbuffer</code>. The vswprintf() function works just like the swprintf() function, except that <code>argptr</code> points to a list of wide-character arguments whose number can vary from call to call. These arguments should be initialized by va\_start for each call. In contrast, the <code>swprintf()</code> function can have a list of arguments, but the number of arguments in that list are fixed when you compile in the program.

The value n specifies the maximum number of wide characters to be written, including the ending null character. The vswprintf() function converts each entry in the argument list according to the corresponding wide-character format specifier in format. The format has the same form and function as the format string for the printf() function, with the following exceptions:

- %c (without an l prefix) converts an integer argument to wchar\_t, as if by calling the mbtowc() function.
- %lc converts a wint\_t to wchar\_t.
- %s (without an l prefix) converts an array of multibyte characters to an array of wchar\_t, as if by calling the mbrtowc() function. The array is written up to, but not including, the ending null character, unless the precision specifies a shorter output.
- %ls writes an array of wchar\_t. The array is written up to, but not including, the ending null character, unless the precision specifies a shorter output.

A null wide character is added to the end of the wide characters written; the null wide character is not counted as part of the returned value. If copying takes place between objects that overlap, the behavior is undefined.

**Note:** This function is available when SYSIFCOPT(\*IFSIO) is specified on the compilation command, and LOCALETYPE(\*CLD) **is not** specified on the compilation command.

#### Return Value

The vswprintf() function returns the number of bytes written in the array, not counting the ending null wide character.

# Example that uses vswprintf()

This example creates a function vout() that takes a variable number of wide-character arguments and uses vswprintf() to print them to westr.

```
#include <stdio.h>
#include <stdarg.h>
#include <wchar.h>
wchar t *format3 = L"%ls %d %ls";
wchar t *format5 = L"%1s %d %1s %d %1s";
void vout(wchar t *wcs, size t n, wchar t *fmt, ...)
  va_list arg_ptr;
  va start(arg ptr, fmt);
  vswprintf(wcs, n, fmt, arg ptr);
  va_end(arg_ptr);
  return;
int main(void)
  wchar_t wcstr[100];
  vout(wcstr, 100, format3, L"ONE", 2L, L"THREE");
  printf("%1s\n", wcstr);
  vout(wcstr, 100, format5, L"ONE", 2L, L"THREE", 4L, L"FIVE");
  printf("%1s\n", wcstr);
  return 0;
  /************************
     The output should be similar to:
     ONE 2 THREE
     ONE 2 THREE 4 FIVE
}
```

- "swprintf() Format and Write Wide Characters to Buffer" on page 385
- "vfprintf() Print Argument Data to Stream" on page 404
- "vprintf() Print Argument Data" on page 411
- "vsprintf() Print Argument Data to Buffer" on page 415
- "<stdarg.h>" on page 13
- "<wchar.h>" on page 17

# vswscanf() — Read Formatted Wide Character Data

# **Format**

#include <stdarg.h>
#include <wchar.h>
int vswscanf(const wchar t \*buffer, const wchar t \*format, va list arg ptr);

Language Level: ANSI

Threadsafe: Yes.

## Description

The vswscanf() function reads wide data from a buffer into locations specified by a variable number of arguments. The vswscanf() function works just like the swscanf() function, except that *arg\_ptr* points to a list of arguments whose number

can vary from call to call in the program. These arguments should be initialized by va\_start for each call. In contrast, the swscanf() function can have a list of arguments, but the number of arguments in that list is fixed when you compile the program.

Each argument must be a pointer to a variable with a type that corresponds to a type specifier in format-string. The *format* has the same form and function as the format string for the swscanf() function.

#### Return Value

|

1

The vswscanf() function returns the number of fields that were successfully converted and assigned. The return value does not include fields that were read but not assigned. The return value is EOF for an attempt to read at end-of-file if no conversion was performed. A return value of 0 means that no fields were assigned.

# Example that uses vswscanf()

This example uses the vswscanf() function to read various data from the string *tokenstring* and then displays that data.

```
#include <stdio.h>
#include <stdarg.h>
#include <wchar.h>
int vread(const wchar_t *buffer, wchar_t *fmt, ...)
int rc;
va_list arg_ptr;
va start(arg ptr, fmt);
rc = vswscanf(buffer, fmt, arg ptr);
va_end(arg_ptr);
return(rc);
int main(void)
wchar t *tokenstring = L"15 12 14";
char s[81];
char c;
int i;
float fp;
/* Input various data */
vread(tokenstring, L"%s %c%d%f", s, &c, &i, &fp);
/* Display the data */
printf("\nstring = %s\n",s);
printf("character = %c\n",c);
printf("integer = %d\n",i);
printf("floating-point number = %f\n",fp);
/******* Output should be similar to: ********
string = 15
character = 1
integer = 2
floating-point number = 14.000000
```

#### **Related Information**

"fscanf() — Read Formatted Data" on page 123

• "scanf() — Read Data" on page 313 • "fwscanf() — Read Data from Stream Using Wide Character" on page 137

• "wscanf() — Read Data Using Wide-Character Format String" on page 482

"sscanf() — Read Data" on page 339

• "sprintf() — Print Formatted Data to Buffer" on page 335

• "swscanf() — Read Wide Character Data" on page 387

• "<wchar.h>" on page 17

# vwprintf() — Format Argument Data as Wide Characters and Print

#### **Format**

#include <stdarg.h> #include <wchar.h> int vwprintf(const wchar\_t \*format, va\_list arg);

Language Level: ANSI

Threadsafe: Yes.

# Description

The vwprintf() function is equivalent to the wprintf() function, except that the variable argument list is replaced by arg, which the va\_start macro (and possibly subsequent va\_arg calls) will have initialized. The vwprintf() function does not invoke the va\_end macro.

Note: This function is available when SYSIFCOPT(\*IFSIO) is specified on the compilation command, and LOCALETYPE(\*CLD) is not specified on the compilation command.

### Return Value

The vwprintf() function returns the number of wide characters transmitted. If an output error occurred, thevwprintf() returns a negative value.

# Example that uses vwprintf()

This example prints the wide character a. The printing is done from the vout() function, which takes a variable number of arguments and uses the vwprintf()function to print them to stdout.

```
#include <wchar.h>
#include <stdarg.h>
#include <locale.h>
void vout (wchar_t *fmt, ...);
const char ifs path[] = "tmp/mytest";
int main(void)
 FILE *stream;
wchar_t format[] = L"%1c";
setlocale(LC_ALL, "POSIX");
 vout (format, L'a');
return(0);
/* A long a is written to stdout, if stdout is written to the screen
   it may get converted back to a single byte 'a'. */
 void vout (wchar_t *fmt, ...) {
 va list arg ptr;
 va_start (arg_ptr, fmt);
 vwprintf (fmt, arg_ptr);
 va end (arg ptr);
```

- "printf() Print Formatted Characters" on page 211
- "vfprintf() Print Argument Data to Stream" on page 404
- "vprintf() Print Argument Data" on page 411
- "btowc() Convert Single Byte to Wide Character" on page 55
- "mbrtowc() Convert a Multibyte Character to a Wide Character (Restartable)" on page 186
- "fwprintf() Format Data as Wide Characters and Write to a Stream" on page
- "vswprintf() Format and Write Wide Characters to Buffer" on page 418
- "vfwprintf() Format Argument Data as Wide Characters and Write to a Stream" on page 407
- "<stdarg.h>" on page 13
- "<wchar.h>" on page 17

# vwscanf() — Read Formatted Wide Character Data

```
Format
#include <stdarg.h>
#include <stdio.h>
int vwscanf(const wchar t *format, va list arg ptr);
Language Level: ANSI
Threadsafe: Yes.
Description
```

The vwscanf() function reads data from stdin into locations specified by a variable number of arguments. The vwscanf() function works just like the wscanf()

function, except that arg\_ptr points to a list of arguments whose number can vary from call to call in the program. These arguments should be initialized by va\_start for each call. In contrast, the wscanf() function can have a list of arguments, but the number of arguments in that list is fixed when you compile the program.

Each argument must be a pointer to a variable with a type that corresponds to a type specifier in format-string. The format has the same form and function as the format string for the wscanf() function.

Note: This function is available when SYSIFCOPT(\*IFSIO) is specified on the compilation command, and LOCALETYPE(\*CLD) is not specified on the compilation command.

# Return Value

The vwscanf() function returns the number of fields that were successfully converted and assigned. The return value does not include fields that were read but not assigned. The return value is EOF for an attempt to read at end-of-file if no conversion was performed. A return value of 0 means that no fields were assigned.

# Example that uses vwscanf()

This example scans various types of data from stdin.

```
#include <stdio.h</pre>
#include <stdarg.h</pre>
int vread(wchar_t *fmt, ...)
int rc;
va list arg ptr;
va start(arg ptr, fmt);
rc = vwscanf(fmt, arg_ptr);
va_end(arg_ptr);
return(rc);
int main(void)
int i, rc;
float fp;
char c, s[81];
printf("Enter an integer, a real number, a character "
 "and a string : \n");
rc = vread(L"%d %f %c %s",&i,&fp,&c, s);
if (rc != 4)
 printf("Not all fields are assigned\n");
else
 printf("integer = %d\n", i);
 printf("real number = %f\n", fp);
 printf("character = %c\n", c);
 printf("string = %s\n",s);
/******* If input is: 12 2.5 a yes, ***********
****** then output should be similar to: ********
Enter an integer, a real number, a character and a string :
integer = 12
real number = 2.500000
character = a
string = yes
Related Information
• "fscanf() — Read Formatted Data" on page 123

 "scanf() — Read Data" on page 313

    "sscanf() — Read Data" on page 339

    "swscanf() — Read Wide Character Data" on page 387

• "fwscanf() — Read Data from Stream Using Wide Character" on page 137

    "wscanf() — Read Data Using Wide-Character Format String" on page 482

    "sprintf() — Print Formatted Data to Buffer" on page 335

• "<stdio.h>" on page 14
```

# wcrtomb() — Convert a Wide Character to a Multibyte Character (Restartable)

#### **Format**

```
#include <wchar.h>
size_t wcrtomb (char *s, wchar_t wc, mbstate_t *ps);
```

Language Level: ANSI

**Threadsafe:** Yes, except when *ps* is NULL.

# Description

This function is the restartable version of the wctomb() function.

The wcrtomb() function converts a wide character to a multibyte character.

If *s* is a null pointer, the wcrtomb() function determines the number of bytes necessary to enter the initial shift state (zero if encodings are not state-dependent or if the initial conversion state is described). The resulting state described will be the initial conversion stated.

If s is not a null pointer, the wcrtomb() function determines the number of bytes needed to represent the multibyte character that corresponds to the wide character given by wc (including any shift sequences), and stores the resulting bytes in the array whose first element is pointed to by s. At most MB\_CUR\_MAX bytes will be stored. If wc is a null wide character, the resulting state described will be the initial conversions state.

This function differs from its corresponding internal-state multibyte character function in that it has an extra parameter, *ps* of type pointer to mbstate\_t that points to an object that can completely describe the current conversion state of the associated multibyte character sequence. If ps is NULL, an internal static variable will be used to keep track of the conversion state. Using the internal static variable is not threadsafe.

When the program is compiled with LOCALETYPE(\*LOCALE) and SYSIFCOPT(\*IFSIO), the behavior of wcrtomb() is affected by the LC\_CTYPE category of the current locale. Remember that the CCSID of the locale should match the CCSID of your job. If the CCSID of the locale is a single-byte CCSID, the wide characters are converted to single-byte characters. Any wide character whose value is greater than 256 would be invalid when converting to a single-byte CCSID. When the CCSID is a multibyte CCSID, the wide characters are converted to multibyte characters.

When the program is compiled with a UNICODE LOCALETYPE and SYSIFCOPT(\*IFSIO), the wide characters are assumed to be Unicode characters. These Unicode characters are converted to the CCSID of the locale associated with LC\_CTYPE.

#### Return Value

If s is a null pointer, the wcrtomb() function returns the number of bytes needed to enter the initial shift state. The value returned will not be greater than that of the MB\_CUR\_MAX macro.

If s is not a null pointer, the wcrtomb() function returns the number of bytes stored in the array object (including any shift sequences) when wc is a valid wide character; otherwise (when wc is not a valid wide character), an encoding error occurs, the value of the macro EILSEQ shall be stored in errno and -1 will be returned, but the conversion state will be unchanged.

If a conversion error occurs, errno may be set to ECONVERT.

# Examples that use wcrtomb()

This program is compiled with LOCALETYPE(\*LOCALE) and SYSIFCOPT(\*IFSIO):

1

```
#include <stdio.h>
#include <locale.h>
#include <wchar.h>
#include <errno.h>
#define STRLENGTH
#define LOCNAME
                     "qsys.lib/JA JP.locale"
#define LOCNAME EN "gsys.lib/EN US.locale"
int main(void)
{
             string[STRLENGTH];
    char
    int length, sl = 0;
   wchar t wc = 0x4171;
   wchar t wc2 = 0x00C1;
    wchar t wc string[10];
   mbstate\_t ps = 0;
   memset(string, '\0', STRLENGTH);
   wc_string[0] = 0x00C1;
   wc_string[1] = 0x4171;
   wc string[2] = 0x4172;
   wc string[3] = 0x0002;
   wc string[4] = 0x0000;
   /* In this first example we will convert a wide character */
   /* to a single byte character. We first set the locale */
    /* to a single byte locale. We choose a locale with
    /* CCSID 37. For single byte cases the state will always */
   /* remain in the initial state 0
    if (setlocale(LC_ALL, LOCNAME_EN) == NULL)
       printf("setlocale failed.\n");
    length = wcrtomb(string, wc, &ps);
    /* In this case since wc > 256 hex, lenth is -1 and */
    /* errno is set to EILSEQ (3492) */
   printf("errno = %d, length = %d\n\n", errno, length);
   length = wcrtomb(string, wc2, &ps);
   /* In this case wc2 00C1 is converted to C1 */
   printf("string = %s\n\n", string);
    /* Now lets try a multibyte example. We first must set the */
    /* locale to a multibyte locale. We choose a locale with
    /* CCSID 5026 */
    if (setlocale(LC ALL, LOCNAME) == NULL)
       printf("setlocale failed.\n");
    length = wcrtomb(string, wc_string[0], &ps);
    /* The first character is < 256 hex so is converted to */
    /* single byte and the state is still the initial state 0 */
   printf("length = %d, state = %d\n\n", length, ps);
    sl += length;
    length = wcrtomb(&string[s1], wc string[1], &ps);
    /* The next character is > 256 hex so we get a shift out
    /* 0x0e followed by the double byte character. State is
    /* changed to double byte state. Length is 3.
    printf("length = %d, state = %d\n\n", length, ps);
```

```
sl += length;
    length = wcrtomb(&string[s1], wc_string[2], &ps);
    /* The next character is > 256 hex so we get another
    /* double byte character. The state is left in
    /* double byte state. Length is 2.
    printf("length = %d, state = %d\n\n", length, ps);
   sl += length;
    length = wcrtomb(&string[s1], wc_string[3], &ps);
    /* The next character is < 256 hex so we close off the
    /* double byte characters with a shift in 0x0f and then
   /* get a single byte character. Length is 2.
    /* The hex look at string would now be:
    /* C10E417141720FC2
    /* You would need a device capable of displaying multibyte
    /* characters to see this string.
    printf("length = %d, state = %d\n\n", length, ps);
    /* In the last example we will show what happens if NULL
    /* is passed in for the state.
   memset(string, '\0', STRLENGTH);
    length = wcrtomb(string, wc_string[1], NULL);
    /* The second character is > 256 hex so a shift out
    /* followed by the double character is produced but since
    /* the state is NULL, the double byte character is closed */
   /* off with a shift in right away. So string we look
                                                              */
    /* like this: OE41710F and length is 4 and the state is
    /* left in the initial state.
    printf("length = %d, state = %d\n\n", length, ps);
/* The output should look like this:
errno = 3492, length = -1
string = A
length = 1, state = 0
length = 3, state = 2
length = 2, state = 2
length = 2, state = 0
length = 4, state = 0
This program is compiled with LOCALETYPE(*LOCALEUCS2) and
SYSIFCOPT(*IFSIO):
#include <stdio.h>
#include <locale.h>
#include <wchar.h>
#include <errno.h>
#define STRLENGTH
```

```
#define LOCNAME
                     "gsvs.lib/JA JP.locale"
#define LOCNAME EN "gsys.lib/EN US.locale"
int main(void)
{
    char
             string[STRLENGTH];
    int length, sl = 0;
   wchar_t wc = 0x4171;
   wchar_t wc2 = 0x0041;
   wchar_t wc_string[10];
   mbstate_t ps = 0;
   memset(string, '\0', STRLENGTH);
   wc string[0] = 0x0041;
   wc_string[1] = 0xFF31;
   wc string[2] = 0xFF32;
   wc string[3] = 0x0042;
   wc string[4] = 0x0000;
    /st In this first example we will convert a UNICODE character st/
   /* to a single byte character. We first set the locale */
    /* to a single byte locale. We choose a locale with
    /* CCSID 37. For single byte cases the state will always */
   /* remain in the initial state 0
    if (setlocale(LC ALL, LOCNAME EN) == NULL)
        printf("setlocale failed.\n");
   length = wcrtomb(string, wc2, &ps);
    /* In this case wc2 0041 is converted to C1 */
    /* 0041 is UNICODE A, C1 is CCSID 37 A
   printf("string = %s\n\n", string);
    /* Now lets try a multibyte example. We first must set the */
    /* locale to a multibyte locale. We choose a locale with
    /* CCSID 5026 */
   if (setlocale(LC ALL, LOCNAME) == NULL)
        printf("setlocale failed.\n");
   length = wcrtomb(string, wc string[0], &ps);
    /* The first character UNICODE character is converted to a */
    /st single byte and the state is still the initial state 0 st/
    printf("length = %d, state = %d\n\n", length, ps);
    sl += length;
   length = wcrtomb(&string[s1], wc_string[1], &ps);
    /* The next UNICODE character is converted to a shift out
    /* 0x0e followed by the double byte character. State is
    /* changed to double byte state. Length is 3.
   printf("length = %d, state = %d\n\n", length, ps);
   sl += length;
   length = wcrtomb(&string[s1], wc string[2], &ps);
    /* The UNICODE character is converted to another
                                                              */
    /* double byte character. The state is left in
   /* double byte state. Length is 2.
    printf("length = %d, state = %d\n\n", length, ps);
```

```
sl += length;
    length = wcrtomb(&string[s1], wc string[3], &ps);
    /* The next UNICODE character converts to single byte so
   /* we close off the
    /* double byte characters with a shiftin 0x0f and then
   /* get a single byte character. Length is 2.
    /* The hex look at string would now be:
    /* C10E42D842D90FC2
    /* You would need a device capable of displaying multibyte */
    /* characters to see this string.
    printf("length = %d, state = %d\n\n", length, ps);
/* The output should look like this:
string = A
length = 1, state = 0
length = 3, state = 2
length = 2, state = 2
length = 2, state = 0
```

- "mblen() Determine Length of a Multibyte Character" on page 182
- "mbrlen() Determine Length of a Multibyte Character (Restartable)" on page
- "mbrtowc() Convert a Multibyte Character to a Wide Character (Restartable)" on page 186
- "mbsrtowcs() Convert a Multibyte String to a Wide Character String (Restartable)" on page 191
- "wcsrtombs() Convert Wide Character String to Multibyte String (Restartable)" on page 451
- "wctomb() Convert Wide Character to Multibyte Character" on page 469
- "<wchar.h>" on page 17

# wcscat() — Concatenate Wide-Character Strings

#### **Format**

```
#include <wcstr.h>
wchar t *wcscat(wchar t *string1, const wchar t *string2);
```

Language Level: XPG4

Threadsafe: Yes.

# Description

The wcscat() function appends a copy of the string pointed to by string2 to the end of the string pointed to by string1.

The wcscat() function operates on null-ended wchar\_t strings. The string arguments to this function should contain a wchar\_t null character marking the end of the string. Boundary checking is not performed.

#### Return Value

The wcscat() function returns a pointer to the concatenated *string1*.

# Example that uses wcscat()

This example creates the wide character string "computer program" using the wcscat() function.

#### **Related Information**

- "strcat() Concatenate Strings" on page 341
- "strncat() Concatenate Strings" on page 361
- "wcschr() Search for Wide Character"
- "wcscmp() Compare Wide-Character Strings" on page 433
- "wcscpy() Copy Wide-Character Strings" on page 435
- "wcscspn() Find Offset of First Wide-Character Match" on page 436
- "wcslen() Calculate Length of Wide-Character String" on page 440
- "wcsncat() Concatenate Wide-Character Strings" on page 442
- "<wcstr.h>" on page 17

# wcschr() — Search for Wide Character

```
Format
```

```
#include <wcstr.h>
wchar_t *wcschr(const wchar_t *string, wchar_t character);
```

Language Level: XPG4

Threadsafe: Yes.

Description

The wcschr() function searches the wide-character string for the occurrence of character. The character can be a wchar t null character (\0); the wchar t null character at the end of string is included in the search.

The wcschr() function operates on null-ended wchar\_t strings. The string argument to this function should contain a wchar\_t null character marking the end of the string.

### Return Value

The wcschr() function returns a pointer to the first occurrence of *character* in *string*. If the character is not found, a NULL pointer is returned.

# Example that uses wcschr()

This example finds the first occurrence of the character "p" in the wide-character string "computer program".

```
#include <stdio.h>
#include <wcstr.h>
#define SIZE 40
int main(void)
 wchar t buffer1[SIZE] = L"computer program";
 wchar t * ptr;
 wchar_t ch = L'p';
 ptr = wcschr( buffer1, ch );
 printf( "The first occurrence of %lc in '%ls' is '%ls'\n",
                        ch, buffer1, ptr );
/****** Output should be similar to: *********
The first occurrence of p in 'computer program' is 'puter program'
```

# **Related Information**

- "strchr() Search for Character" on page 342
- "strcspn() Find Offset of First Character Match" on page 348
- "strpbrk() Find Characters in String" on page 367
- "strrchr() Locate Last Occurrence of Character in String" on page 373
- "strspn() —Find Offset of First Non-matching Character" on page 374
- "wcscat() Concatenate Wide-Character Strings" on page 430
- "wcscmp() Compare Wide-Character Strings" on page 433
- "wcscpy() Copy Wide-Character Strings" on page 435
- "wcscspn() Find Offset of First Wide-Character Match" on page 436
- "wcslen() Calculate Length of Wide-Character String" on page 440
- "wcsncmp() Compare Wide-Character Strings" on page 443
- "wcspbrk() Locate Wide Characters in String" on page 447
- "wcsrchr() Locate Last Occurrence of Wide Character in String" on page 450
- "wcsspn() Find Offset of First Non-matching Wide Character" on page 453
- "wcswcs() Locate Wide-Character Substring" on page 465

# wcscmp() — Compare Wide-Character Strings

#### **Format**

```
#include <wcstr.h>
int wcscmp(const wchar_t *string1, const wchar_t *string2);
```

# Language Level: ANSI

Threadsafe: Yes.

# Description

The wcscmp() function compares two wide-character strings. The wcscmp()function operates on null-ended wchar\_t strings; string arguments to this function should contain a wchar\_t null character marking the end of the string. Boundary checking is not performed when a string is added to or copied.

#### Return Value

The wcscmp() function returns a value indicating the relationship between the two strings, as follows:

# Value Meaning

### Less than 0

string1 less than string2

**0** *string1* identical to *string2* 

### Greater than 0

string1 greater than string2.

# Example that uses wcscmp()

This example compares the wide-character string string1 to string2 using wcscmp().

- "strcmp() Compare Strings" on page 343
- "strncmp() Compare Strings" on page 362
- "wcscat() Concatenate Wide-Character Strings" on page 430
- "wcschr() Search for Wide Character" on page 431
- "wcscpy() Copy Wide-Character Strings" on page 435
- "wcscspn() Find Offset of First Wide-Character Match" on page 436
- "wcslen() Calculate Length of Wide-Character String" on page 440
- "wcsncmp() Compare Wide-Character Strings" on page 443
- "\_wcsicmp() Compare Wide Character Strings without Case Sensitivity" on page 439
- "\_wcsnicmp() Compare Wide Character Strings without Case Sensitivity" on page 446
- "<wcstr.h>" on page 17

# wcscoll() —Language Collation String Comparison

#### **Format**

```
#include <wchar.h>
int wcscoll (const wchar_t *wcs1, const wchar_t *wcs2);
```

Language Level: XPG4

Threadsafe: Yes.

### Description

The wcscoll() function compares the wide-character strings pointed to by wcs1 and wcs2, both interpreted as appropriate to the LC\_COLLATE category of the current locale (or the LC\_UNI\_COLLATE category if a UNICODE LOCALTYPE was specified).

Note: This function is not available when LOCALETYPE(\*CLD) is specified on the compilation command.

The behavior of this wide-character function is affected by the LC\_COLLATE category of the current locale (or the LC\_UNI\_COLLATE category if a UNICODE LOCALTYPE was specified).

#### Return Value

The wcscoll() function returns an integer value indicating the relationship between the strings, as follows:

# Value Meaning

#### Less than 0

wcs1 less than wcs2

0 wcs1 equivalent to wcs2

#### Greater than 0

wcs1 greater than wcs2

If *wcs1* or *wcs2* contain characters outside the domain of the collating sequence, the wcscoll() function sets errno to EINVAL. If an error occurs, the wcscoll() function sets errno to an nonzero value. There is no error return value.

# Example that uses wcscoll()

This example uses the default locale.

```
#include <stdio.h>
#include <wchar.h>

int main(void)
{
    int result;
    wchar_t *wcs1 = L"first_wide_string";
    wchar_t *wcs2 = L"second_wide_string";
    result = wcscoll(wcs1, wcs2);

    if ( result == 0)
        printf("\"%S\" is identical to \"%S\"\n", wcs1, wcs2);
    else if ( result < 0)
        printf("\"%S\" is less than \"%S\"\n", wcs1, wcs2);
    else
        printf("\"%S\" is greater than \"%S\"\n", wcs1, wcs2);
}</pre>
```

### **Related Information**

- "strcoll() Compare Strings" on page 346
- "setlocale() Set Locale" on page 322
- "<wchar.h>" on page 17

# wcscpy() — Copy Wide-Character Strings

# **Format**

```
#include <wcstr.h>
wchar_t *wcscpy(wchar_t *string1, const wchar_t *string2);
```

#### Language Level: XPG4

Threadsafe: Yes.

# Description

The wcscpy() function copies the contents of *string2* (including the ending wchar\_t null character) into *string1*.

The wcscpy() function operates on null-ended wchar\_t strings; string arguments to this function should contain a wchar\_t null character marking the end of the string. Only *string2* needs to contain a null character. Boundary checking is not performed.

#### Return Value

The wcscpy() function returns a pointer to *string1*.

# Example that uses wcscpy()

This example copies the contents of source to destination.

```
#include <stdio.h>
#include <wcstr.h>
#define SIZE
int main(void)
 wchar_t source[ SIZE ] = L"This is the source string";
 wchar t destination[ SIZE ] = L"And this is the destination string";
 wchar t * return string;
 printf( "destination is originally = \"%ls\"\n", destination );
 return string = wcscpy( destination, source );
 printf( "After wcscpy, destination becomes \"%1s\"\n", destination );
/****** Output should be similar to: **********
destination is originally = "And this is the destination string"
After wcscpy, destination becomes "This is the source string"
```

### **Related Information**

- "strcpy() Copy Strings" on page 347
- "strncpy() Copy Strings" on page 364
- "wcscat() Concatenate Wide-Character Strings" on page 430
- "wcschr() Search for Wide Character" on page 431
- "wcscmp() Compare Wide-Character Strings" on page 433
- "wcscspn() Find Offset of First Wide-Character Match"
- "wcslen() Calculate Length of Wide-Character String" on page 440
- "wcsncpy() Copy Wide-Character Strings" on page 445
- "<wcstr.h>" on page 17

# wcscspn() — Find Offset of First Wide-Character Match

#### **Format**

```
#include <wcstr.h>
size t wcscspn(const wchar t *string1, const wchar t *string2);
```

Language Level: XPG4

Threadsafe: Yes.

### Description

The wcscspn() function determines the number of wchar t characters in the initial segment of the string pointed to by string1 that do not appear in the string pointed to by string2.

The wcscspn() function operates on null-ended wchar\_t strings; string arguments to this function should contain a wchar t null character marking the end of the string.

### Return Value

The wcscspn() function returns the number of wchar\_t characters in the segment.

# Example that uses wcscspn()

This example uses wcscspn() to find the first occurrence of any of the characters a, x, l, or e in string.

#### **Related Information**

- "strcspn() Find Offset of First Character Match" on page 348
- "strspn() —Find Offset of First Non-matching Character" on page 374
- "wcscat() Concatenate Wide-Character Strings" on page 430
- "wcschr() Search for Wide Character" on page 431
- "wcscmp() Compare Wide-Character Strings" on page 433
- "wcscpy() Copy Wide-Character Strings" on page 435
- "wcslen() Calculate Length of Wide-Character String" on page 440
- "wcsspn() Find Offset of First Non-matching Wide Character" on page 453
- "wcswcs() Locate Wide-Character Substring" on page 465
- "<wcstr.h>" on page 17

# wcsftime() — Convert to Formatted Date and Time

# Format

Language Level: ANSI

Threadsafe: Yes.

### Description

The wcsftime() function converts the time and date specification in the *timeptr* structure into a wide-character string. It then stores the null-ended string in the array pointed to by *wdest* according to the format string pointed to by format. The

maxsize value specifies the maximum number of wide characters that can be copied into the array. This function is equivalent to strftime(), except that it uses wide characters.

The wcsftime() function works just like the strftime() function, except that it uses wide characters. The format string is a wide-character character string that contains:

- Conversion-specification characters.
- · Ordinary wide characters, which are copied into the array unchanged.

Note: When wcsftime() is compiled with a UNICODE LOCALETYPE, both the wdest parameter and the format parameter are expected to be Unicode-encoded strings. Otherwise, they are expected to be wide EBCDIC strings.

This function is not available when LOCALETYPE(\*CLD) is specified on the compilation command.

This function uses the time structure pointed to by timeptr, and if the specifier is locale sensitive, then it will also use the LC\_TIME category of the current locale to determine the appropriate replacement value of each valid specifier. The time structure pointed to by timeptr is usually obtained by calling the qmtime() or localtime()function.

#### Return Value

If the total number of wide characters in the resulting string, including the ending null wide character, does not exceed massize, wcsftime() returns the number of wide characters placed into wdest, not including the ending null wide character. Otherwise, the wcsftime() function returns 0 and the contents of the array are indeterminate.

If a conversion error occurs, errno may be set to **ECONVERT**.

#### Example that uses wcsftime()

This example obtains the date and time using localtime(), formats the information with the wcsftime(), and prints the date and time.

```
#include <stdio.h>
#include <time.h>
#include <wchar.h>
int main(void)
  struct tm *timeptr;
  wchar t dest[100];
  time t
           temp;
  size t
           rc;
  temp = time(NULL);
  timeptr = localtime(&temp);
  rc = wcsftime(dest, sizeof(dest), L" Today is %A,"
               L" %b %d.\n Time: %I:%M %p", timeptr);
  printf("%d characters placed in string to make:\n\n%ls\n", rc, dest);
  return 0;
  /***********************************
     The output should be similar to:
```

- "gmtime() Convert Time" on page 151
- "localtime() Convert Time" on page 173
- "strftime() Convert Date/Time to String" on page 354
- "strptime()— Convert String to Date/Time" on page 369
- "<wchar.h>" on page 17

# \_wcsicmp() — Compare Wide Character Strings without Case Sensitivity

#### **Format**

```
#include <wchar.h>
int __wcsicmp(const wchar_t *string1, const wchar_t *string2);
```

# Language Level: Extension

Threadsafe: Yes.

# Description

The \_wcsicmp() function compares *string1* and *string2* without sensitivity to case. All alphabetic wide characters in *string1* and *string2* are converted to lowercase before comparison. The function operates on null terminated wide character strings. The string arguments to the function are expected to contain a wchar\_t null character (L'\0') marking the end of the string.

### Return Value

The\_wcsicmp() function returns a value indicating the relationship between the two strings as follows:

Table 10. Return values of \_wcsicmp()

Value	Meaning
Less than 0	string1 less than string2
0	string1 equivalent to string2
Greater than 0	string1 greater than string2

.

# Example that uses \_\_wcsicmp()

```
This example uses __wcsicmp() to compare two wide character strings.
#include <stdio.h>
#include <wchar.h>

int main(void)
{
   wchar t *str1 = L"STRING";
```

- "strcmp() Compare Strings" on page 343
- "strncmp() Compare Strings" on page 362
- "wcscat() Concatenate Wide-Character Strings" on page 430
- "wcschr() Search for Wide Character" on page 431
- "wcscspn() Find Offset of First Wide-Character Match" on page 436
- "wcslen() Calculate Length of Wide-Character String"
- "wcsncmp() Compare Wide-Character Strings" on page 443
- "\_wcsnicmp() Compare Wide Character Strings without Case Sensitivity" on page 446
- "<wchar.h>" on page 17

# wcslen() — Calculate Length of Wide-Character String

#### **Format**

```
#include <wcstr.h>
size_t wcslen(const wchar_t *string);
```

Language Level: XPG4

Threadsafe: Yes.

### Description

The wcslen() function computes the number of wide characters in the string pointed to by *string*.

**Note:** This function is not available when LOCALETYPE(\*CLD) is specified on the compilation command.

#### Return Value

The wcslen() function returns the number of wide characters in *string*, excluding the ending wchar\_t null character.

Example that uses wcslen()

This example computes the length of the wide-character string string.

# **Related Information**

- "mblen() Determine Length of a Multibyte Character" on page 182
- "strlen() Determine String Length" on page 358
- "wcsncat() Concatenate Wide-Character Strings" on page 442
- "wcsncmp() Compare Wide-Character Strings" on page 443
- "wcsncpy() Copy Wide-Character Strings" on page 445
- "<wcstr.h>" on page 17

# wcslocaleconv() — Retrieve Wide Locale Information

#### Format

1

| |

1

#include <locale.h>
struct wcslconv \*wcslocaleconv(void);

Language Level: Extended

Threadsafe: Yes.

### Description

The wcslocaleconv() function is the same as the localeconv function, except that it returns a pointer to a *wcslconv* structure, which is the wide version of a *lconv* structure. These elements are determined by the LC\_UNI\_MONETARY and LC\_UNI\_NUMERIC categories of the current locale.

**Note:** This function is available only when LOCALETYPE(\*LOCALEUCS2) or LOCALETYPE(\*LOCALEUTF) is specified on the compilation command.

# Return Value

The wcslocaleconv() function returns a pointer to a *wcslconv* structure.

### Example that uses wcslocaleconv()

This example prints out the Unicode currency symbol for a French locale.

```
This example prints out the Unicode currency symbol for a French
locale. You first must create a Unicode French locale. You can do
this with this command:
CRTLOCALE LOCALE('QSYS.LIB/MYLIB.LIB/LC UNI FR.LOCALE') +
SRCFILE('QSYS.LIB/QSYSLOCALE.LIB/QLOCALESRC.FILE/ +
FR FR.MBR') CCSID(13488)
Then you must compile your c program with LOCALETYPE(*LOCALEUCS2)
#include <stdio.h>
#include <locale.h>
int main(void) {
char * string;
struct wcslconv * mylocale;
if (NULL != (string = setlocale(LC UNI ALL,
"QSYS.LIB/MYLIB.LIB/LC_UNI_FR.LOCALE"))) {
mylocale = wcslocaleconv();
/* Display the Unicode currency symbol in a French locale */
printf("French Unicode currency symbol is a %ls\n", mylocale->currency_symbol);
printf("setlocale(LC UNI ALL, \"QSYS.LIB/MYLIB.LIB/LC UNI FR.LOCALE\") \
returned <NULL>\n");
return 0;
Related Information

    "setlocale() — Set Locale" on page 322
```

# wcsncat() — Concatenate Wide-Character Strings

• "<locale.h>" on page 7

#### **Format**

```
#include <wcstr.h>
wchar t *wcsncat(wchar t *string1, const wchar t *string2, size t count);
```

• "localeconv() — Retrieve Information from the Environment" on page 168

Language Level: XPG4

Threadsafe: Yes.

# Description

The wcsncat() function appends up to count wide characters from string2 to the end of string1, and appends a wchar\_t null character to the result.

The wcsncat() function operates on null-ending wide-character strings; string arguments to this function should contain a wchar\_t null character marking the end of the string.

# Return Value

The wcsncat() function returns *string1*.

#### Example that uses wcsncat()

This example demonstrates the difference between the wcscat() and wcsncat() functions. The wcscat() function appends the entire second string to the first; the wcsncat()function appends only the specified number of characters in the second string to the first.

```
#include <stdio.h>
#include <wcstr.h>
#include <string.h>
#define SIZE 40
int main(void)
 wchar t buffer1[SIZE] = L"computer";
 wchar t * ptr;
 /* Call wcscat with buffer1 and " program" */
 ptr = wcscat( buffer1, L" program" );
 printf( "wcscat : buffer1 = \"%1s\"\n", buffer1 );
  /* Reset buffer1 to contain just the string "computer" again */
 memset( buffer1, L'\0', sizeof( buffer1 ));
 ptr = wcscpy( buffer1, L"computer" );
 /* Call wcsncat with buffer1 and " program" */
 ptr = wcsncat( buffer1, L" program", 3 );
 printf( "wcsncat: buffer1 = \"%ls\"\n", buffer1 );
/****** Output should be similar to: *********
wcscat : buffer1 = "computer program"
wcsncat: buffer1 = "computer pr"
```

# **Related Information**

- "strcat() Concatenate Strings" on page 341
- "strncat() Concatenate Strings" on page 361
- "wcscat() Concatenate Wide-Character Strings" on page 430
- "wcsncmp() Compare Wide-Character Strings"
- "wcsncpy() Copy Wide-Character Strings" on page 445
- "<wcstr.h>" on page 17

# wcsncmp() — Compare Wide-Character Strings

#### **Format**

```
#include <wcstr.h>
int wcsncmp(const wchar_t *string1, const wchar_t *string2, size_t count);
```

### Language Level: XPG4

Threadsafe: Yes.

# Description

The wcsncmp() function compares up to *count* wide characters in *string1* to *string2*.

The wcsncmp() function operates on null-ended wide-character strings; string arguments to this function should contain a wchar\_t null character marking the end of the string.

Note: This function is not available when LOCALETYPE(\*CLD) is specified on the compilation command.

# Return Value

The wcsncmp() function returns a value indicating the relationship between the two strings, as follows:

# Value Meaning

### Less than 0

string1 less than string2

string1 identical to string2

# Greater than 0

string1 greater than string2.

# Example that uses wcsncmp()

This example demonstrates the difference between the wcscmp() function, which compares the entire strings, and the wcsncmp() function, which compares only a specified number of wide characters in the strings.

```
#include <stdio.h>
#include <wcstr.h>
#define SIZE 10
int main(void)
 int result;
 int index = 3;
 wchar t buffer1[SIZE] = L"abcdefg";
 wchar t buffer2[SIZE] = L"abcfg";
 void print result( int, wchar t *, wchar t * );
 result = wcscmp( buffer1, buffer2 );
 printf( "Comparison of each character\n" );
 printf( " wcscmp: " );
 print_result( result, buffer1, buffer2 );
 result = wcsncmp( buffer1, buffer2, index);
 printf( "\nComparison of only the first %i characters\n", index );
 printf( " wcsncmp: " );
 print result( result, buffer1, buffer2 );
void print result( int res, wchar t * p buffer1, wchar t * p buffer2 )
 if (res == 0)
   printf( "\"%1s\" is identical to \"%1s\"\n", p buffer1, p buffer2);
  else if (res < 0)
   printf( "\"%ls\" is less than \"%ls\"\n", p_buffer1, p_buffer2 );
 else
   printf( "\"%1s\" is greater than \"%1s\"\n", p buffer1, p buffer2 );
/******* Output should be similar to: *********
Comparison of each character
 wcscmp: "abcdefg" is less than "abcfg"
Comparison of only the first 3 characters
 wcsncmp: "abcdefg" is identical to "abcfg"
Related Information
• "strcmp() — Compare Strings" on page 343

    "strcoll() — Compare Strings" on page 346

• "strncmp() — Compare Strings" on page 362
• "wcscmp() — Compare Wide-Character Strings" on page 433

    "wcsncat() — Concatenate Wide-Character Strings" on page 442

    "wcsncpy() — Copy Wide-Character Strings"
```

# wcsncpy() — Copy Wide-Character Strings

• "<wcstr.h>" on page 17

# Format

```
#include <wcstr.h>
wchar_t *wcsncpy(wchar_t *string1, const wchar_t *string2, size_t count);
Language Level: XPG4
```

Threadsafe: Yes,

# Description

The wcsncpy() function copies up to *count* wide characters from *string2* to *string1*. If *string2* is shorter than *count* characters, *string1* is padded out to *count* characters with wchar\_t null characters.

The wcsncpy() function operates on null-ended wide-character strings; string arguments to this function should contain a wchar\_t null character marking the end of the string. Only *string2* needs to contain a null character.

#### Return Value

The wcsncpy() returns a pointer to *string1*.

# **Related Information**

- "strcpy() Copy Strings" on page 347
- "strncpy() Copy Strings" on page 364
- "wcscpy() Copy Wide-Character Strings" on page 435
- "wcsncat() Concatenate Wide-Character Strings" on page 442
- "wcsncmp() Compare Wide-Character Strings" on page 443
- "<wcstr.h>" on page 17

# \_\_wcsnicmp() — Compare Wide Character Strings without Case Sensitivity

#### **Format**

```
#include <wchar.h>;
int wcsnicmp(const wchar t *string1, const wchar t *string2, size t count);
```

Language Level: Extension

Threadsafe: Yes.

# Description

The \_wcsnicmp() function compares up to count characters of *string1* and *string2* without sensitivity to case. All alphabetic wide characters in *string1* and *string2* are converted to lowercase before comparison.

The \_wcsnicmp() function operates on null terminated wide character strings. The string arguments to the function are expected to contain a wchar\_t null character (L'\0') marking the end of the string.

#### Return Value

The\_wcsnicmp() function returns a value indicating the relationship between the two strings, as follows:

Table 11. Return values of wcsicmp()

Value	Meaning
Less than 0	string1 less than string2
0	string1 equivalent to string2
Greater than 0	string1 greater than string2

.

```
Example that uses wcsnicmp()
```

```
This example uses wcsnicmp() to compare two wide character strings.
#include <stdio.h>
#include <wchar.h>
int main(void)
 wchar_t *str1 = L"STRING ONE";
 wchar_t *str2 = L"string TWO";
 int result:
 result = __wcsnicmp(str1, str2, 6);
 if (result == 0)
   printf("Strings compared equal.\n");
 else if (result < 0)
   printf("\"%1s\" is less than \"%1s\".\n", str1, str2);
   printf("\"%1s\" is greater than \"%1s\".\n", str1, str2);
 return 0;
/****** The output should be similar to: *******
Strings compared equal.
******************************
```

### **Related Information**

- "strcmp() Compare Strings" on page 343
- "strncmp() Compare Strings" on page 362
- "wcscat() Concatenate Wide-Character Strings" on page 430
- "wcschr() Search for Wide Character" on page 431
- "wcscspn() Find Offset of First Wide-Character Match" on page 436
- "wcslen() Calculate Length of Wide-Character String" on page 440
- "wcsncmp() Compare Wide-Character Strings" on page 443
- "\_wcsicmp() Compare Wide Character Strings without Case Sensitivity" on page 439
- "<wchar.h>" on page 17

# wcspbrk() — Locate Wide Characters in String

### **Format**

```
#include <wcstr.h>
wchar_t *wcspbrk(const wchar_t *string1, const wchar_t *string2);
```

Language Level: XPG4

Threadsafe: Yes.

#### Description

The wcspbrk() function locates the first occurrence in the string pointed to by *string1* of any wide character from the string pointed to by *string2*.

#### Return Value

The wcspbrk() function returns a pointer to the character. If *string1* and *string2* have no wide characters in common, the wcspbrk() function returns NULL.

# Example that uses wcspbrk()

This example uses wcspbrk() to find the first occurrence of either "a" or "b" in the array *string*.

#### **Related Information**

- "strchr() Search for Character" on page 342
- "strcspn() Find Offset of First Character Match" on page 348
- "strpbrk() Find Characters in String" on page 367
- "strspn() —Find Offset of First Non-matching Character" on page 374
- "wcschr() Search for Wide Character" on page 431
- "wcscmp() Compare Wide-Character Strings" on page 433
- "wcscspn() Find Offset of First Wide-Character Match" on page 436
- "wcsncmp() Compare Wide-Character Strings" on page 443
- "wcsrchr() Locate Last Occurrence of Wide Character in String" on page 450
- "wcswcs() Locate Wide-Character Substring" on page 465
- "<wcstr.h>" on page 17

# wcsptime()— Convert Wide Character String to Date/Time

```
Format

#include <wchar.h>
wchar_t *wcsptime(const wchar_t *buf, const wchar_t *format, struct tm *tm);

Language Level: Extended.

Threadsafe: Yes.

Description
```

The wcsptime() function converts the wide character string pointed to by *buf* to values that are stored in the *tm* structure pointed to by *tm*, using the format specified by *format*. This function is equivalent to strptime(), except that it uses wide characters.

See "strptime()— Convert String to Date/Time" on page 369 for a description of the format string.

**Note:** This function is available only when LOCALETYPE(\*LOCALEUTF) is specified on the compilation command.

#### Return Value

| |

1

On successful completion, the wcsptime() function returns a pointer to the character following the last wide character parsed. Otherwise, a null pointer is returned. The value of errno may be set to ECONVERT (conversion error).

# Example that uses wcsptime()

```
#include <stdio.h>
#include <time.h>
#include <wchar.h>
int main(void)
   wchar t buf[100];
   time_t t;
   struct tm *timeptr,result;
   t = time(NULL);
   timeptr = localtime(&t);
   wcsftime(buf, 100, L"%a m/%d/%Y %r", timeptr);
   if (wcsptime(buf, L"%a %m/%d/%Y %r", &result) == NULL)
         printf("\nwcsptime failed\n");
  else
         printf("tm_hour: %d\n",result.tm_hour);
         printf("tm min: %d\n",result.tm min);
         printf("tm_sec: %d\n",result.tm_sec);
         printf("tm_mon: %d\n",result.tm_mon);
         printf("tm_mday: %d\n",result.tm_mday);
printf("tm_year: %d\n",result.tm_year);
printf("tm_yday: %d\n",result.tm_yday);
         printf("tm_wday: %d\n",result.tm_wday);
  }
  return 0;
/**********************************
    The output should be similar to:
     tm_hour: 14
   tm min: 25
   tm sec: 34
   tm mon: 7
   tm_mday: 19
   tm_year: 103
   tm_yday: 230
   tm wday: 2
```

	<ul> <li>"asctime() — Convert Time to Character String" on page 41</li> </ul>
	• "asctime_r() — Convert Time to Character String (Restartable)" on page 43
1	<ul> <li>"ctime() — Convert Time to Character String" on page 68</li> </ul>
1	• "ctime_r() — Convert Time to Character String (Restartable)" on page 69
1	• "gmtime() — Convert Time" on page 151
1	• "gmtime_r() — Convert Time (Restartable)" on page 153
1	• "localtime() — Convert Time" on page 173
1	• "localtime_r() — Convert Time (Restartable)" on page 174
1	• "setlocale() — Set Locale" on page 322
1	<ul> <li>"strftime() — Convert Date/Time to String" on page 354</li> </ul>
1	<ul> <li>"strptime()— Convert String to Date/Time" on page 369</li> </ul>
1	• "time() — Determine Current Time" on page 391
I	• " <time.h>" on page 16</time.h>

# wcsrchr() — Locate Last Occurrence of Wide Character in String

### **Format**

```
#include <wcstr.h>
wchar_t *wcsrchr(const wchar_t *string, wchar_t character);
```

Language Level: ANSI

Threadsafe: Yes,

# Description

The wcsrchr() function locates the last occurrence of character in the string pointed to by string. The ending wchar\_t null character is considered to be part of the string.

#### Return Value

The wcsrchr() function returns a pointer to the character, or a NULL pointer if character does not occur in the string.

# Example that uses wcsrchr()

This example compares the use of wcschr() and wcsrchr(). It searches the string for the first and last occurrence of p in the wide character string.

```
#include <stdio.h>
#include <wcstr.h>
#define SIZE 40
int main(void)
 wchar t buf[SIZE] = L"computer program";
 wchar_t * ptr;
 int ch = 'p';
 /* This illustrates wcschr */
 ptr = wcschr( buf, ch );
 printf( "The first occurrence of %c in '%1s' is '%1s'\n", ch, buf, ptr );
 /* This illustrates wscrchr */
 ptr = wcsrchr( buf, ch );
 printf( "The last occurrence of %c in '%ls' is '%ls'\n", ch, buf, ptr );
/****** Output should be similar to: **********
The first occurrence of p in 'computer program' is 'puter program'
The last occurrence of p in 'computer program' is 'program'
```

- "strchr() Search for Character" on page 342
- "strrchr() Locate Last Occurrence of Character in String" on page 373
- "strcspn() Find Offset of First Character Match" on page 348
- "strspn() —Find Offset of First Non-matching Character" on page 374
- "wcschr() Search for Wide Character" on page 431
- "wcscmp() Compare Wide-Character Strings" on page 433
- "wcscspn() Find Offset of First Wide-Character Match" on page 436
- "wcsncmp() Compare Wide-Character Strings" on page 443
- "wcswcs() Locate Wide-Character Substring" on page 465
- "wcspbrk() Locate Wide Characters in String" on page 447
- "<wcstr.h>" on page 17

# wcsrtombs() — Convert Wide Character String to Multibyte String (Restartable)

# Format

Language Level: ANSI

**Threadsafe**: Yes, if the fourth parameter, *ps*, is not NULL.

### Description

This function is the restartable version of wcstombs().

The wcsrtombs() function converts a sequence of wide characters from the array indirectly pointed to by src into a sequence of corresponding multibyte characters that begins in the shift state described by ps, which, if dst is not a null pointer, are then stored into the array pointed to by dst. Conversion continues up to and including the ending null wide character, which is also stored. Conversion will stop earlier in two cases: when a code is reached that does not correspond to a valid multibyte character, or (if dst is not a null pointer) when the next multibyte element would exceed the limit of len total bytes to be stored into the array pointed to by *dst*. Each conversion takes place as if by a call to wcrtomb().

If dst is not a null pointer, the object pointed to by src will be assigned either a null pointer (if conversion stopped due to reaching a ending null character) or the address of the code just past the last wide character converted. If conversion stopped due to reaching a ending null wide character, the resulting state described will be the initial conversion state.

Note: This function is not available when LOCALETYPE(\*CLD) is specified on the compilation command.

#### Return Value

If the first code is not a valid wide character, an encoding error will occur. wcsrtombs() stores the value of the macro EILSEQ in errno and returns (size\_t) -1, but the conversion state will be unchanged. Otherwise it returns the number of bytes in the resulting multibyte character sequence, which is the same as the number of array elements changed when dst is not a null pointer.

If a conversion error occurs, errno may be set to ECONVERT.

Example that uses wcsrtombs()

1

```
#include <stdio.h>
#include <wchar.h>
#include <string.h>
#define SIZE 20
int main(void)
           dest[SIZE];
   char
  wchar t *wcs = L"string";
   wchar t *ptr;
  size_t count = SIZE;
size_t length;
  mbstate_t ps = 0;
  ptr = (wchar t *) wcs;
   length = wcsrtombs(dest, ptr, count, &ps);
   printf("%d characters were converted.\n", length);
   printf("The converted string is \"%s\"\n\n", dest);
   /* Reset the destination buffer */
  memset(dest, '\0', sizeof(dest));
   /* Now convert only 3 characters */
   ptr = (wchar t *) wcs;
   length = wcsrtombs(dest, ptr, 3, &ps);
   printf("%d characters were converted.\n", length);
   printf("The converted string is \"%s\"\n\n", dest);
/****** Output should be similar to: ***********
6 characters were converted.
The converted string is "string"
3 characters were converted.
The converted string is "str"
```

- "mblen() Determine Length of a Multibyte Character" on page 182
- "mbrlen() Determine Length of a Multibyte Character (Restartable)" on page 183
- "mbrtowc() Convert a Multibyte Character to a Wide Character (Restartable)" on page 186
- "mbsrtowcs() Convert a Multibyte String to a Wide Character String (Restartable)" on page 191
- "wcrtomb() Convert a Wide Character to a Multibyte Character (Restartable)" on page 425
- "wcstombs() Convert Wide-Character String to Multibyte String" on page 460
- "<wchar.h>" on page 17

# wcsspn() — Find Offset of First Non-matching Wide Character

# **Format**

```
#include <wcstr.h>
size_t wcsspn(const wchar_t *string1, const wchar_t *string2);
Language Level: ANSI
```

Threadsafe: Yes,

# Description

The wcsspn() function computes the number of wide characters in the initial segment of the string pointed to by string1, which consists entirely of wide characters from the string pointed to by string2.

# Return Value

The wcsspn() function returns the number of wide characters in the segment.

# Example that uses wcsspn()

This example finds the first occurrence in the array string of a wide character that is not an a, b, or c. Because the string in this example is cabbage, the wcsspn() function returns 5, the index of the segment of cabbage before a character that is not an a, b, or c.

```
#include <stdio.h>
#include <wcstr.h>
int main(void)
 wchar t * string = L"cabbage";
 wchar t * source = L"abc";
 int index;
 index = wcsspn( string, L"abc" );
 printf( "The first %d characters of \"%ls\" are found in \"%ls\"\n",
             index, string, source );
/****** Output should be similar to: *********
The first 5 characters of "cabbage" are found in "abc"
```

#### **Related Information**

- "strchr() Search for Character" on page 342
- "strcspn() Find Offset of First Character Match" on page 348
- "strpbrk() Find Characters in String" on page 367
- "strrchr() Locate Last Occurrence of Character in String" on page 373
- "strspn() —Find Offset of First Non-matching Character" on page 374
- "wcscat() Concatenate Wide-Character Strings" on page 430
- "wcschr() Search for Wide Character" on page 431
- "wcscmp() Compare Wide-Character Strings" on page 433
- "wcscspn() Find Offset of First Wide-Character Match" on page 436
- "wcsncmp() Compare Wide-Character Strings" on page 443
- "wcspbrk() Locate Wide Characters in String" on page 447
- "wcsrchr() Locate Last Occurrence of Wide Character in String" on page 450
- "wcsspn() Find Offset of First Non-matching Wide Character" on page 453
- "wcswcs() Locate Wide-Character Substring" on page 465
- "<wcstr.h>" on page 17

# wcsstr() — Locate Wide-Character Substring

### **Format**

```
#include <wchar.h>
wchar_t *wcsstr(const wchar_t *wcs1, const wchar_t *wcs2);
```

Language Level: ANSI

Threadsafe: Yes.

# Description

The wcsstr() function locates the first occurrence of wcs2 in wcs1.

#### Return Value

The wcsstr() function returns a pointer to the beginning of the first occurrence of *wcs*2 in *wcs*1. If *wcs*2 does not appear in *wcs*1, the wcsstr() function returns NULL. If *wcs*2 points to a wide-character string with zero length, it returns *wcs*1.

# Example that uses wcsstr()

This example uses the wcsstr() function to find the first occurrence of "hay" in the wide-character string "needle in a haystack".

#### **Related Information**

- "strstr() Locate Substring" on page 375
- "wcschr() Search for Wide Character" on page 431
- "wcsrchr() Locate Last Occurrence of Wide Character in String" on page 450
- "wcswcs() Locate Wide-Character Substring" on page 465
- "<wchar.h>" on page 17

# wcstod() — Convert Wide-Character String to Double

#### **Format**

```
#include <wchar.h>
double wcstod(const wchar_t *nptr, wchar_t **endptr);
```

Language Level: XPG4

Threadsafe: Yes.

# Description

The wcstod() function converts the initial portion of the wide-character string pointed to by *nptr* to a double value. The *nptr* parameter points to a sequence of characters that can be interpreted as a numerical value of type double. The wcstod() function stops reading the string at the first character that it cannot recognize as part of a number. This character can be the wchar\_t null character at the end of the string.

The behavior of the wcstod() function is affected by the LC\_CTYPE category of the current locale.

**Note:** This function is not available when LOCALETYPE(\*CLD) is specified on the compilation command.

If the program is compiled with a UNICODE LOCALETYPE, then the wide characters being converted are assumed to be Unicode characters.

#### Return Value

The wcstod() function returns the converted double value. If no conversion could be performed, the wcstod() function returns 0. If the correct value is outside the range of representable values, the wcstod() function returns +HUGE\_VAL or -HUGE\_VAL (according to the sign of the value), and sets errno to ERANGE. If the correct value would cause underflow, the wcstod() function returns 0 and sets errno to ERANGE. If the string *nptr* points to is empty or does not have the expected form, no conversion is performed, and the value of *nptr* is stored in the object pointed to by *endptr*, provided that *endptr* is not a null pointer.

The value of errno may be set to ERANGE, range error.

#### Example that uses wcstod()

This example uses the wcstod() function to convert the string wcs to a floating-point value.

```
#include <stdio.h>
#include <wchar.h>
int main(void)
  wchar t *wcs = L"3.1415926This stopped it";
  wchar t *stopwcs;
  printf("wcs = \"%1s\"\n", wcs);
  printf(" wcstod = %f\n", wcstod(wcs, &stopwcs));
  printf("
            Stop scanning at \"%1s\"\n", stopwcs);
  return 0;
  /****************
     The output should be similar to:
     wcs = "3.1415926This stopped it"
       wcstod = 3.141593
        Stop scanning at "This stopped it"
  *************************************
}
```

- "strtod() Convert Character String to Double" on page 376
- "strtol() strtoll() Convert Character String to Long and Long Long Integer" on page 380
- "wcstol() wcstoll() Convert Wide Character String to Long and Long Long Integer" on page 458
- "wcstoul() wcstoull() Convert WideCharacter String to Unsigned Long and Unsigned Long Integer" on page 463
- "<wchar.h>" on page 17

# wcstok() — Tokenize Wide-Character String

#### **Format**

```
#include <wchar.h>
wchar t *wcstok(wchar t *wcs1, const wchar t *wcs2, wchar t **ptr);
```

Language Level: ANSI

Threadsafe: Yes.

# Description

The wcstok() function reads wcs1 as a series of zero or more tokens and wcs2 as the set of wide characters serving as delimiters for the tokens in wcs1. A sequence of calls to the wcstok() function locates the tokens inside wcs1. The tokens can be separated by one or more of the delimiters from wcs2. The third argument points to a wide-character pointer that you provide where the wcstok() function stores information necessary for it to continue scanning the same string.

When the wcstok() function is first called for the wide-character string wcs1, it searches for the first token in wcs1, skipping over leading delimiters. The wcstok() function returns a pointer to the first token. To read the next token from wcs1, call the wcstok() function with NULL as the first parameter (wcs1). This NULL parameter causes the wcstok() function to search for the next token in the previous token string. Each delimiter is replaced by a null character to end the token.

The wcstok() function always stores enough information in the pointer *ptr* so that subsequent calls, with NULL as the first parameter and the unmodified pointer value as the third, will start searching right after the previously returned token. You can change the set of delimiters (*wcs2*) from call to call.

#### Return Value

The wcstok() function returns a pointer to the first wide character of the token, or a null pointer if there is no token. In later calls with the same token string, the wcstok() function returns a pointer to the next token in the string. When there are no more tokens, the wcstok() function returns NULL.

# Example that uses wcstok()

This example uses the wcstok() function to locate the tokens in the wide-character string *str1*.

```
#include <stdio.h>
#include <wchar.h>
```

```
int main(void)
  static wchar t str1[] = L"?a??b,,,#c";
  static wchar_t str2[] = L"\t \t";
  wchar t *t, *ptr1, *ptr2;
  t = wcstok(str1, L"?", &ptr1); /* t points to the token L"a" */
  printf("t = \frac{1}{3} \sin n, t);
  t = wcstok(NULL, L",", &ptr1); /* t points to the token L"?b"*/
  printf("t = \frac{1}{3} \sin n, t);
  t = wcstok(str2, L" \t,", &ptr2); /* t is a null pointer
  printf("t = '%ls'\n", t);
  t = wcstok(NULL, L"#,", &ptr1); /* t points to the token L"c" */
  printf("t = '%ls'\n", t);
  t = wcstok(NULL, L"?", &ptr1); /* t is a null pointer
  printf("t = '%1s'\n", t);
  return 0;
  /*********************************
     The output should be similar to:
        t = {}^{1}a^{1}
        t = '?b'
        t = ''
        t = 'c'
        t = ''
```

- "strtok() Tokenize String" on page 378
- "<wchar.h>" on page 17

# wcstol() — wcstoll() — Convert Wide Character String to Long and Long Long Integer

```
Format (wcstol())
#include <wchar.h>
long int wcstol(const wchar_t *nptr, wchar_t **endptr, int base);

Format (wcstoll())
#include <wchar.h>
long long int wcstoll(const wchar_t *nptr, wchar_t **endptr, int base);

Language Level: ANSI
```

#### Description

Threadsafe: Yes.

The wcstol() function converts the initial portion of the wide-character string pointed to by *nptr* to a long integer value. The *nptr* parameter points to a sequence of wide characters that can be interpreted as a numerical value of type long int. The wcstol() function stops reading the string at the first wide character that it cannot recognize as part of a number. This character can be the wchar\_t null character at the end of the string. The ending character can also be the first numeric character greater than or equal to the base.

The behavior of the wcstol() function is affected by the LC\_CTYPE category of the current locale.

| | |

**Note:** This function is not available when LOCALETYPE(\*CLD) is specified on the compilation command.

If a program is compiled with a UNICODE LOCALETYPE, the wide characters being converted are assumed to be Unicode characters.

The wcstoll() subroutine converts a wide-character string to a long long integer. The wide-character string is parsed to skip the initial space characters (as determined by the iswspace subroutine). Any non-space character signifies the start of a subject string that may form a long long int in the radix specified by the *base* parameter. The subject sequence is defined to be the longest initial substring that is a long long int of the expected form.

If the value of the *endptr* parameter is not null, then a pointer to the character that ended the scan is stored in *endptr*. If a long long integer cannot be formed, the value of the *endptr* parameter is set to that of the *nptr* parameter.

If the *base* parameter is a value between 2 and 36, the subject sequence's expected form is a sequence of letters and digits representing a long long integer whose radix is specified by the *base* parameter. This sequence optionally is preceded by a positive (+) or negative (-) sign. Letters from a (or A) to z (or Z) inclusive are ascribed the values 10 to 35; only letters whose ascribed values are less than that of the *base* parameter are permitted. If the *base* parameter has a value of 16, the characters 0x or 0X optionally precede the sequence of letters and digits, following the positive (+) or negative (-) sign, if present.

If the value of the *base* parameter is 0, the string determines the base. Therefore, after an optional leading sign, a leading 0 indicates octal conversion, and a leading 0x or 0X indicates hexadecimal conversion.

#### Return Value

The wcstol() function returns the converted long integer value. If no conversion could be performed, the wcstol() function returns 0. If the correct value is outside the range of representable values, the wcstol()function returns LONG\_MAX or LONG\_MIN (according to the sign of the value), and sets errno to ERANGE. If the string *nptr* points to is empty or does not have the expected form, no conversion is performed, and the value of *nptr* is stored in the object pointed to by *endptr*, provided that *endptr* is not a null pointer.

Upon successful completion, the wcstoll() subroutine returns the converted value. If no conversion could be performed, 0 is returned, and the errno global variable is set to indicate the error. If the correct value is outside the range of representable values, the wcstoll() subroutine returns a value of LONG\_LONG\_MAX or LONG\_LONG\_MIN.

The value of errno may be set to **ERANGE** (range error), or **EINVAL** (invalid argument).

#### Example that uses wcstol()

This example uses the wcstol() function to convert the wide-character string *wcs* to a long integer value.

#include <stdio.h>
#include <wchar.h>

```
int main(void)
  wchar t *wcs = L"10110134932";
  wchar_t *stopwcs;
  long
        1;
  int
         base;
  printf("wcs = \"%1s\"\n", wcs);
  for (base=2; base<=8; base*=2) {
    1 = wcstol(wcs, &stopwcs, base);
    return 0;
  /********************
    The output should be similar to:
    wcs = "10110134932"
       wcstol = 45
       Stopped scan at "34932"
       wcstol = 4423
       Stopped scan at "4932"
      wcstol = 2134108
       Stopped scan at "932"
  **********************************
```

- "strtol() strtoll() Convert Character String to Long and Long Long Integer" on page 380
- "strtoul() strtoull() Convert Character String to Unsigned Long and Unsigned Long Integer" on page 382
- "wcstod() Convert Wide-Character String to Double" on page 455
- "wcstoul() wcstoull() Convert WideCharacter String to Unsigned Long and Unsigned Long Integer" on page 463
- "<wchar.h>" on page 17

# wcstombs() — Convert Wide-Character String to Multibyte String

### Format

```
#include <stdlib.h>
size_t wcstombs(char *dest, const wchar_t *string, size_t count);
```

Language Level: ANSI

Threadsafe: Yes.

# Description

The wcstombs() function converts the wide-character string pointed to by *string* into the multibyte array pointed to by *dest*. The converted string begins in the initial shift state. The conversion stops after *count* bytes in *dest* are filled up or a wchar\_t null character is encountered.

Only complete multibyte characters are stored in *dest*. If the lack of space in *dest* would cause a partial multibyte character to be stored, wcstombs() stores fewer than n bytes and discards the invalid character.

When the program is compiled with LOCALETYPE(\*LOCALE) and SYSIFCOPT(\*IFSIO), the behavior of wcstombs() is affected by the LC\_CTYPE category of the current locale. Remember that the CCSID of the locale should match the CCSID of your job. If the CCSID of the locale is a single-byte CCSID, the wide characters are converted to single-byte characters. Any wide character whose value is greater than 256 would be invalid when converting to single-byte CCSID. When the CCSID is multibyte CCSID, the wide characters are converted to multibyte characters.

When the program is compiled with a UNICODE LOCALETYPE and SYSIFCOPT(\*IFSIO), the wide characters are assumed to be Unicode characters, and these Unicode characters are converted to the CCSID of the locale that is associated with LC\_TYPE.

**Note:** This function is not available when LOCALETYPE(\*CLD) is specified on the compilation command.

#### Return Value

1

I

ı

I

ı

I

I

The wcstombs() function returns the length in bytes of the multibyte character string, not including a ending null character. The value (size\_t)-1 is returned if an invalid multibyte character is encountered.

The value of errno may be set to **EILSEQ** (conversion stopped due to input character), or **ECONVERT** (conversion error).

# Examples that use wcstombs()

This program is compiled with LOCALETYPE(\*LOCALE) and SYSIFCOPT(\*IFSIO):

```
#include <stdio.h>
#include <stdlib.h>
#include <locale.h>
#include <wchar.h>
#define STRLENGTH
                     "qsys.lib/JA_JP.locale"
#define LOCNAME
#define LOCNAME_EN "qsys.lib/EN_US.locale"
int main(void)
              string[STRLENGTH];
    char
    int length, sl = 0;
   wchar_t wc2[] = L"ABC";
wchar_t wc_string[10];
   mbstate t ps = 0;
   memset(string, '\0', STRLENGTH);
   wc_string[0] = 0x00C1;
   wc_string[1] = 0x4171;
   wc string[2] = 0x4172;
   wc string[3] = 0x00C2;
   wc_string[4] = 0x0000;
   /* In this first example we will convert a wide character string */
   /* to a single byte character string. We first set the locale
   /* to a single byte locale. We choose a locale with
                                                                       */
   /* CCSID 37.
                                                                       */
```

```
if (setlocale(LC ALL, LOCNAME EN) == NULL)
        printf("setlocale failed.\n");
   length = wcstombs(string, wc2, 10);
    /* In this case wide characters ABC are converted to */
    /* single byte characters ABC, length is 3. */
    printf("string = %s, length = %d\n\n", string, length);
    /* Now lets try a multibyte example. We first must set the */
    /* locale to a multibyte locale. We choose a locale with
    /* CCSID 5026 */
    if (setlocale(LC ALL, LOCNAME) == NULL)
       printf("setlocale failed.\n");
   length = wcstombs(string, wc_string, 10);
   /* The hex look at string would now be:
   /* C10E417141720FC2 length will be 8
   /* You would need a device capable of displaying multibyte */
    /* characters to see this string.
    printf("length = %d\n\n", length);
/* The output should look like this:
string = ABC, length = 3
length = 8
                                   */
This program is compiled with LOCALETYPE(*LOCALEUCS2) and
SYSIFCOPT(*IFSIO):
#include <stdio.h>
#include <stdlib.h>
#include <locale.h>
#include <wchar.h>
#define STRLENGTH
#define LOCNAME
                     "qsys.lib/JA JP.locale"
#define LOCNAME_EN "qsys.lib/EN_US.locale"
int main(void)
              string[STRLENGTH];
   int length, sl = 0;
   wchar_t wc2[] = L"ABC";
wchar_t wc_string[10];
   mbstate t ps = 0;
   memset(\overline{s}tring, '\0', STRLENGTH);
   wc_string[0] = 0x0041;
                               /* UNICODE A */
   wc_string[1] = 0xFF41;
   wc_string[2] = 0xFF42;
                                 /* UNICODE B */
   wc string[3] = 0x0042;
   wc string[4] = 0x0000;
    /st In this first example we will convert a wide character string st/
    /* to a single byte character string. We first set the locale */
    /* to a single byte locale. We choose a locale with
                                                                     */
    /* CCSID 37.
                                                                      */
   if (setlocale(LC_ALL, LOCNAME_EN) == NULL)
```

```
printf("setlocale failed.\n");
    length = wcstombs(string, wc2, 10);
    /* In this case wide characters ABC are converted to */
    /* single byte characters ABC, length is 3. */
    printf("string = %s, length = %d\n\n", string, length);
    /* Now lets try a multibyte example. We first must set the */
    /* locale to a multibyte locale. We choose a locale with
    /* CCSID 5026 */
    if (setlocale(LC ALL, LOCNAME) == NULL)
        printf("setlocale failed.\n");
    length = wcstombs(string, wc_string, 10);
    /* The hex look at string would now be:
    /* C10E428142820FC2 length will be 8
    /* You would need a device capable of displaying multibyte */
    /* characters to see this string.
    printf("length = %d\n\n", length);
/* The output should look like this:
string = ABC, length = 3
length = 8
                                   */
```

- "mbstowcs() Convert a Multibyte String to a Wide Character String" on page 192
- "wcslen() Calculate Length of Wide-Character String" on page 440
- "wcsrtombs() Convert Wide Character String to Multibyte String (Restartable)" on page 451
- "wctomb() Convert Wide Character to Multibyte Character" on page 469
- "<stdlib.h>" on page 15

# wcstoul() — wcstoull() — Convert WideCharacter String to Unsigned Long and Unsigned Long Long Integer

```
Format (wcstoul())

#include <wchar.h>
unsigned long int wcstoul(const wchar_t *nptr, wchar_t **endptr, int base);

Format (wcstoull())

#include <wchar.h>
unsigned long long int wcstoull(const wchar_t *nptr, wchar_t **endptr, int base);

Language Level: ANSI

Threadsafe: Yes.

Description
```

The wcstoul () function converts the initial portion of the wide-character string pointed to by nptr to an unsigned long integer value. The nptr parameter points to a sequence of wide characters that can be interpreted as a numerical value of type unsigned long int. The wcstoul () function stops reading the string at the first wide character that it cannot recognize as part of a number. This character can be the wchar\_t null character at the end of the string. The ending character can also be the first numeric character greater than or equal to the base.

The behavior of the wcstoul () function is affected by the LC\_CTYPE category of the current locale.

Note: This function is not available when LOCALETYPE(\*CLD) is specified on the compilation command.

The wcstoull() subroutine converts a wide-character string to an unsigned long long integer. The wide-character string is parsed to skip the initial space characters (as determined by the iswspace subroutine). Any non-space character signifies the start of a subject string that may form an unsigned long long int in the radix specified by the base parameter. The subject sequence is defined to be the longest initial substring that is an unsigned long long int of the expected form.

If the value of the *endptr* parameter is not null, then a pointer to the character that ended the scan is stored in *endptr*. If an unsigned long long integer cannot be formed, the value of the *endptr* parameter is set to that of the *nptr* parameter.

If the base parameter is a value between 2 and 36, the subject sequence's expected form is a sequence of letters and digits representing an unsigned long long integer whose radix is specified by the base parameter. This sequence optionally is preceded by a positive (+) or negative (-) sign. Letters from a (or A) to z (or Z) inclusive are ascribed the values 10 to 35; only letters whose ascribed values are less than that of the base parameter are permitted. If the base parameter has a value of 16, the characters 0x or 0X optionally precede the sequence of letters and digits, following the positive (+) or negative (-) sign, if present.

If the value of the base parameter is 0, the string determines the base. Therefore, after an optional leading sign, a leading 0 indicates octal conversion, and a leading 0x or 0X indicates hexadecimal conversion.

The value of errno may be set to EINVAL (endptr is null, no numbers are found, or base is invalid), or **ERANGE** (converted value is outside the range).

### Return Value

The wcstoul() function returns the converted unsigned long integer value. If no conversion could be performed, the wcstoul () function returns 0. If the correct value is outside the range of representable values, The wcstoul () function returns ULONG\_MAX and sets errno to ERANGE. If the string *nptr* points to is empty or does not have the expected form, no conversion is performed, and the value of nptr is stored in the object pointed to by endptr, provided that endptr is not a null pointer.

Upon successful completion, the wcstoull() subroutine returns the converted value. If no conversion could be performed, 0 is returned, and the errno global variable is set to indicate the error. If the correct value is outside the range of representable values, wcstoull() subroutine returns a value of ULONG LONG MAX.

# Example that uses wcstoul()

This example uses the wcstoul() function to convert the string wcs to an unsigned long integer value.

```
#include <stdio.h>
#include <wchar.h>
#define BASE 2
int main(void)
  wchar t *wcs = L"1000e13 camels";
  wchar t *endptr;
  unsigned long int answer;
  answer = wcstoul(wcs, &endptr, BASE);
  printf("The input wide string used: `%ls`\n"
        "The unsigned long int produced: %lu\n"
        "The substring of the input wide string that was not"
        " converted to unsigned long: `%ls`\n", wcs, answer, endptr);
  return 0;
  The output should be similar to:
    The input wide string used: 1000e13 camels
    The unsigned long int produced: 8
    The substring of the input wide string that was not converted to
    unsigned long: e13 camels
  }
```

#### **Related Information**

- "strtod() Convert Character String to Double" on page 376
- "strtol() strtoll() Convert Character String to Long and Long Long Integer" on page 380
- "wcstod() Convert Wide-Character String to Double" on page 455
- "wcstol() wcstoll() Convert Wide Character String to Long and Long Long Integer" on page 458
- "<wchar.h>" on page 17

# wcswcs() — Locate Wide-Character Substring

#### **Format**

```
#include <wcstr.h>
wchar_t *wcswcs(const wchar_t *string1, const wchar_t *string2);
```

Language Level: XPG4

Threadsafe: Yes.

#### Description

The wcswcs() function locates the first occurrence of *string2* in the wide-character string pointed to by *string1*. In the matching process, the wcswcs() function ignores the wchar\_t null character that ends *string2*.

#### Return Value

The wcswcs () function returns a pointer to the located string or NULL if the string is not found. If *string2* points to a string with zero length, wcswcs() returns *string1*.

# Example that uses wcswcs()

This example finds the first occurrence of the wide character string pr in buffer1.

```
#include <stdio.h>
#include <wcstr.h>
#define SIZE 40
int main(void)
 wchar t buffer1[SIZE] = L"computer program";
 wchar t * ptr;
 wchar t * wch = L"pr";
 ptr = wcswcs( buffer1, wch );
 printf( "The first occurrence of %ls in '%ls' is '%ls'\n",
                        wch, buffer1, ptr );
/****** Output should be similar to: *********
The first occurrence of pr in 'computer program' is 'program'
*/
```

#### **Related Information**

- "strchr() Search for Character" on page 342
- "strcspn() Find Offset of First Character Match" on page 348
- "strpbrk() Find Characters in String" on page 367
- "strrchr() Locate Last Occurrence of Character in String" on page 373
- "strspn() —Find Offset of First Non-matching Character" on page 374
- "strstr() Locate Substring" on page 375
- "wcschr() Search for Wide Character" on page 431
- "wcscmp() Compare Wide-Character Strings" on page 433
- "wcscspn() Find Offset of First Wide-Character Match" on page 436
- "wcspbrk() Locate Wide Characters in String" on page 447
- "wcsrchr() Locate Last Occurrence of Wide Character in String" on page 450
- "wcsspn() Find Offset of First Non-matching Wide Character" on page 453
- "<wcstr.h>" on page 17

# wcswidth() — Determine the Display Width of a Wide Character String

#### Format

```
#include <wchar.h>
int wcswidth (const wchar_t *wcs, size_t n);
```

Language Level: XPG4

Threadsafe: Yes.

The wcswidth() function determines the number of printing positions that a graphic representation of n wide characters (or fewer that n wide characters if a null wide character is encountered before n wide characters have been exhausted) in the wide string pointed to by wcs occupies on a display device. The number is independent of its location on the device.

The value of errno may be set to **EINVAL** (non-printing wide character).

#### Return Value

The wcswidth() function either returns:

- 0, if wcs points to a null wide character; or
- the number of printing positions occupied by the wide string pointed to by wcs;
   or
- -1, if any wide character in the wide string pointed to by *wcs* is not a printing wide character.

The behavior of the wcswidth() function is affected by the LC\_CTYPE category. If the program is compiled with a UNICODE LOCALETYPE, the wide character properties are those defined by the LC\_UNI\_CTYPE category of the current locale.

# Example that uses wcswidth()

### **Related Information**

- "wcswidth() Determine the Display Width of a Wide Character String" on page 466
- "<wchar.h>" on page 17

# wcsxfrm() — Transform a Wide-Character String

#### Format

```
#include <wchar.h>
size_t wcsxfrm (wchar_t *wcs1, const wchar_t *wcs2, size_t n);
```

Language Level: XPG4

Threadsafe: Yes.

The wcsxfrm() function transforms the wide-character string pointed to by wcs2 to values which represent character collating weights and places the resulting wide-character string into the array pointed to by wcs1.

Note: This function is not available when LOCALETYPE(\*CLD) is specified on the compilation command. The behavior of this wide-character function is affected by the LC\_COLLATE category of the current locale, unless LOCALETYPE(\*LOCALEUTF) was specified on the compilation command. If LOCALETYPE(\*LOCALEUTF) was specified this function is affected by the LC\_UNI\_COLLATE category of the current locale.

#### Return Value

The wcsxfrm() function returns the length of the transformed wide-character string (not including the ending null wide character code). If the value returned is n or more, the contents of the array pointed to by wcs1 are indeterminate.

If wcsxfrm() is unsuccessful, errno is changed. The value of errno may be set to EINVAL (the wcs1 or wcs2 arguments contain characters which are not available in the current locale).

### Example that uses wcsxfrm()

```
#include <stdio.h>
#include <wchar.h>
int main(void)
  wchar t *wcs;
  wchar t buffer[80];
  int length;
  printf("Type in a string of characters.\n ");
  wcs = fgetws(buffer, 80, stdin);
  length = wcsxfrm(NULL, wcs, 0);
  printf("You would need a %d element array to hold the wide string\n", length);
  printf("\n\n\%S\n\n\ transformed\ according",\ wcs);
  printf(" to this program's locale. \n");
```

# **Related Information**

- "strxfrm() Transform String" on page 384
- "<wchar.h>" on page 17

# wctob() — Convert Wide Character to Byte

# **Format**

```
#include <stdio.h>
#include <wchar.h>
int wctob(wint t wc);
```

Language Level: ANSI

Threadsafe: Yes.

The wctob() function determines whether wc corresponds to a member of the extended character set, whose multibyte character has a length of 1 byte when in the initial shift state. The behavior of the wctob() function is affected by the LC\_CTYPE category of the current locale.

**Note:** This function is not available when LOCALETYPE(\*CLD) is specified on the compilation command.

#### Return Value

I

ı

If c corresponds to a multibyte character with a length of 1 byte, the wctob() function returns the single-byte representation. Otherwise, it returns EOF.

If a conversion error occurs, errno may be set to ECONVERT.

### Example that uses wctob()

This example uses the wctob() function to test if the wide character A is a valid single-byte character.

# Related Information

- "mbtowc() Convert Multibyte Character to a Wide Character" on page 196
- "wctomb() Convert Wide Character to Multibyte Character"
- "wcstombs() Convert Wide-Character String to Multibyte String" on page 460
- "<wchar.h>" on page 17

# wctomb() — Convert Wide Character to Multibyte Character

#### **Format**

```
#include <stdlib.h>
int wctomb(char *string, wchar t character);
```

Language Level: ANSI

Threadsafe: No. Use wcrtomb() instead.

The wctomb() function converts the wchar\_t value of *character* into a multibyte array pointed to by string. If the value of character is 0, the function is left in the initial shift state. At most, the wctomb() function stores MB\_CUR\_MAX characters in string.

The conversion of the wide character is the same as described in wcstombs(). See this function for a Unicode example.

#### Return Value

The wctomb() function returns the length in bytes of the multibyte character. The value -1 is returned if *character* is not a valid multibyte character. If *string* is a NULL pointer, the wctomb() function returns nonzero if shift-dependent encoding is used, or 0 otherwise.

If a conversion error occurs, errno may be set to ECONVERT.

### Example that uses wctomb()

This example converts the wide character c to a multibyte character.

```
#include <stdio.h>
#include <stdlib.h>
#include <wcstr.h>
#define SIZE 40
int main(void)
 static char buffer[ SIZE ];
 wchar t wch = L'c';
 int length;
 length = wctomb( buffer, wch );
 printf( "The number of bytes that comprise the multibyte "
            "character is %i\n", length );
 printf( "And the converted string is \"%s\"\n", buffer );
/****** Output should be similar to: *********
The number of bytes that comprise the multibyte character is 1
And the converted string is "c"
```

# **Related Information**

- "mbtowc() Convert Multibyte Character to a Wide Character" on page 196
- "wcslen() Calculate Length of Wide-Character String" on page 440
- "wcrtomb() Convert a Wide Character to a Multibyte Character (Restartable)" on page 425
- "wcstombs() Convert Wide-Character String to Multibyte String" on page 460
- "wcsrtombs() Convert Wide Character String to Multibyte String (Restartable)" on page 451
- "<stdlib.h>" on page 15

# wctrans() —Get Handle for Character Mapping

#### **Format**

1

```
#include <wctype.h>
wctrans t wctrans(const char *property);
```

# Language Level: ANSI

Threadsafe: Yes.

# Description

The wctrans() function constructs a value with type wctrans\_t. This value describes a mapping between wide characters identified by the string argument *property*. The two strings listed under the towctrans() function description shall be valid in all locales as *property* arguments to the wctrans() function.

#### Return Value

If property identifies a valid mapping of wide characters according to the LC\_CTYPE category of the current locale, the wctrans() function returns a nonzero value that is valid as the second argument to the towctrans() function. Otherwise, it returns 0.

# Example that uses wctrans()

This example translates the lowercase alphabet to uppercase, and back to lowercase.

```
#include <stdio.h>
#include <stdlib.h>
#include <string.h>
#include <wchar.h>
#include <wctype.h>
int main()
  char *alpha = "abcdefghijklmnopqrstuvwxyz";
  char *tocase[2] = {"toupper", "tolower"};
  wchar_t *wcalpha;
  int i, j;
  size_t alphalen;
  alphalen = strlen(alpha)+1;
  wcalpha = (wchar_t *)malloc(sizeof(wchar_t)*alphalen);
  mbstowcs(wcalpha, alpha, 2*alphalen);
  for (i=0; i<2; ++i) {
     printf("Input string: %ls\n", wcalpha);
     for (j=0; j<strlen(alpha); ++j) {</pre>
  wcalpha[j] = (wchar_t)towctrans((wint_t)wcalpha[j], wctrans(tocase[i]));
 printf("Output string: %ls\n", wcalpha);
 printf("\n");
return 0;
/****** Output should be similar to: *********
Input string: abcdefghijklmnopgrstuvwxyz
Output string: ABCDEFGHIJKLMNOPQRSTUVWXYZ
Input string: ABCDEFGHIJKLMNOPQRSTUVWXYZ
Output string: abcdefghijklmnopqrstuvwxyz
```

- "towctrans() Translate Wide Character" on page 396
- "<wctype.h>" on page 17

# wctype() — Get Handle for Character Property Classification

#### **Format**

```
#include <wctype.h>
wctype t wctype(const char *property);
```

Language Level: XPG4

Threadsafe: Yes.

#### Description

The wctype() function is defined for valid property names as defined in the current locale. The property is a string that identifies a generic character class for which locale specific type information is required. The function returns a value of type wctype\_t, which can be used as the second argument to a call of the iswctype() function.

The wctype() function determines values of wctype\_t according to rules of the coded character set that are defined by character type information in the program's locale (category LC\_CTYPE). Values that are returned by the wctype() are valid until a call to setlocale() that changes the category LC\_CTYPE.

# Return Value

The wctype() function returns zero if the given property name is not valid for the current locale (category LC\_CTYPE). Otherwise it returns a value of type wctype\_t that can be used in calls to iswctype().

Example that uses wctype()

```
#include <wchar.h>
#define
          UPPER LIMIT
                         0xFF
      int main(void)
         int
              WC;
                                        UPPER LIMIT; wc++)
         for
               (wc
                     =
                          0;
                               WC <=
            printf("%#4x ",
                               wc);
            printf("%c",
                                                                         : "
                            iswctype(wc,
                                            wctype("print")) ?
                                                                   WC
");
            printf("%s",
                            iswctype(wc,
                                            wctype("alnum")) ?
                                                                   "AN"
");
                                                                   "A"
            printf("%s",
                                            wctype("alpha")) ?
                            iswctype(wc,
");
                                                                   "B"
                                                                         : "
            printf("%s",
                            iswctype(wc,
                                            wctype("blank")) ?
");
            printf("%s",
                                            wctype("cntrl")) ?
                                                                   "C"
                            iswctype(wc,
");
            printf("%s",
                                            wctype("digit")) ?
                                                                   "D"
                            iswctype(wc,
");
            printf("%s",
                                            wctype("graph")) ?
                                                                   "G"
                            iswctype(wc,
");
                                                                         : "
            printf("%s",
                            iswctype(wc,
                                            wctype("lower")) ?
                                                                   "L"
");
                                                                   "PU"
            printf("%s",
                            iswctype(wc,
                                            wctype("punct")) ?
");
                                                                   "S"
            printf("%s",
                            iswctype(wc,
                                            wctype("space")) ?
");
            printf("%s",
                            iswctype(wc,
                                            wctype("print")) ?
                                                                   "PR"
");
                                                                   "U"
            printf("%s",
                                            wctype("upper")) ?
                            iswctype(wc,
");
            printf("%s",
                            iswctype(wc,
                                            wctype("xdigit")) ?
                                                                   пХп
                                                                         : "
");
            putchar('\n');
         return
                  0;
            The
                   output
                            should
                                           similar
            0x1f
            0x20
                                                 S
                                                      PR
            0x21
                                       G
                                                PU
                                                        PR
                                                PU
                                                        PR
            0x22
                                       G
                                                PU
                                                        PR
            0x23
                                       G
                                                ΡU
            0x24
                    $
                                       G
                                                        PR
            0x25
                                       G
                                                PU
                                                        PR
            0x26
                                       G
                                                PU
                                                        PR
                                                        PR
            0x27
                                       G
                                                PU
            0x28
                                       G
                                                ΡU
                                                        PR
                                                PU
                                                        PR
            0x29
                                       G
            0x2a
                                        G
                                                ΡU
                                                        PR
            0x2b
                                        G
                                                PU
                                                        PR
            0x2c
                                        G
                                                 PU
                                                         PR
                                       G
                                                        PR
            0x2d
                                                PU
            0x2e
                                        G
                                                         PR
            0x2f
                                                 PU
                                                         PR
                                           G
                    0
                        AN
                                      D
                                                          PR
                                                                   Χ
            0x30
            0x31
                    1
                        AN
                                      D
                                           G
                                                          PR
                                                                   Χ
                    2
                                            G
                                                                   Χ
            0x32
                        ΑN
                                      D
            0x33
                    3
                        AN
                                       D
                                            G
                                                          PR
                                                                   Χ
            0x34
                    4
                        ΑN
                                       D
                                            G
                                                          PR
                                                                   χ
                                                          PR
                                                                   χ
            0x35
                                            G
                        AN
                                       D
      }
```

- "<wchar.h>" on page 17
- "<wctype.h>" on page 17

# wcwidth() — Determine the Display Width of a Wide Character

#### **Format**

```
#include <wchar.h>
int wcwidth (const wint_t wc);
```

Language Level: XPG4

Threadsafe: Yes.

# Description

The wcwidth() function determines the number of printing positions that a graphic representation of *wc* occupies on a display device. Each of the printing wide characters occupies its own number of printing positions on a display device. The number is independent of its location on the device.

The value of errno may be set to **EINVAL** (non-printing wide character).

**Note:** This function is not available when LOCALETYPE(\*CLD) is specified on the compilation command.

#### Return Value

1

| |

The wcwidth() function either returns:

- 0, if wc is a null wide character; or
- the number of printing position occupied by wc; or
- -1, if wc is not a printing wide character.

The behavior of the wcwidth() function is affected by the LC\_CTYPE category of the current locale. If the program is compiled with a UNICODE LOCALETYPE, the wide character properties are those defined by the LC\_UNI\_CTYPE category of the current locale.

### Example that uses wcwidth()

- "wcswidth() Determine the Display Width of a Wide Character String" on page 466
- "<wchar.h>" on page 17

# wfopen() —Open Files

#### **Format**

```
#include <ifs.h>
FILE * wfopen(const wchar t *filename,const wchar t *mode);
```

Language Level: ILE C Extension

Threadsafe: Yes

# Description

The wfopen() function works like the fopen() function, except:

- wfopen() accepts file name and mode as wide characters.
- wfopen() assumes CCSID 13488 if neither CCSID nor codepage keyword is specified.

Note: This function is available only when SYSIFCOPT(\*IFSIO) and LOCALETYPE(\*LOCALE) or LOCALETYPE(\*LOCALEUCS2) are specified on the compilation command.

# wmemchr() —Locate Wide Character in Wide-Character Buffer

#### **Format**

```
#include <wchar.h>
wchar_t *wmemchr(const wchar_t *s, wchar_t c, size_t n);
```

Language Level: ANSI

Threadsafe: Yes.

#### Description

The wmemchr() function locates the first occurrence of c in the initial n wide characters of the object pointed to by s. If n has the value 0, the wmemchr() function finds no occurrence of *c*, and returns a NULL pointer.

#### Return Value

The wmemchr() function returns a pointer to the located wide character, or a NULL pointer if the wide character does not occur in the object.

#### Example that uses wmemchr()

This example finds the first occurrence of 'A' in the wide-character string.

```
#include <stdio.h>
#include <wchar.h>

main()
{
    wchar_t *in = L"1234ABCD";
    wchar_t *ptr;
    wchar_t fnd = L'A';

    printf("\nEXPECTED: ABCD");
    ptr = wmemchr(in, L'A', 6);
    if (ptr == NULL)
        printf("\n** ERROR ** ptr is NULL, char L'A' not found\n");
    else
        printf("\nRECEIVED: %ls \n", ptr);
}
```

- "memchr() Search Buffer" on page 197
- "strchr() Search for Character" on page 342
- "wcschr() Search for Wide Character" on page 431
- "wmemcmp() —Compare Wide-Character Buffers"
- "wmemcpy() —Copy Wide-Character Buffer" on page 478
- "wmemmove() Copy Wide-Character Buffer" on page 479
- "wmemset() Set Wide Character Buffer to a Value" on page 480
- "<wchar.h>" on page 17

# wmemcmp() —Compare Wide-Character Buffers

#### **Format**

```
#include <wchar.h>
int wmemcmp(const wchar_t *s1, const wchar_t *s2, size_t n);
```

#### Language Level: ANSI

Threadsafe: Yes.

# Description

The wmemcmp() function compares the first n wide characters of the object pointed to by s1 to the first n wide characters of the object pointed to by s2. If n has the value 0, the wmemcmp() function returns 0.

### Return Value

The wmemcmp() function returns a value according to the relationship between the two strings, s1 and s2:

Integer Value	Meaning
Less than 0	s1 less than s2
0	s1 equal to s2
Greater than 0	s1 greater than s2

### Example that uses wmemcmp()

This example compares the wide-character string in to out using the wmemcmp() function.

```
#include <wchar.h>
#include <stdio.h>
#include <locale.h>
main()
  int rc;
  wchar t * in = L"12345678";
  wchar t *out = L"12AAAAAB";
  setlocale(LC ALL, "POSIX");
  printf("\nGREATER is the expected result");
  rc = wmemcmp(in, out, 3);
  if (rc == 0)
     printf("\nArrays are EQUAL %ls %ls \n", in, out);
  else
  if (rc > 0)
     printf("\nArray %ls GREATER than %ls \n", in, out);
  else
     printf("\nArray %ls LESS than %ls \n", in, out);
   /**********************
     The output should be:
     GREATER is the expected result
     Array 12345678 GREATER than 12AAAAAB
   ***********************************
```

### Related Information

- "memcmp() Compare Buffers" on page 198
- "strcmp() Compare Strings" on page 343
- "wcscmp() Compare Wide-Character Strings" on page 433
- "wcsncmp() Compare Wide-Character Strings" on page 443
- "wmemchr() —Locate Wide Character in Wide-Character Buffer" on page 476
- "wmemcpy() —Copy Wide-Character Buffer"
- "wmemmove() Copy Wide-Character Buffer" on page 479
- "wmemset() Set Wide Character Buffer to a Value" on page 480
- "<wchar.h>" on page 17

# wmemcpy() —Copy Wide-Character Buffer

```
Format
```

```
#include <wchar.h>
wchar_t *wmemcpy(wchar_t *s1, const wchar_t *s2, size_t n);
```

Language Level: ANSI

Threadsafe: Yes.

The wmemcpy() function copies n wide characters from the object pointed to by s2 to the object pointed to by s1. If s1 and s2 overlap, the result of the copy is unpredictable. If n has the value 0, the wmemcpy() function copies 0 wide characters.

#### Return Value

The wmemcpy() function returns the value of s1.

### Example that uses wmemcpy()

This example copies the first four characters from out to in. In the expected output, the first four characters in both strings will be "ABCD".

```
#include <wchar.h>
#include <stdio.h>

main()
{
    wchar_t *in = L"12345678";
    wchar_t *out = L"ABCDEFGH";
    wchar_t *ptr;

    printf("\nExpected result: First 4 chars of in change");
    printf(" and are the same as first 4 chars of out");
    ptr = wmemcpy(in, out, 4);
    if (ptr == in)
        printf("\nArray in %ls array out %ls \n", in, out);
    else
    {
    printf("\n*** ERROR ***");
    printf(" returned pointer wrong");
    }
}
```

#### Related Information

- "memcpy() Copy Bytes" on page 199
- "strcpy() Copy Strings" on page 347
- "strncpy() Copy Strings" on page 364
- "wcscpy() Copy Wide-Character Strings" on page 435
- "wcsncpy() Copy Wide-Character Strings" on page 445
- "wmemchr() —Locate Wide Character in Wide-Character Buffer" on page 476
- "wmemcmp() —Compare Wide-Character Buffers" on page 477
- "wmemmove() Copy Wide-Character Buffer"
- "wmemset() Set Wide Character Buffer to a Value" on page 480
- "<wchar.h>" on page 17

# wmemmove() — Copy Wide-Character Buffer

#### **Format**

```
#include <wchar.h>
wchar_t *wmemmove(wchar_t *s1, const wchar_t *s2, size_t n);
```

Language Level: ANSI

Threadsafe: Yes.

# Description

The wmemmove() function copies n wide characters from the object pointed to by s2 to the object pointed to by s1. Copying takes place as if the n wide characters from the object pointed to by s2 are first copied into a temporary array, of n wide characters, that does not overlap the objects pointed to by s1 or s2. Then, the wmemmove() function copies the n wide characters from the temporary array into the object pointed to by s1. If n has the value 0, the wmemmove() function copies 0 wide characters.

#### Return Value

The wmemmove() function returns the value of s1.

### Example that uses wmemmove()

This example copies the first five characters in a string to overlay the last five characters in the same string. Since the string is only nine characters long, the source and target overlap.

#### **Related Information**

- "memmove() Copy Bytes" on page 202
- "wmemchr() —Locate Wide Character in Wide-Character Buffer" on page 476
- "wmemcpy() —Copy Wide-Character Buffer" on page 478
- "wmemcmp() —Compare Wide-Character Buffers" on page 477
- "wmemset() Set Wide Character Buffer to a Value"
- "<wchar.h>" on page 17

# wmemset() — Set Wide Character Buffer to a Value

```
Format
```

```
#include <wchar.h>
wchar_t *wmemset(wchar_t *s, wchar_t c, size_t n);
```

Language Level: ANSI

Threadsafe: Yes.

# Description

The wmemset() function copies the value of c into each of the first n wide characters of the object pointed to by s. If n has the value 0, the wmemset() function copies 0 wide characters.

#### Return Value

The wmemset() function returns the value of s.

# Example that uses wmemset()

This example sets the first 6 wide characters to the wide character 'A'.

```
#include <wchar.h>
#include <stdio.h>

void main()
{
    wchar_t *in = L"1234ABCD";
    wchar_t *ptr;

    printf("\nEXPECTED: AAAAAACD");
    ptr = wmemset(in, L'A', 6);
    if (ptr == in)
        printf("\nResults returned - %ls \n", ptr);
    else
        {
            printf("\n** ERROR ** wrong pointer returned\n");
        }
}
```

# **Related Information**

- "memset() Set Bytes to Value" on page 203
- "wmemchr() —Locate Wide Character in Wide-Character Buffer" on page 476
- "wmemcpy() —Copy Wide-Character Buffer" on page 478
- "wmemcmp() —Compare Wide-Character Buffers" on page 477
- "wmemmove() Copy Wide-Character Buffer" on page 479
- "<wchar.h>" on page 17

# wprintf() — Format Data as Wide Characters and Print

# Format

ı

```
#include <stdio.h>
int wprintf(const wchar_t *format,...);
```

# Language Level: ANSI

Threadsafe: Yes.

# Description

```
A wprintf(format, \dots) is equivalent to fwprintf(stdout, format, \dots).
```

**Note:** This function is available when SYSIFCOPT(\*IFSIO) is specified on the compilation command, and LOCALETYPE(\*CLD) is **not** specified on the compilation command.

#### Return Value

The wprintf() function returns the number of wide characters transmitted. If an output error occurred, the wprintf() function returns a negative value.

### Example that uses wprintf()

This example prints the wide character a. Date and time may be formatted according to your locale's representation. The output goes to stdout.

```
#include <wchar.h>
#include <stdarg.h>
#include <locale.h>
int main(void)
  setlocale(LC ALL, "POSIX");
  wprintf (L"%c\n", L'a');
  return(0);
/* A long 'a' is written to stdout */
```

#### **Related Information**

- "printf() Print Formatted Characters" on page 211
- "btowc() Convert Single Byte to Wide Character" on page 55
- "mbrtowc() Convert a Multibyte Character to a Wide Character (Restartable)" on page 186
- "vfwprintf() Format Argument Data as Wide Characters and Write to a Stream" on page 407
- "fwprintf() Format Data as Wide Characters and Write to a Stream" on page
- "vswprintf() Format and Write Wide Characters to Buffer" on page 418
- "<wchar.h>" on page 17

# wscanf() — Read Data Using Wide-Character Format String

#### Format

```
#include <stdio.h>
int wscanf(const wchar_t *format,...);
```

Language Level: ANSI

Threadsafe: Yes.

# Description

The wscanf() function is equivalent to the fwscanf() function with the argument stdin interposed before the arguments of the wscanf() function.

Note: This function is available when SYSIFCOPT(\*IFSIO) is specified on the compilation command, and LOCALETYPE(\*CLD) is not specified on the compilation command.

#### Return Value

If an input failure occurs before any conversion, the wscanf() function returns the value of the macro EOF.

Otherwise, the wscanf() function returns the number of input items assigned. It can be fewer than provided for, or even zero, in the event of an early matching failure.

# Example that uses wscanf()

This example scans various types of data.

```
#include <stdio.h>
#include <wchar.h>
int main(void)
  int i;
  float fp;
  char c,s[81];
  printf("Enter an integer, a real number, a character and a string : \n"); if (wscanf(L"%d %f %c %s", &i, &fp,&c, s) != 4)
     printf("Some fields were not assigned\n");
  else {
     printf("integer = %d\n", i);
     printf("real number = %f\n", fp);
     printf("character = %c\n", c);
     printf("string = %s\n", s);
  return 0;
  /************************
     The output should be similar to:
     Enter an integer, a real number, a character and a string :
     12 2.5 a yes
     integer = 12
     real number = 2.500000
     character = a
     string = yes
  }
```

#### **Related Information**

- "fscanf() Read Formatted Data" on page 123
- "fwprintf() Format Data as Wide Characters and Write to a Stream" on page 133
- "fwscanf() Read Data from Stream Using Wide Character" on page 137
- "scanf() Read Data" on page 313
- "sscanf() Read Data" on page 339
- "swprintf() Format and Write Wide Characters to Buffer" on page 385
- "swscanf() Read Wide Character Data" on page 387
- "vfscanf() Read Formatted Data" on page 406
- "vfwscanf() Read Formatted Wide Character Data" on page 409
- "vscanf() Read Formatted Data" on page 412
- "vsscanf() Read Formatted Data" on page 416
- "vswscanf() Read Formatted Wide Character Data" on page 420
- "vwscanf() Read Formatted Wide Character Data" on page 423

1

1

- "wprintf() Format Data as Wide Characters and Print" on page 481
- "<wchar.h>" on page 17

# **Chapter 3. Run-Time Considerations**

This chapter provides information on:

- Exception and condition management
- Interlanguage data type compatibility
- CCSID (Coded Character Set Identifier) source file conversion

# errno Macros

The following table lists which error macros the ILE C library functions can set.

Table 12. errno Macros

Error Macro	Description	Set by Function	
EBADDATA	The message data is not valid. perror, strerror		
EBADF	The catalog descriptor is not valid.  catclose, catgets, clearerr, fgetc, fgetpos, fgets, filen freopen, fseek, fsetpos, grewind		
EBADKEYLN	The key length specified is not valid.	_Rreadk, _Rlocate	
EBADMODE	The file mode specified is not valid.	fopen, freopen, _Ropen	
EBADNAME	Bad file name specified.	fopen, freopen, _Ropen	
EBADPOS	The position specified is not valid.	fsetpos	
EBADSEEK	Bad offset for a seek fgetpos, fseek operation.		
EBUSY	The record or file is in use.	perror, strerror	
ECONVERT	Conversion error.	wcstomb, wcswidth	
EDOM	Domain error in math function.	acos, asin, atan2, cos, exp, fmod, gamma, hypot, j0, j1, jn, y0, y1, yn, log, log10, pow, sin, strtol, strtoul, sqrt, tan	
EGETANDPUT	An illegal read operation occurred after a write operation.	fgetc, fread, getc, getchar	
EILSEQ	The character sequence does not form a valid multibyte character.	fgetwc, fgetws, getwc, mblen,mbrlen, mbrtowc, mbsrtowcs, mbstowcs, mbtowc, printf, scanf, ungetwc, wcrtomb, wcsrtombs, wcstombs, wctomb, wcswidth, wcwidth	
EINVAL	The signal is not valid.  printf, scanf, signal, sw swscanf, wcstol, wcstol wcstoul, wcstoull		

Table 12. errno Macros (continued)

Error Macro Description		Set by Function	
EIO	Consecutive calls of I/O occurred.	I/O	
EIOERROR	A non-recoverable I/O error occurred.	All I/O functions	
EIORECERR	A recoverable I/O error occurred.	All I/O functions	
ENODEV	Operation attempted on a wrong device.	fgetpos, fsetpos, fseek, ftell, rewind	
ENOENT	File or library is not found.	perror, strerror	
ENOPOS	No record at specified position.	fsetpos	
ENOREC	Record not found.	fread, perror, strerror	
ENOTDLT	File is not opened for delete operations.	_Rdelete	
ENOTOPEN	File is not opened.	clearerr, fclose, fflush, fgetpos, fopen, freopen, fseek, ftell, setbuf, setvbuf, _Ropen, _Rclose	
ENOTREAD	File is not opened for read operations.	fgetc, fread, ungetc, _Rreadd, _Rreadf, _Rreadindv, _Rreadk, _Rreadl, _Rreadn, _Rreadnc, _Rreadp, _Rreads, _Rlocate	
ENOTUPD	File is not opened for update operations.	_Rrlslck, _Rupdate	
ENOTWRITE	File is not opened for write operations.	fputc, fwrite, _Rwrite, _Rwrited, _Rwriterd	
ENUMMBRS	More than 1 member.	ftell	
ENUMRECS	Too many records.	ftell	
EPAD	Padding occurred on a write operation.	fwrite	
EPERM	Insufficient authorization for access.	perror, strerror	
EPUTANDGET	An illegal write operation occurred after a read operation. fputc, fwrite, fputs, putchar		
ERANGE	Range error in math function.  cos, cosh, gamma, exp, jn, y0, y1, yn, log, log10 ldexp, pow, sin, sinh, st strtol, strtoul, tan, westowestoll, westoul, westoul westod		
ERECIO	File is opened for record I/O, so character-at-a-time processing functions cannot be used.  fgetc, fgetpos, fputc, free fseek, fsetpos, ftell		
ESTDERR	stderr cannot be opened.	feof, ferror, fgetpos, fputc, fseek, fsetpos, ftell, fwrite	

Table 12. errno Macros (continued)

Error Macro	Description Set by Function	
ESTDIN	stdin cannot be opened.	fgetc, fgetpos, fread, fseek, fsetpos, ftell
ESTDOUT	stdout cannot be opened.	fgetpos, fputc, fseek, fsetpos, ftell, fwrite
ETRUNC	Truncation occurred on I/O operation.	Any I/O function that reads or writes a record sets errno to ETRUNC.

# errno Values for Integrated File System Enabled C Stream I/O

The following table describes the possible settings when using integrated file system enabled stream I/O.

Table 13. errno Values for IFS Enabled C Stream I/O

C Stream Function	Possible errno Values	
clearerr	EBADF	
fclose	EAGAIN, EBADF, EIO, ESCANFAILURE, EUNKNOWN	
feof	EBADF	
ferror	EBADF	
fflush	EACCES, EAGAIN, EBADF, EBUSY, EDAMAGE, EFAULT, EFBIG, EINVAL, EIO, ENOMEM, ENOSPC, ETRUNC, EUNKNOWN, EPUTANDGET, ENOTWRITE, EPAD	
fgetc	EBADF, EACCES, EAGAIN, EBUSY, EDAMAGE, EFAULT, EINVAL, EIO, ENOMEM, EUKNOWN, EGETANDPUT, EDOM, ENOTREAD,	
fgetpos	EACCESS, EAGAIN, EBADF, EBUSY, EDAMAGE, EFAULT, EINVAL, EIO, ENOSYSRSC, EUNATCH, EUNKNOWN	
fgets	EBADF, EACCES, EAGAIN, EBUSY, EDAMAGE, EFAULT, EINVAL, EIO, ENOMEM, EUKNOWN, EGETANDPUT, EDOM, ENOTREAD	
fgetwc	EBADF, EILSEQ	
fgetws	EBADF, EILSEQ	
fopen	EAGAIN, EBADNAME, EBADF, ECONVERT, EDAMAGE, EEXITS, EFAULT, EINVAL, EIO, EISDIR, ELOOP, ENOENT, ENOMEM, ENOSPC, ENOSYS, ENOSYSRSC, ENOTDIR, ESCANFAILURE	
fprintf	EACCES, EAGAIN, EBADF, EBUSY, EDAMAGE, EFAULT, EFBIG, EINVAL, EIO, ENOMEM, ENOSPC, ETRUNC, EUNKNOWN, EPUTANDGET, ENOTWRITE, EPAD	
fputc	EACCES, EAGAIN, EBADF, EBUSY, EDAMAGE, EFAULT, EFBIG, EINVAL, EIO, ENOMEM, ENOSPC, ETRUNC, EUNKNOWN, EPUTANDGET, ENOTWRITE, EPAD	
fputs	EACCES, EAGAIN, EBADF, EBUSY, EDAMAGE, EFAULT, EFBIG, EINVAL, EIO, ENOMEM, ENOSPC, ETRUNC, EUNKNOWN, EPUTANDGET, ENOTWRITE, EPAD	
fread	EBADF, EACCES, EAGAIN, EBUSY, EDAMAGE, EFAULT, EINVAL, EIO, ENOMEM, EUKNOWN, EGETANDPUT, EDOM, ENOTREAD	

487

Table 13. errno Values for IFS Enabled C Stream I/O (continued)

C Stream Function	Possible errno Values	
freopen	EACCES, EAGAIN, EBADNAME, EBADF, EBUSY, ECONVERT, EDAMAGE, EEXITS, EFAULT, EINVAL, EIO, EISDIR, ELOOP, EMFILE, ENAMETOOLONG, ENFILE, ENOENT, ENOMEM, ENOSPC, ENOSYS, ENOSYSRSC, ENOTDIR	
fscanf	EBADF, EACCES, EAGAIN, EBUSY, EDAMAGE, EFAULT, EINVAL, EIO, ENOMEM, EUKNOWN, EGETANDPUT, EDOM, ENOTREAD	
fseek	EACCES, EAGAIN, EBADF, EBUSY, EDAMAGE, EINVAL, EIO, ENOENT, ENOSPC, ENOSYSRSC, ESPIPE, EUNKNOWN, EFAULT, EPERM, EUNATCH, EUNKNOWN	
fsetpos	EACCES, EAGAIN, ABADF, EBUSY, EDAMAGE, EINVAL, EIO, ENOENT, ENOSPC, ENOSYSRSC, ESPIPE, EUNKNOWN, EFAULT, EPERM, EUNATCH, EUNKNOWN	
ftell	EACCESS, EAGAIN, EBADF, EBUSY, EDAMAGE, EFAULT, EINVAL, EIO, ENOSYSRSC, EUNATCH, EUNKNOWN	
fwrite	EACCESS, EAGAIN, EBADF, EBUSY, EDAMAGE, EFAULT, EINVAL, EIO, ENOSYSRSC, EUNATCH, EUNKNOWN	
getc	EBADF, EACCES, EAGAIN, EBUSY, EDAMAGE, EFAULT, EINVAL, EIO, ENOMEM, EUKNOWN, EGETANDPUT, EDOM, ENOTREAD	
getchar	EBADF, EACCES, EAGAIN, EBUSY, EDAMAGE, EFAULT, EINVAL, EIO, ENOMEM, EUKNOWN, EGETANDPUT, EDOM, ENOTREAD	
gets	EBADF, EACCES, EAGAIN, EBUSY, EDAMAGE, EFAULT, EINVAL, EIO, ENOMEM, EUKNOWN, EGETANDPUT, EDOM, ENOTREAD	
getwc	EBADF, EILSEQ	
perror	EBADF	
printf	EACCES, EAGAIN, EBADF, EBUSY, EDAMAGE, EFAULT, EFBIG, EILSEQ, EINVAL, EIO, ENOMEM, ENOSPC, ETRUNC, EUNKNOWN, EPUTANDGET, ENOTWRITE, EPAD	
putc	EACCES, EAGAIN, EBADF, EBUSY, EDAMAGE, EFAULT, EFBIG, EINVAL, EIO, ENOMEM, ENOSPC, ETRUNC, EUNKNOWN, EPUTANDGET, ENOTWRITE, EPAD	
putchar	EACCES, EAGAIN, EBADF, EBUSY, EDAMAGE, EFAULT, EFBIG, EINVAL, EIO, ENOMEM, ENOSPC, ETRUNC, EUNKNOWN, EPUTANDGET, ENOTWRITE, EPAD	
puts	EACCES, EAGAIN, EBADF, EBUSY, EDAMAGE, EFAULT, EFBIG, EINVAL, EIO, ENOMEM, ENOSPC, ETRUNC, EUNKNOWN, EPUTANDGET, ENOTWRITE, EPAD	
remove	EACCES, EAGAIN, EBADNAME, EBADF, EBUSY, ECONVERT, EDAMAGE, EEXITS, EFAULT, EINVAL, EIO, EISDIR, ELOOP, ENAMETOOLONG, ENOENT, ENOMEM, ENOSPC, ENOTDIR, EPERM, EROOBJ, EUNKNOWN, EXDEV	
rename	EACCES, EAGAIN, EBADNAME, EBUSY, ECONVERT, EDAMAGE, EEXIST, EFAULT, EINVAL, EIO, EISDIR, ELOOP, ENAMETOOLONG, ENOTEMPTY, ENOENT, ENOMEM, ENOSPC, ENOTDIR, EMLINK, EPERM, EUNKNOWN, EXDEV	
rewind	EACCES, EAGAIN, EBADF, EBUSY, EDAMAGE, EINVAL, EIO, ENOENT, ENOSPC, ENOSYSRSC, ESPIPE, EUNKNOWN, EFAULT, EPERM, EUNATCH, EUNKNOWN	

Table 13. errno Values for IFS Enabled C Stream I/O (continued)

C Stream Function	Possible errno Values	
scanf	EBADF, EACCES, EAGAIN, EBUSY, EDAMAGE, EFAULT, EILSEQ, EINVAL, EIO, ENOMEM, EUKNOWN, EGETANDPUT, EDOM, ENOTREAD	
setbuf	EBADF, EINVAL, EIO	
setvbuf	EBADF, EINVAL, EIO	
tmpfile	EACCES, EAGAIN, EBADNAME, EBADF, EBUSY, ECONVERT, EDAMAGE, EEXITS, EFAULT, EINVAL, EIO, EISDIR, ELOOP, EMFILE, ENAMETOOLONG, ENFILE, ENOENT, ENOMEM, ENOSPC, ENOSYS, ENOSYSRSC, ENOTDIR, EPERM, EROOBJ, EUNKNOW N, EXDEV	
tmpnam	EACCESS, EAGAIN, EBADF, EBUSY, EDAMAGE, EFAULT, EINVAL, EIO, ENOENT, ENOSYSRSC, EUNATCH, EUNKNOWN	
ungetc	EBADF, EIO	
ungetwc	EBADF, EILSEQ	
vfprintf	EACCES, EAGAIN, EBADF, EBUSY, EDAMAGE, EFAULT, EFBIG, EINVAL, EIO, ENOMEM, ENOSPC, ETRUNC, EUNKNOWN, EPUTANDGET, ENOTWRITE, EPAD	
vprintf	EACCES, EAGAIN, EBADF, EBUSY, EDAMAGE, EFAULT, EFBIG, EINVAL, EIO, ENOMEM, ENOSPC, ETRUNC, EUNKNOWN, EPUTANDGET, ENOTWRITE, EPAD	

# Record Input and Output Error Macro to Exception Mapping

The following table describes what occurs if the signal SIGIO is raised. Only \*ESCAPE, \*NOTIFY, and \*STATUS messages are monitored.

Table 14. Record Input and Output Error Macro to Exception Mapping

Description	Messages (_EXCP_MSGID)	errno setting
*STATUS and *NOTIFY	CPF4001 to CPF40FF, CPF4401 to CPF44FF, CPF4901 to CPF49FF, CPF5004	errno is not set, a default reply is returned to the operating system.
Recoverable I/O error	CPF4701 to CPF47FF, CPF4801 to CPF48FF, CPF5001 to CPF5003, CPF5005 to CPF50FF,	EIORECERR
Non-recoverable I/O error <sup>2</sup>	CPF4101 to CPF41FF, CPF4201 to CPF42FF, CPF4301 to CPF43FF, CPF4501 to CPF45FF, CPF4601 to CPF46FF, CPF5101 to CPF51FF, CPF5201 to CPF52FF, CPF5301 to CPF53FF, CPF5401 to CPF54FF, CPF5501 to CPF55FF, CPF5601 to CPF56FF	EIOERROR
Truncation occurred at I/O operation	C2M3003	ETRUNC
File is not opened	C2M3004	ENOTOPEN

Table 14. Record Input and Output Error Macro to Exception Mapping (continued)

Description	Messages (_EXCP_MSGID)	errno setting
File is not opened for read operations	C2M3005	ENOTREAD
File is not opened for write operations	C2M3009	ENOTWRITE
Bad file name specified	C2M3014	EBADNAME
The file mode specified is not valid	C2M3015	EBADMODE
File is not opened for update operations	C2M3041	ENOTUPD
File is not opened for delete operations	C2M3042	ENOTDLT
The key length specified is not valid	C2M3044	EBADKEYLN
A non-recoverable I/O error occurred	C2M3101	EIOERROR
A recoverable I/O error occurred	C2M3102	EIORECERR

#### Note:

- <sup>1</sup> The error is percolated to the user, therefore the user's direct monitor handlers, ILE C condition handlers and signal handler may get control. The initial setting for SIGIO is SIG\_IGN.
- <sup>2</sup> The type of device determines whether the error is recoverable or not recoverable. The following IBM<sup>®</sup> publications contain information about recoverable and non-recoverable system exceptions for each specific file type:
  - ICF Programming
  - ADTS/400: Advanced Printer Function
  - Application Display Programming
  - Database Programming

# **Signal Handling Action Definitions**

The following table shows the initial state of the C signal values and their handling action definitions when SYSIFCOPT(\*NOASYNCSIGNAL) is specified on the compilation command. SIG\_DFL always percolates the condition to the handler. Resume indicates the exception is handled, and the application continues.

Table 15. Handling Action Definitions for Signal Values

Signal Value	Initial State	SIG_DFL	SIG_IGN	Return from Handler
SIGABRT <sup>1</sup>	SIG_DFL	Percolate	Ignore	Resume
SIGALL <sup>2</sup>	SIG_DFL	Percolate	Ignore	Resume
SIGFPE	SIG_DFL	Percolate	Ignore <sup>3</sup>	Resume <sup>4</sup>
SIGILL	SIG_DFL	Percolate	Ignore <sup>3</sup>	Resume <sup>4</sup>
SIGINT	SIG_DFL	Percolate	Ignore	Resume
SIGIO	SIG_IGN	Percolate	Ignore	Resume
SIGOTHER	SIG_DFL	Percolate	Ignore <sup>3</sup>	Resume <sup>4</sup>

Table 15. Handling Action Definitions for Signal Values (continued)

Signal Value	Initial State	SIG_DFL	SIG_IGN	Return from Handler
SIGSEGV	SIG_DFL	Percolate	Ignore <sup>3</sup>	Resume <sup>4</sup>
SIGTERM	SIG_DFL	Percolate	Ignore	Resume
SIGUSR1	SIG_DFL	Percolate	Ignore	Resume
SIGUSR2	SIG_DFL	Percolate	Ignore	Resume

# Note:

- ¹ Can only be signaled by the raise() function or the abort() function
- ullet 2 SIGALL cannot be signaled by the raise() function.
- <sup>3</sup> If the value of the signal is SIGFPE, SIGILL or SIGSEGV the behavior is undefined.
- 4 If the signal is hardware-generated, then the behavior undefined.

The following table shows the initial state of the C signal values and their handling action definitions with SYSIFCOPT(\*ASYNCSIGNAL) is specified on the compilation command.

Table 16. Default Actions for Signal Values

Value	Default Action	Meaning
SIGABRT	2	Abnormal termination.
SIGFPE	2	Arithmetic exceptions that are not masked, such as overflow, division by zero, and incorrect operation.
SIGILL	2	Detection of an incorrect function image.
SIGINT	2	Interactive attention.
SIGSEGV	2	Incorrect access to storage.
SIGTERM	2	Termination request sent to the program.
SIGUSR1	2	Intended for use by user applications.
SIGUSR2	2	Intended for use by user applications.
SIGALRM	2	A timeout signal that is sent by alarm().
SIGHUP	2	A controlling terminal is hung up, or the controlling process ended.
SIGKILL	1	A termination signal that cannot be caught or ignored.
SIGPIPE	3	A write to a pipe that is not being read.
SIGQUIT	2	A quit signal for a terminal.
SIGCHLD	3	An ended or stopped child process. SIGCLD is an alias name for this signal.
SIGCONT	5	If stopped, continue.
SIGSTOP	4	A stop signal that cannot be caught or ignored.
SIGTSTP	4	A stop signal for a terminal.
SIGTTIN	4	A background process attempted to read from a controlling terminal.
SIGTTOU	4	A background process attempted to write to a controlling terminal.
SIGIO	3	Completion of input or output.

Table 16. Default Actions for Signal Values (continued)

SIGURG	3	High bandwidth data is available at a socket.
SIGPOLL	2	Pollable event.
SIGBUS	2	Specification exception.
SIGPRE	2	Programming exception.
SIGSYS	2	Bad system call.
SIGTRAP	2	Trace or breakpoint trap.
SIGPROF	2	Profiling timer expired.
SIGVTALRM	2	Virtual timer expired.
SIGXCPU	2	Processor time limit exceeded.
SIGXFSZ	2	File size limit exceeded.
SIGDANGER	2	System crash is imminent.
SIGPCANCEL	2	Thread termination signal that cannot be caught or ignored.

#### **Default Actions:**

- 1 End the process immediately
- 2 End the request.
- 3 Ignore the signal.
- 4 Stop the process.
- Continue the process if it is currently stopped. Otherwise, ignore the signal.

# Signal to iSeries Exception Mapping

The following table shows the system exception messages that are mapped to a signal. All \*ESCAPE exception messages are mapped to signals. The \*STATUS and \*NOTIFY messages that map to SIGIO as defined in Table 14 on page 489 are mapped to signals.

Table 17. Signal to iSeries Exception Mapping

Signal	Message
SIGABRT	C2M1601
SIGALL	C2M1610 (if explicitly raised)
SIGFPE	C2M1602, MCH1201 to MCH1204, MCH1206 to MCH1215, MCH1221 to MCH1224, MCH1838 to MCH1839
SIGILL	C2M1603, MCH0401, MCH1002, MCH1004, MCH1205, MCH1216 to MCH1219, MCH1801 to MCH1802, MCH1807 to MCH1808, MCH1819 to MCH1820, MCH1824 to MCH1825, MCH1832, MCH1837, MCH1852, MCH1854 to MCH1857, MCH1867, MCH2003 to MCH2004, MCH2202, MCH2602, MCH2604, MCH2808, MCH2810 to MCH2811, MCH3201 to MCH3203, MCH4201 to MCH4211, MCH4213, MCH4296 to MCH4298, MCH4401 to MCH4403, MCH4406 to MCH4408, MCH4421, MCH4427 to MCH4428, MCH4801, MCH4804 to MCH4805, MCH5001 to MCH5003, MCH5401 to MCH5402, MCH5601, MCH6001 to MCH6002, MCH6201, MCH6208, MCH6216, MCH6220, MCH6403, MCH6601 to MCH6602, MCH6609 to MCH6612
SIGINT	C2M1604

Table 17. Signal to iSeries Exception Mapping (continued)

Signal	Message
SIGIO	C2M1609, See Table 14 on page 489 for the exception mappings.
SIGOTHER	C2M1611 (if explicitly raised)
SIGSEGV	C2M1605, MCH0201, MCH0601 to MCH0606, MCH0801 to MCH0803, MCH1001, MCH1003, MCH1005 to MCH1006, MCH1220, MCH1401 to MCH1402, MCH1602, MCH1604 to MCH1605, MCH1668, MCH1803 to MCH1806, MCH1809 to MCH1811, MCH1813 to MCH1815, MCH1821 to MCH1823, MCH1826 to MCH1829, MCH1833, MCH1836, MCH1848, MCH1850, MCH1851, MCH1864 to MCH1866, MCH1898, MCH2001 to MCH2002, MCH2005 to MCH2006, MCH2201, MCH2203 to MCH2205, MCH2401, MCH2601, MCH2603, MCH2605, MCH2801 to MCH2804, MCH2806 to MCH2809, MCH3001, MCH3401 to MCH3408, MCH3410, MCH3601 to MCH3602, MCH3603 to MCH3604, MCH3802, MCH4001 to MCH4002, MCH4010, MCH4212, MCH4404 to MCH4405, MCH4416 to MCH4420, MCH4422 to MCH4426, MCH4429 to MCH4437, MCH4601, MCH4802 to MCH4803, MCH4806 to MCH4812, MCH5201 to MCH5204, MCH5602 to MCH5603, MCH5801 to MCH5804, MCH6203 to MCH6204, MCH6206, MCH6217 to MCH6219, MCH6221 to MCH6222, MCH6401 to MCH6402, MCH6404, MCH6603 to MCH6608, MCH6801
SIGTERM	C2M1606
SIGUSR1	C2M1607
SIGUSR2	C2M1608

#### **Cancel Handler Reason Codes**

The following table lists the bits that are set in the reason code. If the activation group is to be stopped, then the **activation group is stopped** bit is also set in the reason code. These bits must be correlated to \_CNL\_MASK\_T in \_CNL\_Hndlr\_Parms\_T in <except.h>. Column 2 contains the macro constant defined for the cancel reason mask in <except.h>.

Table 18. Determining Canceled Invocation Reason Codes

Function	Bits set in reason code	Rationale				
Library routines	Library routines					
exit	_EXIT_VERB	The definition of exit is normal end of processing, and therefore invocations canceled by this function is done with a reason code of <i>normal</i> .				
abort	_ABNORMAL_TERM _EXIT_VERB	The definition of abort is abnormal end of processing, and therefore invocations canceled by this function are done with a reason code of <i>abnormal</i> .				
longjmp	_JUMP	The general use of the longjmp() function is to return from an exception handler, although it may be used in non-exception situations as well. It is used as part of the "normal" path for a program, and therefore any invocations canceled because of it are cancelled with a reason code of normal.				
Unhandled function check	_ABNORMAL_TERM_ UNHANDLED_EXCP	Not handling an exception which is an abnormal situation.				

Table 18. Determining Canceled Invocation Reason Codes (continued)

Function	Bits set in reason code	Rationale				
System APIs	System APIs					
CEEMRCR	_ABNORMAL_TERM _EXCP_SENT	This API is only used during exception processing. It is typically used to cancel invocations where a resume is not possible, or at least the behavior would be undefined if control was resumed in them. Also, these invocations have had a chance to handle the exception but did not do so. Invocations canceled by this API are done with reason code of abnormal.				
QMHSNDPM /QMHRSNEM (escape messages) Message Handler APIs	_ABNORMAL_TERM _EXCP_SENT	All invocations down to the target invocation are canceled without any chance of handling the exception. The API topic contains information on these APIs.				
iSeriescommands						
Process end	_ABNORMAL_TERM _PROCESS_TERM _AG_TERMINATING	Any externally initiated shutdown of an activation group is considered abnormal.				
RCLACTGRP	_ABNORMAL_TERM _RCLRSC	The default is abnormal termination. The termination could be normal if a normal/abnormal flag is added to the command.				

Table 19. Common Reason Code for Cancelling Invocations

Bit	Description	Header File Constant <except.h></except.h>
Bits 0	Reserved	cacepuns
Bits 1	Invocation canceled due to sending exception message	_EXCP_SENT
Bits 2-15	Reserved	
Bit 16	0 - normal end of process 1 - abnormal end of process	_ABNORMAL_TERM
Bit 17	Activation Group is ending.	_AG_TERMINATING
Bit 18	Initiated by Reclaim Activation Group (RCLACTGRP)	_RCLRSC
Bit 19	Initiated by the process end.	_PROCESS_TERM
Bit 20	Initiated by an exit() function.	_EXIT_VERB
Bit 21	Initiated by an unhandled function check.	_UNHANDLED_EXCP
Bit 22	Invocation canceled due to a longjmp() function.	_JUMP
Bit 23	Invocation canceled due to a jump because of exception processing.	_JUMP_EXCP
Bits 24-31	Reserved (0)	

## **Exception Classes**

In a CL program, you can monitor for a selected group of exceptions, or a single exception, based on the **exception identifier**. The only class2 values the exception handler will monitor for are \_C2\_MH\_ESCAPE, \_C2\_MH\_STATUS, \_C2\_MH\_NOTIFY, and \_C2\_MH\_FUNCTION\_CHECK. For more information about using the #pragma exception handler directive, see the *WebSphere Development Studio: ILE C/C++ Compiler Reference*. This table defines all the exception classes you can specify.

Table 20. Exception Classes

Bit position	Header File Constant in <except.h></except.h>	Exception class
0	_C1_BINARY_OVERFLOW	Binary overflow or divide by zero
1	_C1_DECIMAL_OVERFLOW	Decimal overflow or divide by zero
2	_C1_DECIMAL_DATA_ERROR	Decimal data error
3	_C1_FLOAT_OVERFLOW	Floating-point overflow or divide by zero
4	_C1_FLOAT_UNDERFLOW	Floating-point underflow or inexact result
5	_C1_INVALID_FLOAT_OPERAND	Floating-point invalid operand or conversion error
6	_C1_OTHER_DATA_ERROR	Other data error, for example edit mask
7	_C1_SPECIFICATION_ERROR	Specification (operand alignment) error
8	_C1_POINTER_NOT_VALID	Pointer not set/pointer type invalid
9	_C1_OBJECT_NOT_FOUND	Object not found
10	_C1_OBJECT_DESTROYED	Object destroyed
11	_C1_ADDRESS_COMP_ERROR	Address computation underflow or overflow
12	_C1_SPACE_ALLOC_ERROR	Space not allocated at specified offset
13	_C1_DOMAIN_OR_STATE_VIOLATION	Domain/State protection violation
14	_C1_AUTHORIZATION_VIOLATION	Authorization violation
15	_C1_JAVA_THROWN_CLASS	Exception thrown for a Java <sup>™</sup> class.
16-28	_C1_VLIC_RESERVED	VLIC reserved
29	_C1_OTHER_MI_EXCEPTION	Remaining MI-generated exceptions (other than function check)
30	_C1_MI_GEN_FC_OR_MC	MI-generated function check or machine check
31	_C1_MI_SIGEXP_EXCEPTION	Message generated via Signal Exception instruction

Table 20. Exception Classes (continued)

Bit position	Header File Constant in <except.h></except.h>	Exception class
32-39	n/a	reserved
40	_C2_MH_ESCAPE	*ESCAPE
41	_C2_MH_NOTIFY	*NOTIFY
42	_C2_MH_STATUS	*STATUS
43	_C2_MH_FUNCTION_CHECK	function check
44-63	n/a	reserved

## **Data Type Compatibility**

Each high-level language has different data types. When you want to pass data between programs that are written in different languages, you must be aware of these differences.

Some data types in the ILE C programming language have no direct equivalent in other languages. However, you can simulate data types in other languages that use ILE C data types.

The following table shows the ILE C data type compatibility with ILE RPG.

Table 21. ILE C Data Type Compatibility with ILE RPG

ILE C declaration	ILE RPG D spec, columns 33		
in prototype	to 39	Length	Comments
char[n] char *	nA	n	An array of characters where n=1 to 32766.
char	1A	1	An Indicator that is a variable starting with *IN.
char[n]	nS 0	n	A zoned decimal.
char[2n]	nG	2n	A graphic added.
char[2n+2]	Not supported.	2n+2	A graphic data type.
_Packed struct {short i; char[n]}	Not supported.	n+2	A variable length field where i is the intended length and n is the maximum length.
char[n]	D	8, 10	A date field.
char[n]	Т	8	A time field.
char[n]	Z	26	A timestamp field.
short int	51 0	2	An integer field.
short unsigned int	5U 0	2	An unsigned integer field.
int	101 0	4	An integer field.
unsigned int	10U 0	4	An unsigned integer field
long int	101 0	4	An integer field.
long unsigned int	10U 0	4	An unsigned integer field.

Table 21. ILE C Data Type Compatibility with ILE RPG (continued)

ILE C declaration in prototype	ILE RPG D spec, columns 33 to 39	Length	Comments
struct {unsigned int : n}x;	Not supported.	4	A 4-byte unsigned integer, a bitfield.
float	Not supported.	4	A 4-byte floating point.
double	Not supported.	8	An 8-byte double.
long double	Not supported.	8	An 8-byte long double.
enum	Not supported.	1, 2, 4	Enumeration.
*	*	16	A pointer.
decimal(n,p)	nP p	n/2+1	A packed decimal. n must be less than or equal to 30.
union.element	<type> with keyword OVERLAY(longest field)</type>	element length	An element of a union.
data_type[n]	<type> with keyword DIM(n)</type>	16	An array to which C passes a pointer.
struct	data structure	n	A structure. Use the _Packed qualifier on the struct.
pointer to function	*	16	A 16-byte pointer.
	with keyword PROCPTR		

The following table shows the ILE C data type compatibility with ILE COBOL.

Table 22. ILE C Data Type Compatibility with ILE COBOL

ILE C declaration in prototype	ILE COBOL LINKAGE SECTION	Length	Comments
char[n] char *	PIC X(n).	n	An array of characters where n=1 to 3,000,000
char	PIC 1 INDIC	1	An indicator.
char[n]	PIC S9(n) DISPLAY	n	A zoned decimal.
wchar_t[n]	PIC G(n)	2n	A graphic data type.
_Packed struct {short i; char[n]}	05 VL-FIELD. 10 i PIC S9(4) COMP-4. 10 data PIC X(n).	n+2	A variable length field where i is the intended length and n is the maximum length.
char[n]	PIC X(n).	6	A date field.
char[n]	PIC X(n).	5	A day field.
char	PIC X.	1	A day-of-week field.
char[n]	PIC X(n).	8	A time field.
char[n]	PIC X(n).	26	A time stamp field.
short int	PIC S9(4) COMP-4.	2	A 2-byte signed integer with a range of -9999 to +9999.
short int	PIC S9(4) BINARY.	2	A 2-byte signed integer with a range of -9999 to +9999.

Table 22. ILE C Data Type Compatibility with ILE COBOL (continued)

ILE C declaration in prototype	ILE COBOL LINKAGE SECTION	Length	Comments
int	PIC S9(9) COMP-4.	4	A 4-byte signed integer with a range of -999999999 to +999999999.
int	PIC S9(9) BINARY.	4	A 4-byte signed integer with a range of -999999999 to +999999999.
int	USAGE IS INDEX	4	A 4-byte integer.
long int	PIC S9(9) COMP-4.	4	A 4-byte signed integer with a range of -999999999 to +999999999.
long int	PIC S9(9) BINARY.	4	A 4-byte signed integer with a range of -999999999 to +999999999.
struct {unsigned int : n}x;	PIC 9(9) COMP-4. PIC X(4).	4	Bitfields can be manipulated using hex literals.
float	Not supported.	4	A 4-byte floating point.
double	Not supported.	8	An 8-byte double.
long double	Not supported.	8	An 8-byte long double.
enum	Not supported.	1, 2, 4	Enumeration.
*	USAGE IS POINTER	16	A pointer.
decimal(n,p)	PIC S9(n-p)V9(p) COMP-3	n/2+1	A packed decimal.
decimal(n,p)	PIC S9(n-p) 9(p) PACKED-DECIMAL	n/2+1	A packed decimal.
union.element	REDEFINES	element length	An element of a union.
data_type[n]	OCCURS	16	An array to which C passes a pointer.
struct	01 record 05 field1 05 field2	n	A structure. Use the _Packed qualifier on the struct. Structures passed should be passed as a pointer to the structure if you want to change the contents of the structure.
pointer to function	PROCEDURE-POINTER	16	A 16 byte pointer to a procedure.
Not supported.	PIC S9(18) COMP-4.	8	An 8 byte integer.
Not supported.	PIC S9(18) BINARY.	8	An 8 byte integer.

The following table shows the ILE  $\ensuremath{\text{C}}$  data type compatibility with ILE  $\ensuremath{\text{CL}}.$ 

Table 23. ILE C Data Type Compatibility with ILE CL

ILE C declaration in prototype	CL	Length	Comments
char[n] char *	*CHAR LEN(&N)	n	An array of characters where n=1 to 32766. A null-terminated string. For example, CHGVAR &V1 VALUE (&V *TCAT X'00') where &V1 is one byte bigger than &V.
char	*LGL	1	Holds '1' or '0'.
_Packed struct {short i; char[n]}	Not supported.	n+2	A variable length field where i is the intended length and n is the maximum length.
integer types	Not supported.	1, 2, 4	A 1-, 2-, or 4- byte signed or unsigned integer.
float constants	CL constants only.	4	A 4- or 8- byte floating point.
decimal(n,p)	*DEC	n/2+1	A packed decimal. The limit of n is 15 and p is 9.
union.element	Not supported.	element length	An element of a union.
struct	Not supported.	n	A structure. Use the _Packed qualifier on the struct.
pointer to function	Not supported.	16	A 16-byte pointer.

The following table shows the ILE C data type compatibility with OPM RPG/400  $^{\! \otimes \! \otimes}\! .$ 

Table 24. ILE C Data Type Compatibility with OPM RPG/400

ILE C declaration in prototype	OPM RPG/400 I spec, DS subfield columns spec	Length	Comments
char[n] char *	1 10	n	An array of characters where n=1 to 32766.
char	*INxxxx	1	An Indicator that is a variable starting with *IN.
char[n]	1 nd (d>=0)	n	A zoned decimal. The limit of n is 30.
char[2n+2]	Not supported.	2n+2	A graphic data type.
_Packed struct {short i; char[n]}	Not supported.	n+2	A variable length field where i is the intended length and n is the maximum length.
char[n]	Not supported.	6, 8, 10	A date field.
char[n]	Not supported.	8	A time field.
char[n]	Not supported.	26	A time stamp field.
short int	B 1 20	2	A 2-byte signed integer with a range of -9999 to +9999.
int	B 1 40	4	A 4-byte signed integer with a range of -999999999 to +999999999.

Table 24. ILE C Data Type Compatibility with OPM RPG/400 (continued)

ILE C declaration in prototype	OPM RPG/400 I spec, DS subfield columns spec	Length	Comments
long int	B 1 40	4	A 4-byte signed integer with a range of -999999999 to +999999999.
struct {unsigned int : n}x;	Not supported.	4	A 4-byte unsigned integer, a bitfield.
float	Not supported.	4	A 4-byte floating point.
double	Not supported.	8	An 8-byte double.
long double	Not supported.	8	An 8-byte long double.
enum	Not supported.	1, 2, 4	Enumeration.
*	Not supported.	16	A pointer.
decimal(n,p)	P 1 n/2+1d	n/2+1	A packed decimal. n must be less than or equal to 30.
union.element	data structure subfield	element length	An element of a union.
data_type[n]	E-SPEC array	16	An array to which C passes a pointer.
struct	data structure	n	A structure. Use the _Packed qualifier on the struct.
pointer to function	Not supported.	16	A 16 byte pointer.

The following table shows the ILE C data type compatibility with OPM COBOL/400  $^{\tiny{\circledR}}$ 

Table 25. ILE C Data Type Compatibility with OPM COBOL/400

ILE C declaration in prototype	OPM COBOL LINKAGE SECTION	Length	Comments
char[n] char *	PIC X(n).	n	An array of characters where n=1 to 3,000,000
char	PIC 1 INDIC	1	An indicator.
char[n]	PIC S9(n) USAGE IS DISPLAY	n	A zoned decimal. The limit of n is 18.
_Packed struct {short i; char[n]}	05 VL-FIELD. 10 i PIC S9(4) COMP-4. 10 data PIC X(n).	n+2	A variable length field where i is the intended length and n is the maximum length.
char[n]	PIC X(n).	6, 8, 10	A date field.
char[n]	PIC X(n).	8	A time field.
char[n]	PIC X(n).	26	A time stamp field.
short int	PIC S9(4) COMP-4.	2	A 2 byte signed integer with a range of -9999 to +9999.
int	PIC S9(9) COMP-4.	4	A 4-byte signed integer with a range of -999999999 to +999999999.
long int	PIC S9(9) COMP-4.	4	A 4-byte signed integer with a range of -999999999 to +999999999.

Table 25. ILE C Data Type Compatibility with OPM COBOL/400 (continued)

ILE C declaration in prototype	OPM COBOL LINKAGE SECTION	Length	Comments		
struct {unsigned int : n}x;	PIC 9(9) COMP-4. PIC X(4).	4	Bitfields can be manipulated using hex literals.		
float	Not supported.	4	A 4-byte floating point.		
double	Not supported.	8	An 8-byte double.		
long double	Not supported.	8	An 8-byte long double.		
enum	Not supported.	1, 2, 4	Enumeration.		
*	USAGE IS POINTER	16	A pointer.		
decimal(n,p)	PIC S9(n-p)V9(p) COMP-3	n/2+1	A packed decimal. The limits of n and p are 18.		
union.element	REDEFINES	element length	An element of a union.		
data_type[n]	OCCURS	16	An array to which C passes a pointer.		
struct	01 record	n	A structure. Use the _Packed qualifier on the struct. Structures passed should be passed as a pointer to the structure if you want to change the contents of the structure.		
pointer to function	Not supported.	16	A 16-byte pointer.		
Not supported.	PIC S9(18) COMP-4.	8	An 8 byte integer.		

The following table shows the ILE  $\ensuremath{C}$  data type compatibility with  $\ensuremath{CL}$ .

Table 26. ILE C Data Type Compatibility with CL

ILE C declaration in prototype	CL	Length	Comments		
char[n] char *	*CHAR LEN(&N)	n	An array of characters where n=1 to 32766. A null terminated string. For example, CHGVAR &V1 VALUE (&V *TCAT X'00') where &V1 is one byte bigger than &V. The limit of n is 9999.		
char	*LGL	1	Holds '1' or '0'.		
_Packed struct {short i; char[n]}	Not supported.	n+2	A variable length field where i is the intended length and n is the maximum length.		
integer types	Not supported.	1, 2, 4	A 1-, 2- or 4- byte signed or unsigned integer.		
float constants	CL constants only.	4	A 4- or 8- byte floating point.		
decimal(n,p)	*DEC	n/2+1	A packed decimal. The limit of n is 15 and p is 9.		
union.element	Not supported.	element length	An element of a union.		
struct	Not supported.	n	A structure. Use the _Packed qualifier on the struct.		

Table 26. ILE C Data Type Compatibility with CL (continued)

ILE C declaration in prototype CL		Length	Comments
pointer to function	Not supported.	16	A 16-byte pointer.

The following table shows how arguments are passed from a command line CL call to an ILE C program.

Table 27. Arguments Passed From a Command Line CL Call to an ILE C Program

Command Line Argument	Argv Array	ILE C Arguments		
	argv[0]	"LIB/PGMNAME"		
	argv[1255]	normal parameters		
′123.4′	argv[1]	"123.4"		
123.4	argv[2]	0000000123.40000D		
'Hi'	argv[3]	"Hi"		
Lo	argv[4]	"LO"		

A CL character array (string) will not be NULL-ended when passed to an ILE C program. A C program that will receive such arguments from a CL program should not expect the strings to be NULL-ended. You can use the QCMDEXC to ensure that all the arguments will be NULL-ended.

The following table shows how CL constants are passed from a compiled CL program to an ILE C program.

Table 28. CL Constants Passed from a Compiled CL Program to an ILE C Program

Compile CL Program						
Argument	Argv Array	ILE C Arguments				
	argv[0]	"LIB/PGMNAME"				
	argv[1255]	normal parameters				
′123.4′	argv[1]	"123.4"				
123.4	argv[2]	0000000123.40000D				
'Hi'	argv[3]	"Hi"				
Lo	argv[4]	"LO"				

A command processing program (CPP) passes CL constants as defined in Table 28. You define an ILE C program as a command processing program when you create your own CL command with the Create Command (CRTCMD) command to call the ILE C program.

The following table shows how CL variables are passed from a compiled CL program to an ILE C program. All arguments are passed by reference from CL to

Table 29. CL Variables Passed from a Compiled CL Program to an ILE C Program

CL Variables	ILE C Arguments
DCL VAR(&v) TYPE(*CHAR) LEN(10) VALUE('123.4')	123.4

Table 29. CL Variables Passed from a Compiled CL Program to an ILE C Program (continued)

CL Variables	ILE C Arguments
DCL VAR(&d) TYPE(*DEC) LEN(10) VALUE(123.4)	0000000123.40000D
DCL VAR(&h) TYPE(*CHAR) LEN(10) VALUE('Hi')	Hi
DCL VAR(&i) TYPE(*CHAR) LEN(10) VALUE(Lo)	LO
DCL VAR(&j) TYPE(*LGL) LEN(1) VALUE('1')	1

CL variables and numeric constants are not passed to an ILE C program with null-ended strings. Character constants and logical literals are passed as null-ended strings, but are not padded with blanks. Numeric constraints such as packed decimals are passed as 15,5 (8 bytes).

## **Run-time Character Set**

Each EBCDIC CCSID consists of two character types: invariant characters and variant characters.

The following table identifies the hexadecimal representation of the invariant characters in the C character set.

Table 30. Invariant Characters

0x4b	< 0x4c	( 0x4d	+ 0x4e	& 0x50	* 0x5c	) 0x5d	; 0x5e
- 0x60	   0x6a	, 0x6b	% 0x6c	_ 0x6d	> 0x6e	? 0x6f	: 0x7a
@ 0x7c	, 0x7d	= 0x7e	" 0x7f	a-i 0x81 - 0x89	j-r 0x91 - 0x99	s-z 0xa2 - 0xa9	A-I 0xc1 - 0xc9
J-R 0xd1 - 0xd9	S-Z 0xe2 - 0xe9	0-9 0xf0 - 0xf9	'\a' 0x2f	'\b' 0x16	'\t' 0x05	'\v' 0x0b	'\f' 0x0c
'\r' 0x0d	'\n' 0x15	0x40					

The following table identifies the hexadecimal representation of the variant characters in the C character set for the most commonly used CCSIDs.

Table 31. Variant Characters in Different CCSIDs

CC- SID	ı	!	-	\		#	~	[	]	^	{	}	1	¢	\$
037	0x4f	0x5a	0x5f	0xe0	0x79	0x7b	0xa1	0xba	0xbb	0xb0	0xc0	0xd0	0x61	0x4a	0x5b
256	0xbb	0x4f	0xba	0xe0	0x79	0x7b	0xa1	0x4a	0x5a	0x5f	0xc0	0xd0	0x61	0xb0	0x5b
273	0xbb	0x4f	0xba	0xec	0x79	0x7b	0x59	0x63	0xfc	0x5f	0x43	0xdc	0x61	0xb0	0x5b
277	0xbb	0x4f	0xba	0xe0	0x79	0x4a	0xdc	0x9e	0x9f	0x5f	0x9c	0x47	0x61	0xb0	0x67
278	0xbb	0x4f	0xba	0x71	0x51	0x63	0xdc	0xb5	0x9f	0x5f	0x43	0x47	0x61	0xb2	0x67
280	0xbb	0x4f	0xba	0x48	0xdd	0xb1	0x58	0x90	0x51	0x5f	0x44	0x45	0x61	0xb0	0x5b

Table 31. Variant Characters in Different CCSIDs (continued)

CC- SID	I	!	-	\		#	~	[	]	^	{	}	1	¢	\$
284	0x4f	0xbb	0x5f	0xe0	0x79	0x69	0xbd	0x4a	0x5a	0xba	0xc0	0xd0	0x61	0xb0	0x5b
285	0x4f	0x5a	0x5f	0xe0	0x79	0x7b	0xbc	0xb1	0xbb	0xba	0xc0	0xd0	0x61	0xb0	0x4a
297	0xbb	0x4f	0xba	0x48	0xa0	0xb1	0xbd	0x90	0x65	0x5f	0x51	0x54	0x61	0xb0	0x5b
500	0xbb	0x4f	0xba	0xe0	0x79	0x7b	0xa1	0x4a	0x5a	0x5f	0xc0	0xd0	0x61	0xb0	0x5b

See the Globalization topic for more information on coding variant characters in the other IBM CCSIDs.

## Asynchronous Signal Model

The Asynchronous Signal Model (ASM) is used when the SYSIFCOPT(\*ASYNCSIGNAL) option is specified on the the compilation. It is inteded for campatibility with applications ported from the UNIX operating system. In the ASM model, the signal() and raise() functions are implemented using the OS/400 Signal APIs described in the API topic under the Programming heading in the Information Center.

OS/400 exceptions sent to an ASM program are converted to asynchronous signals. The exceptions are processed by an asynchronous signal handler

Modules compiled to use the ASM can be intermixed with modules using the Original Signal Model (OSM) in the same processes, programs, and service programs. This is true even when SYSIFCOPT(\*ASYNCSIGNAL) is not specified on the compilation command for programs compiled with the OSM. There are several differences between the two signal models:

- The OSM is based on exceptions, while the ASM is based on asynchronous signals.
- Under the OSM, the signal vector and signal mask are scoped to the activation group. Under ASM, there is one signal vector per process and one signal mask per thread. Both types of signal vectors and signal masks are maintained during compilation.
- The same asynchronous signal vector and signal masks are operated on by all ASM modules in a thread, regardless of the activation group the signal vector and signal masks belong to. You should save and restore the state of the signal vector and signal masks to ensure that they are not changed by any ASM modules. The OSM does not use the asynchronous signal vector and signal masks.
- Signals raised by OSM programs will be sent as exceptions. Under the OSM, the exceptions are received and handled by the C exception router function, which directly invokes the OSM signal handler of the the user.

Asynchronous signals are not mapped to exceptions, and are not handled by signal handlers registered under the OSM. Under the ASM, the exceptions are received and handled by the \_C\_async\_exception\_router function, which maps the exception to an asynchronous signal, and uses the SNDSIG MI instruction to raise an asynchronous signal. An ASM signal handler receives control from the OS/400 asynchonous signal component.

When an OSM program raises a signal, the generated exception percolates up the invocation stack until it finds an exception monitor. If the prior invocation is an OSM function, the \_C\_exception\_router catches the exception and performs the OSM signal action. The ASM signal handler does not receive the signal.

If the prior invocation is an ASM function, the \_C\_async\_exception\_router handles the exception, maps to an asynchronous signal, and raises it using the MI SNDSIG instruction. The handling of the asynchronous signal then depends on the asynchronous signal vector and mask state of the thread, as defined in the OS/400 Signal Management topic.

If the OSM program raising the signal is running in the same activation group with the ASM program, the exception will be mapped to an asynchronous signal using the mapping described previously. The signal ID is preserved when the exception is mapped to a signal. So, signal handlers registered with the asynchronous signal model will be able to receive signals generated under the original signal model. Use this approach to integrate two programs using different signal models.

If a program or service program using the OSM is running a different activation group, any signal that is unmonitored in that activation group will cause the termination of that program and activation group. The unmonitored signal is then percolated to the calling program as a CEE9901 exception. The CEE9901 exception is mapped to a SIGSEGV asynchronous signal.

Note: This approach is not recommended.

- Under the ASM, the C functionsraise() and signal() are integrated with the system signal functions, such as kill() and sigaction(). These two sets of APIs can be used interchangeably. This cannot be done under the OSM.
- A user-specified exception monitor established with #pragma\_exception\_handler
  has precedent over the compiler-generated monitor, which invokes
   \_C\_async\_exception\_router. This precedence enables you to bypass the
  asynchronous signal generating exception monitor in some situations.
- The \_GetExcData() function is not available under the ASM to retrieve the exception ID associated with the signal. If an extended signal handler is established using the sigaction() function, however, it can access the exception information from the signal-specific data structure. For more information, see "\_GetExcData() Get Exception Data" on page 145.

## **Unicode Support**

The Unicode Standard is a standardized character code designed to encode international texts for display and storage. It uses a unique 16- or 32-bit value to represent each individual character, regardless of platform, language, or program. Using Unicode, you can develop a software product that will work with various platforms, languages, and countries or regions. Unicode also allows data to be transported through many different systems.

There are two different forms of Unicode support available from the compiler and run-time. This section describes the two forms of Unicode support as well as some of the features of and considerations for using that support. To obtain additional information about Unicode, visit the Unicode Home Page at www.unicode.org.

The first type of Unicode support is UCS2 support. When the LOCALETYPE(\*LOCALEUCS2) option is specified on the compilation command, the compiler and run-time use wide characters (that is, characters of the wchar\_t type) and wide character strings (that is, strings of the wchar\_t \* type) that represent two-byte Unicode characters. Narrow (non-wide) characters and narrow

character strings represent EBCDIC characters, just as they do when the UCS2 support is not enabled. The Unicode characters represent codepoints in CCSID 13488.

The second type of Unicode support is UTF-8/UTF-32 support, or UTF support. When the LOCALETYPE(\*LOCALEUTF) option is specified on the compilation command, the compiler and run-time use wide characters and wide character strings that represent four-byte Unicode characters. Each four-byte character represents a single UTF-32 character. Narrow characters and narrow character strings represent UTF-8 characters. Each UTF-8 character is from one to four bytes in size. Most normal characters are a single byte in size, and, in fact, all 7–bit ASCII characters map directly to UTF-8 and are one byte in size. The UTF-32 characters represent codepoints in CCSID 1232. The UTF-8 characters represent codepoints in CCSID 1208.

When the UTF support is enabled, not only do the wide characters become UTF-32 Unicode, but the narrow characters become UTF-8 Unicode as well. As an example, consider the following HelloWorld program.

```
#include <stdio.h>
int main() {
   printf("Hello World\n");
   return 0;
}
```

When this program is compiled with UTF support, the character string is stored within the program as UTF-8 characters and not EBCDIC characters. The printf() function knows this and is able to parse the UTF-8 characters and generate the output as expected. However, if this program called some other user-supplied routine that did not know how to handle UTF-8 characters, the other routine might yield incorrect results or behavior.

## **Reasons to Use Unicode Support**

There are two main situations in which you may want to use Unicode support for your application. The first situation is if your application is an international application and requires support for several different languages. The Unicode character set provides an easy way to allow a single application to easily handle any language or character set. The application can perform all input, processing, and output using Unicode characters. Another situation for using Unicode support is for porting a 7 bit ASCII application. Because the UTF-8 character set is a super set of 7 bit ASCII, an ASCII application can be ported more easily to a UTF-8 environment than to an EBCDIC environment.

## **Pseudo CCSID Neutrality**

When a program is compiled with UTF support, the run-time allows more than just UTF-8 characters, and it essentially becomes CCSID neutral. The run-time will handle whatever CCSID is contained within the current locale. By default, when a program is compiled with UTF support, the locale loaded is a UTF-8 (CCSID 1208) locale. This allows the run-time to handle CCSID 1208. If the setlocale() routine is called to set the locale to an EBCDIC locale (for example,, a CCSID 37 locale), the run-time will handle CCSID 37. This, along with the #pragma convert support within the compiler, can be used to provide international application support. Here is an example:

```
#include <stdio>
#include <locale.h>
```

```
int main() {
    /* This string is in CCSID 1208 */
    printf("Hello World\n");

    /* Change locale to a CCSID 37 locale */
    setlocale(LC_ALL, "/QSYS.LIB/EN_US.LOCALE");
    #pragma convert(37)

    /* This string is in CCSID 37 */
    printf("Hello World\n");
    return 0;
}
```

#### **Standard Files**

1

I

ı

When using the UTF support, the default standard input and output files stdin, stdout, and stderr have some special processing done for them by the run-time. Since a program using UTF support contains data in UTF-8 and the standard files interact with the screen and spool files, there is a potential mismatch in data. The screen and spool file routines are provided by the operating system and thus expect EBCDIC. For stdout and stderr, the run-time will automatically convert UTF-8 data to EBCDIC. For stdin, the run-time will automatically convert the incoming EBCDIC to UTF-8 data.

#### **Considerations**

Because the default environment for OS/400 is primarily an EBCDIC environment, there are several things that you must be aware of when using UTF support in an application.

If a program or service program has some modules compiled with the UTF support and some modules compiled without the UTF support, care must be taken to ensure that unexpected mismatches do not occur. The wide characters and wide character strings are two bytes in size for a non-UTF module and four bytes in size for a UTF module, so sharing wide characters between the modules may not work correctly. The narrow (non-wide) characters and character strings are in job CCSID for a non-UTF module and in CCSID 1208 for a UTF module, so sharing narrow characters between the modules may not work correctly either.

Whenever a setlocale() is performed to set the locale to a different CCSID, the standard output files should be flushed to avoid buffering problems with character data containing multiple CCSIDs. Since stdout is line buffered by default, if each output line ends in a newline character, the problem will not occur. However, if this is not done, the output may not be shown as intended. The following example illustrates the problem.

```
#include <stdio>
#include <locale.h>

int main() {
    /* This string is in CCSID 1208 */
    printf("Hello World");

    /* Change locale to a CCSID 37 locale */
    setlocale(LC_ALL, "/QSYS.LIB/EN_US.LOCALE");
    #pragma convert(37)

/* This string is in CCSID 37 */
```

```
printf("Hello World\n");
return 0;
```

In this case, the first printf() causes the CCSID 1208 string "Hello World" to be copied to the stdout buffer. Before the setlocale() is done, stdout should be flushed to copy that string to the screen. The second printf() causes the CCSID 37 string "Hello World\n" to be copied to the stdout buffer. Because of the trailing newline character, the buffer is flushed at that point and the whole buffer is copied to the screen. Because the CCSID of the current locale is 37 and the screen can handle CCSID 37 without problems, the whole buffer is copied without conversion. The CCSID 1208 characters are displayed as unreadable characters. If a flush had been done, the CCSID 1208 characters would have been converted to CCSID 37 and would have been displayed correctly.

Nearly all of the run-time routines have been modified to support UTF, but there are a handful of them that have not. Routines and structures that deal with exception handling, such as the GetExcData() function, the \_EXCP\_MSGID variable, and the exception handler structure \_INTRPT\_Hndlr\_Parms\_T are provided by the operating system, not the run-time. They are strictly EBCDIC. The getenv() and putenv() functions handle only EBCDIC. The QXXCHGDA() and QXXRTVDA() functions handle only EBCDIC. The argv and envp parameters are also EBCDIC only.

Some of the record I/O routines (that is, functions beginning with \_R) do not completely support UTF. The routines that do not support UTF are Rformat(), \_Rcommit(),\_Racquire(),\_Rrelease(),\_Rpgmdev(),\_Rindara(), and \_Rdevatr(). They are available when compiling with the UTF option, but they accept and generate only EBCDIC. In addition, any character data within the structures returned by the \_R functions will be in EBCDIC rather than UTF.

Other operating system routines have not been modified to support UTF. For example, the IFS routines such as open() still accept job CCSID. Other operating system APIs also still accept job CCSID. For UTF applications, the characters and character strings provided to these routines will need to be converted to job CCSID using QTQCVRT, iconv(), #pragma convert, or some other method.

#### **Default File CCSID**

When the fopen() function is used to open files , the default CCSID of the file is different depending on whether or not UTF support is used. If UTF support is not used (that is, if LOCALETYPE(\*CLD), LOCALETYPE(\*LOCALE), or LOCALETYPE(\*LOCALEUCS2) are specified on the compilation command), the file CCSID defaults to the current job CCSID. Usually this works well because the job CCSID is set correctly and the current locale is set to match the job CCSID.

With UTF support, the job CCSID cannot be set to UTF-8 because of system limitations. When LOCALETYPE(\*LOCALEUTF) is specified, the file CCSID defaults to the CCSID of the current locale. If the default locale is being used, the CCSID defaults to UTF-8 (CCSID 1208). If this default is not desired, the ccsid or o\_ccsid keyword can be specified in the second parameter of the fopen() call. However, database files are an exception, because DB2 UDB for iSeries does not completely support UTF-8. When SYSIFCOPT(\*NOIFSIO) is specified, and the CCSID of the current locale is 1208, the CCSID of the file defaults to CCSID 65535 (no conversion) rather than CCSID 1208. This allows CCSID 1208 to be used with database files. For more information about file CCSIDs, see "fopen() — Open Files" on page 100.

#### **Newline Character**

|

ı

Ι

When the UTF support is not used, the hex value generated by the compiler for the character \n and used by the run-time has two different values. The hex value 0x15 is used if SYSIFCOPT(\*NOIFSIO) is specified on the compilation command. The hex value 0x25 is used if SYSIFCOPT(\*IFSIO) or SYSIFCOPT(\*IFS64IO) is specified on the compilation command. When the UTF support is used, the newline character in UTF-8 will be hex 0x0a regardless of what SYSIFCOPT value is used.

#### **Conversion Errors**

Some run-time routines perform a CCSID conversion from UTF-8 to an EBCDIC CCSID when required to interface with an operating system function that does not support UTF-8. When a conversion error occurs in these cases, a C2M1217 message is generated to the job log with the conversion information.

# Part 2. Appendixes

## Appendix A. Library Functions and Extensions

This chapter summarizes all the standard C library functions and the ILE Clibrary extensions.

## Standard C Library Functions Table, By Name

This table briefly describes the C library functions, listed in alphabetical order. This table provides the include file name and the function prototype for each function.

Table 32. Standard C Library Functions

Function	System Include File	Function Prototype	Description
abort	stdlib.h	void abort(void);	Stops a program abnormally.
abs	stdlib.h	int abs(int <i>n</i> );	Calculates the absolute value of an integer argument <i>n</i> .
acos	math.h	double acos(double x);	Calculates the arc cosine of $x$ .
asctime	time.h	char *asctime(const struct tm *time);	Converts the <i>time</i> that is stored as a structure to a character string.
asctime_r	time.h	char *asctime_r (const struct tm *tm, char *buf);	Converts <i>tm</i> that is stored as a structure to a character string. (Restartable version of asctime.)
asin	math.h	double asin(double <i>x</i> );	Calculates the arc sine of $x$ .
assert	assert.h	void assert(int expression);	Prints a diagnostic message and ends the program if the expression is false.
atan	math.h	double atan(double x);	Calculates the arc tangent of $x$ .
atan2	math.h	double atan2(double <i>y</i> , double <i>x</i> );	Calculates the arc tangent of $y/x$ .
atexit	stdlib.h	int atexit(void (*func)(void));	Registers a function to be called at normal termination.
atof	stdlib.h	double atof(const char *string);	Converts <i>string</i> to a double-precision floating-point value.
atoi	stdlib.h	int atoi(const char *string);	Converts string to an integer.
atol	stdlib.h	long int atol(const char *string);	Converts string to a long integer.
bsearch	stdlib.h	void *bsearch(const void *key, const void *base, size_t num, size_t size, int (*compare) (const void *element1, const void *element2));	Performs a binary search on an array of <i>num</i> elements, each of <i>size</i> bytes. The array must be sorted in ascending order by the function pointed to by <i>compare</i> .

Table 32. Standard C Library Functions (continued)

Function	System Include File	Function Prototype	Description
btowc	stdio.h wchar.h	wint_t btowc(int c);	Determines whether <i>c</i> constitues a valid multibyte character in the initial shift state.
calloc	stdlib.h	void *calloc(size_t num, size_t size);	Reserves storage space for an array of <i>num</i> elements, each of size <i>size</i> , and initializes the values of all elements to 0.
catclose <sup>6</sup>	nl_types.h	int catclose (nl_catd catd);	Closes a previously opened message catalog.
catgets <sup>6</sup>	nl_types.h	char *catgets(nl_catd catd, int set_id, int msg_id, const char *s);	Retrieves a message from an open message catalog.
catopen <sup>6</sup>	nl_types.h	nl_catd catopen (const char *name, int oflag);	Opens a message catalog, which must be done before a message can be retrieved.
ceil	math.h	double ceil(double <i>x</i> );	Calculates the double value representing the smallest integer that is greater than or equal to <i>x</i> .
clearerr	stdio.h	<pre>void clearerr(FILE *stream);</pre>	Resets the error indicators and the end-of-file indicator for <i>stream</i> .
clock	time.h	clock_t clock(void);	Returns the processor time that has elapsed since the job was started.
cos	math.h	double cos(double <i>x</i> );	Calculates the cosine of <i>x</i> .
cosh	math.h	double cosh(double <i>x</i> );	Calculates the hyperbolic cosine of <i>x</i> .
ctime	time.h	char *ctime(const time_t *time);	Converts <i>time</i> to a character string.
ctime_r	time.h	char *ctime_r(const time_t *timer, char *buf);	Converts <i>timer</i> to a character string. (Restartable version of ctime.)
difftime	time.h	double difftime(time_t time2, time_t time1);	Computes the difference between <i>time2</i> and <i>time1</i> .
div	stdlib.h	div_t div(int numerator, int denominator);	Calculates the quotient and remainder of the division of <i>numerator</i> by <i>denominator</i> .
erf	math.h	double erf(double <i>x</i> );	Calculates the error function of <i>x</i> .
erfc	math.h	double erfc(double <i>x</i> );	Calculates the error function for large values of $x$ .
exit	stdlib.h	void exit(int status);	Ends a program normally.
exp	math.h	double exp(double <i>x</i> );	Calculates the exponential function of a floating-point argument <i>x</i> .

Table 32. Standard C Library Functions (continued)

Function	System Include File	Function Prototype	Description
fabs	math.h	double fabs(double <i>x</i> );	Calculates the absolute value of a floating-point argument <i>x</i> .
fclose	stdio.h	int fclose(FILE *stream);	Closes the specified stream.
fdopen <sup>5</sup>	stdio.h	FILE *fdopen(int handle, const char *type);	Associates an input or output stream with the file identified by handle.
feof	stdio.h	int feof(FILE *stream);	Tests whether the end-of-file flag is set for a given <i>stream</i> .
ferror	stdio.h	int ferror(FILE *stream);	Tests for an error indicator in reading from or writing to stream.
fflush <sup>1</sup>	stdio.h	int fflush(FILE *stream);	Writes the contents of the buffer associated with the output <i>stream</i> .
fgetc <sup>1</sup>	stdio.h	int fgetc(FILE *stream);	Reads a single unsigned character from the input stream.
fgetpos <sup>1</sup>	stdio.h	int fgetpos(FILE *stream, fpos_t *pos);	Stores the current position of the file pointer associated with <i>stream</i> into the object pointed to by <i>pos</i> .
fgets <sup>1</sup>	stdio.h	char *fgets(char *string, int n, FILE *stream);	Reads a string from the input stream.
fgetwc <sup>6</sup>	stdio.h wchar.h	wint_t fgetwc(FILE *stream);	Reads the next multibyte character from the input stream pointed to by <i>stream</i> .
fgetws <sup>6</sup>	stdio.h wchar.h	wchar_t *fgetws(wchar_t *wcs, int n, FILE *stream);	Reads wide characters from the stream into the array pointed to by <i>wcs</i> .
fileno <sup>5</sup>	stdio.h	int fileno(FILE *stream);	Determines the file handle currently associated with stream.
floor	math.h	double floor(double <i>x</i> );	Calculates the floating-point value representing the largest integer less than or equal to <i>x</i> .
fmod	math.h	double fmod(double <i>x</i> , double <i>y</i> );	Calculates the floating-point remainder of $x/y$ .
fopen	stdio.h	FILE *fopen(const char *filename, const char *mode);	Opens the specified file.
fprintf	stdio.h	<pre>int fprintf(FILE *stream,   const char *format-string,   arg-list);</pre>	Formats and prints characters and values to the output <i>stream</i> .
fputc <sup>1</sup>	stdio.h	<pre>int fputc(int c, FILE *stream);</pre>	Prints a character to the output <i>stream</i> .
fputs <sup>1</sup>	stdio.h	int fputs(const char *string, FILE *stream);	Copies a string to the output stream.

Table 32. Standard C Library Functions (continued)

Function	System Include File	Function Prototype	Description
fputwc <sup>6</sup>	stdio.h wchar.h	wint_t fputwc(wchar_t wc, FILE *stream);	Converts the wide character <i>wc</i> to a multibyte character and writes it to the output stream pointed to by <i>stream</i> at the current position.
fputws <sup>6</sup>	stdio.h wchar.h	int fputws(const wchar_t *wcs, FILE *stream);	Converts the wide-character string <i>wcs</i> to a multibyte-character string and writes it to <i>stream</i> as a multibyte character string.
fread	stdio.h	size_t fread(void *buffer, size_t size, size_t count, FILE *stream);	Reads up to <i>count</i> items of <i>size</i> length from the input <i>stream</i> , and stores them in <i>buffer</i> .
free	stdlib.h	void free(void *ptr);	Frees a block of storage.
freopen	stdio.h	FILE *freopen(const char *filename, const char *mode, FILE *stream);	Closes <i>stream</i> , and reassigns it to the file specified.
frexp	math.h	<pre>double frexp(double x, int *expptr);</pre>	Separates a floating-point number into its mantissa and exponent.
fscanf	stdio.h	<pre>int fscanf(FILE *stream, const char *format-string, arg-list);</pre>	Reads data from <i>stream</i> into locations given by <i>arg-list</i> .
fseek <sup>1</sup>	stdio.h	<pre>int fseek(FILE *stream, long int offset, int origin);</pre>	Changes the current file position associated with <i>stream</i> to a new location.
fsetpos <sup>1</sup>	stdio.h	int fsetpos(FILE *stream, const fpos_t *pos);	Moves the current file position to a new location determined by <i>pos</i> .
ftell <sup>1</sup>	stdio.h	long int ftell(FILE *stream);	Gets the current position of the file pointer.
fwide <sup>6</sup>	stdio.h wchar.h	<pre>int fwide(FILE *stream, int mode);</pre>	Determines the orientation of the stream pointed to by <i>stream</i> .
fwprintf <sup>6</sup>	stdio.h wchar.h	<pre>int fwprintf(FILE  *stream, const wchar_t  *format, arg-list);</pre>	Writes output to the stream pointed to by <i>stream</i> .
fwrite	stdio.h	<pre>size_t fwrite(const void *buffer, size_t size,size_t count, FILE *stream);</pre>	Writes up to <i>count</i> items of <i>size</i> length from <i>buffer</i> to <i>stream</i> .
fwscanf <sup>6</sup>	stdio.h wchar.h	<pre>int fwscanf(FILE *stream, const wchar_t *format, arg-list)</pre>	Reads input from the stream pointed to by <i>stream</i> .
gamma	math.h	double gamma(double <i>x</i> );	Computes the Gamma Function
getc <sup>1</sup>	stdio.h	int getc(FILE *stream);	Reads a single character from the input <i>stream</i> .
getchar <sup>1</sup>	stdio.h	int getchar(void);	Reads a single character from stdin.

Table 32. Standard C Library Functions (continued)

Function	System Include File	Function Prototype	Description
getenv	stdlib.h	char *getenv(const char *varname);	Searches environment variables for <i>varname</i> .
gets	stdio.h	char *gets(char *buffer);	Reads a string from <i>stdin</i> , and stores it in <i>buffer</i> .
getwc <sup>6</sup>	stdio.h wchar.h	wint_t getwc(FILE *stream);	Reads the next multibyte character from <i>stream</i> , converts it to a wide character and advances the associated file position indicator for <i>stream</i> .
getwchar <sup>6</sup>	wchar.h	wint_t getwchar(void);	Reads the next multibyte character from stdin, converts it to a wide character, and advances the associated file position indicator for stdin.
gmtime	time.h	struct tm *gmtime(const time_t *time);	Converts a <i>time</i> value to a structure of type tm.
gmtime_r	time.h	struct tm *gmtime_r (const time_t *timer, struct tm *result);	Converts a <i>timer</i> value to a structure of type tm. (Restartable version of gmtime.)
hypot	math.h	double hypot(double side1, double side2);	Calculates the hypotenuse of a right-angled triangle with sides of length <i>side1</i> and <i>side2</i> .
isalnum	ctype.h	int isalnum(int c);	Tests if $c$ is alphanumeric.
isalpha	ctype.h	int isalpha(int c);	Tests if <i>c</i> is alphabetic.
isascii	ctype.h	int isascii(int c);	Tests if <i>c</i> is within the 7-bit US-ASCII range.
iscntrl	ctype.h	int iscntrl(int c);	Tests if $c$ is a control character.
isdigit	ctype.h	int isdigit(int c);	Tests if c is a decimal digit.
isgraph	ctype.h	int isgraph(int c);	Tests if <i>c</i> is a printable character excluding the space.
islower	ctype.h	int islower(int c);	Tests if $c$ is a lowercase letter.
isprint	ctype.h	int isprint(int c);	Tests if <i>c</i> is a printable character including the space.
ispunct	ctype.h	int ispunct(int c);	Tests if <i>c</i> is a punctuation character.
isspace	ctype.h	int isspace(int c);	Tests if <i>c</i> is a whitespace character.
isupper	ctype.h	int isupper(int $c$ );	Tests if <i>c</i> is an uppercase letter.
iswalnum <sup>4</sup>	wctype.h	int iswalnum (wint_t wc);	Checks for any alphanumeric wide character.
iswalpha <sup>4</sup>	wctype.h	int iswalpha (wint_t wc);	Checks for any alphabetic wide character.
iswcntrl <sup>4</sup>	wctype.h	int iswcntrl (wint_t wc);	Tests for any control wide character.

Table 32. Standard C Library Functions (continued)

Function	System Include File	Function Prototype	Description
iswctype <sup>4</sup>	wctype.h	<pre>int iswctype(wint_t wc,     wctype_t wc_prop);</pre>	Determines whether or not the wide character wc has the property wc_prop.
iswdigit <sup>4</sup>	wctype.h	int iswdigit (wint_t wc);	Checks for any decimal-digit wide character.
iswgraph <sup>4</sup>	wctype.h	int iswgraph (wint_t wc);	Checks for any printing wide character except for the wide-character space.
iswlower <sup>4</sup>	wctype.h	int iswlower (wint_t wc);	Checks for any lowercase wide character.
iswprint <sup>4</sup>	wctype.h	int iswprint (wint_t wc);	Checks for any printing wide character.
iswpunct <sup>4</sup>	wctype.h	int iswpunct (wint_t wc);	Test for a wide non-alphanumeric, non-space character.
iswspace <sup>4</sup>	wctype.h	int iswspace (wint_t wc);	Checks for any wide character that corresponds to an implementation-defined set of wide characters for which iswalnum is false.
iswupper <sup>4</sup>	wctype.h	int iswupper (wint_t wc);	Checks for any uppercase wide character.
iswxdigit <sup>4</sup>	wctype.h	int iswxdigit (wint_t wc);	Checks for any hexadecimal digit character.
isxdigit <sup>4</sup>	wctype.h	int isxdigit(int c);	Tests if <i>c</i> is a hexadecimal digit.
ј0	math.h	double j0(double x);	Calculates the Bessel function value of the first kind of order 0.
j1	math.h	double j1(double <i>x</i> );	Calculates the Bessel function value of the first kind of order 1.
jn	math.h	double jn(int $n$ , double $x$ );	Calculates the Bessel function value of the first kind of order <i>n</i> .
labs	stdlib.h	long int labs(long int n);	Calculates the absolute value of <i>n</i> .
ldexp	math.h	double ldexp(double <i>x</i> , int <i>exp</i> );	Returns the value of $x$ multiplied by (2 to the power of $exp$ ).
ldiv	stdlib.h	ldiv_t ldiv(long int numerator, long int denominator);	Calculates the quotient and remainder of numerator/denominator.
localeconv	locale.h	struct lconv *localeconv(void);	Formats numeric quantities in struct lconv according to the current locale.
localtime	time.h	struct tm *localtime(const time_t *timeval);	Converts <i>timeval</i> to a structure of type tm.

Table 32. Standard C Library Functions (continued)

Function	System Include File	Function Prototype	Description
localtime_r	time.h	struct tm *localtime_r (const time_t *timeval, struct tm *result);	Converts a <i>timer</i> value to a structure of type <i>tm</i> . (Restartable version of localtime.)
log	math.h	double log(double <i>x</i> );	Calculates the natural logarithm of <i>x</i> .
log10	math.h	double log10(double <i>x</i> );	Calculates the base 10 logarithm of <i>x</i> .
longjmp	setjmp.h	void longjmp(jmp_buf env, int value);	Restores a stack environment previously set in <i>env</i> by the setjmp function.
malloc	stdlib.h	void *malloc(size_t size);	Reserves a block of storage.
mblen	stdlib.h	<pre>int mblen(const char *string, size_t n);</pre>	Determines the length of a multibyte character <i>string</i> .
mbrlen <sup>4</sup>	wchar.h	<pre>int mbrlen (const char *s, size_t n, mbstate_t *ps);</pre>	Determines the length of a multibyte character. (Restartable version of mblen.)
mbrtowc <sup>4</sup>	wchar.h	int mbrtowc (wchar_t *pwc, const char *s, size_t n, mbstate_t *ps);	Convert a multibyte character to a wide character (Restartable version of mbtowc.)
mbsinit <sup>4</sup>	wchar.h	int mbsinit (const mbstate_t *ps);	Test state object *ps for initial state.
mbsrtowcs <sup>4</sup>	wchar.h	size_t mbsrtowc (wchar_t *dst, const char **src, size_t len, mbstate_t *ps);	Convert multibyte string to a wide character string. (Restartable version of mbstowcs.)
mbstowcs	stdlib.h	size_t mbstowcs(wchar_t *pwc, const char *string, size_t n);	Converts the multibyte characters in <i>string</i> to their corresponding wchar_t codes, and stores not more than <i>n</i> codes in <i>pwc</i> .
mbtowc	stdlib.h	<pre>int mbtowc(wchar_t *pwc, const char *string, size_t n);</pre>	Stores the wchar_t code corresponding to the first <i>n</i> bytes of multibyte character <i>string</i> into the wchar_t character <i>pwc</i> .
memchr	string.h	<pre>void *memchr(const void *buf, int c, size_t count);</pre>	Searches the first <i>count</i> bytes of <i>buf</i> for the first occurrence of <i>c</i> converted to an unsigned character.
memcmp	string.h	<pre>int memcmp(const void *buf1, const void *buf2, size_t count);</pre>	Compares up to <i>count</i> bytes of <i>buf1</i> and <i>buf2</i> .
memcpy	string.h	<pre>void *memcpy(void *dest, const void *src, size_t count);</pre>	Copies count bytes of src to dest.
memmove	string.h	<pre>void *memmove(void *dest, const void *src, size_t count);</pre>	Copies <i>count</i> bytes of <i>src</i> to <i>dest</i> . Allows copying between objects that overlap.

Table 32. Standard C Library Functions (continued)

Function	System Include File	Function Prototype	Description
memset	string.h	<pre>void *memset(void *dest, int c, size_t count);</pre>	Sets <i>count</i> bytes of <i>dest</i> to a value <i>c</i> .
mktime	time.h	time_t mktime(struct tm *time);	Converts local <i>time</i> into calendar time.
modf	math.h	double modf(double <i>x</i> , double * <i>intptr</i> );	Breaks down the floating-point value <i>x</i> into fractional and integral parts.
nl_langinfo <sup>4</sup>	langinfo.h	char *nl_langinfo(nl_item item);	Retrieve from the current locale the string that describes the requested information specified by <i>item</i> .
perror	stdio.h	<pre>void perror(const char *string);</pre>	Prints an error message to stderr.
pow	math.h	double pow(double <i>x</i> , double <i>y</i> );	Calculates the value <i>x</i> to the power <i>y</i> .
printf	stdio.h	<pre>int printf(const char *format-string, arg-list);</pre>	Formats and prints characters and values to stdout.
putc <sup>1</sup>	stdio.h	int putc(int c, FILE *stream);	Prints <i>c</i> to the output <i>stream</i> .
putchar <sup>1</sup>	stdio.h	int putchar(int c);	Prints <i>c</i> to stdout.
putenv	stdlib.h	int *putenv(const char *varname);	Sets the value of an environment variable by altering an existing variable or creating a new one.
puts	stdio.h	<pre>int puts(const char *string);</pre>	Prints a string to stdout.
putwc <sup>6</sup>	stdio.h wchar.h	wint_t putwchar(wchar_t wc, FILE *stream);	Converts the wide character <i>wc</i> to a multibyte character, and writes it to the stream at the current position.
putwchar <sup>6</sup>	wchar.h	wint_t putwchar(wchar_t wc);	Converts the wide character <i>wc</i> to a multibyte character and writes it to stdout.
qsort	stdlib.h	<pre>void qsort(void *base, size_t num, size_t width, int(*compare)(const void *element1, const void *element2));</pre>	Performs a quick sort of an array of <i>num</i> elements, each of <i>width</i> bytes in size.
raise	signal.h	int raise(int sig);	Sends the signal <i>sig</i> to the running program.
rand	stdlib.h	int rand(void);	Returns a pseudo-random integer.
rand_r	stdlib.h	int rand_r(void);	Returns a pseudo-random integer. (Restartable version)
realloc	stdlib.h	void *realloc(void *ptr, size_t size);	Changes the <i>size</i> of a previously reserved storage block.

Table 32. Standard C Library Functions (continued)

Function	System Include File	Function Prototype	Description
regcomp	regex.h	int regcomp(regex_t *preg, const char *pattern, int cflags);	Compiles the source regular expression pointed to by <i>pattern</i> into an executable version and stores it in the location pointed to by <i>preg</i> .
regerror	regex.h	size_t regerror(int errcode, const regex_t *preg, char *errbuf, size_t errbuf_size);	Finds the description for the error code <i>errcode</i> for the regular expression <i>preg</i> .
regexec	regex.h	<pre>int regexec(const regex_t *preg, const char *string, size_t nmatch, regmatch_t *pmatch, int eflags);</pre>	Compares the null-ended string <i>string</i> against the compiled regular expression <i>preg</i> to find a match between the two.
regfree	regex.h	void regfree(regex_t *preg);	Frees any memory that was allocated by regcomp to implement the regular expression <i>preg</i> .
remove	stdio.h	int remove(const char *filename);	Deletes the file specified by <i>filename</i> .
rename	stdio.h	int rename(const char *oldname, const char *newname);	Renames the specified file.
rewind <sup>1</sup>	stdio.h	void rewind(FILE *stream);	Repositions the file pointer associated with <i>stream</i> to the beginning of the file.
scanf	stdio.h	int scanf(const char *format-string, arg-list);	Reads data from stdin into locations given by <i>arg-list</i> .
setbuf	stdio.h	void setbuf(FILE *stream, char *buffer);	Controls buffering for stream.
setjmp	setjmp.h	int setjmp(jmp_buf env);	Saves a stack environment that can be subsequently restored by longjmp.
setlocale	locale.h	char *setlocale(int category, const char *locale);	Changes or queries variables defined in the <i>locale</i> .
setvbuf	stdio.h	<pre>int setvbuf(FILE *stream,   char *buf, int type, size_t   size);</pre>	Controls buffering and buffer size for stream.
signal	signal.h	void(*signal (int sig, void(*func)(int))) (int);	Registers func as a signal handler for the signal sig.
sin	math.h	double sin(double <i>x</i> );	Calculates the sine of $x$ .
sinh	math.h	double sinh(double x);	Calculates the hyperbolic sine of <i>x</i> .
snprintf	stdio.h	<pre>int snprintf(char *outbuf, size_t n, const char*,)</pre>	Same as sprintf except that the function will stop after n characters have been written to outbuf.

Table 32. Standard C Library Functions (continued)

Function	System Include File	Function Prototype	Description
sprintf	stdio.h	<pre>int sprintf(char *buffer, const char *format-string, arg-list);</pre>	Formats and stores characters and values in <i>buffer</i> .
sqrt	math.h	double sqrt(double <i>x</i> );	Calculates the square root of <i>x</i> .
srand	stdlib.h	void srand(unsigned int seed);	Sets the <i>seed</i> for the pseudo-random number generator.
sscanf	stdio.h	int sscanf(const char *buffer, const char *format, arg-list);	Reads data from <i>buffer</i> into the locations given by <i>arg-list</i> .
strcasecmp	strings.h	int srtcasecmp(const char *string1, const char *string2);	Compares strings without case sensitivity.
strcat	string.h	char *strcat(char *string1, const char *string2);	Concatenates string2 to string1.
strchr	string.h	char *strchr(const char *string, int c);	Locates the first occurrence of <i>c</i> in <i>string</i> .
strcmp	string.h	<pre>int strcmp(const char *string1, const char *string2);</pre>	Compares the value of <i>string1</i> to <i>string2</i> .
strcoll	string.h	<pre>int strcoll(const char *string1, const char *string2);</pre>	Compares two strings using the collating sequence in the current locale.
strcpy	string.h	char *strcpy(char *string1, const char *string2);	Copies string2 into string1.
strcspn	string.h	<pre>size_t strcspn(const char *string1, const char *string2);</pre>	Returns the length of the initial substring of <i>string1</i> consisting of characters not contained in <i>string2</i> .
strerror	string.h	char *strerror(int errnum);	Maps the error number in errnum to an error message string.
strfmon <sup>4</sup>	wchar.h	int strfmon (char *s, size_t maxsize, const char *format,);	Converts monetary value to string.
strftime	time.h	size_t strftime (char *dest, size_t maxsize, const char *format, const struct tm *timeptr);	Stores characters in an array pointed to by <i>dest</i> , according to the string determined by <i>format</i> .
strlen	string.h	size_t strlen(const char *string);	Calculates the length of <i>string</i> .
strncasecmp	strings.h	int srtncasecmp(const char *string1, const char *string2, size_t count);	Compares strings without case sensitivity.

Table 32. Standard C Library Functions (continued)

Function	System Include File	Function Prototype	Description
strncat	string.h	char *strncat(char *string1, const char *string2, size_t count);	Concatenates up to <i>count</i> characters of <i>string2</i> to <i>string1</i> .
strncmp	string.h	int strncmp(const char *string1, const char *string2, size_t count);	Compares up to <i>count</i> characters of <i>string1</i> and <i>string2</i> .
strncpy	string.h	char *strncpy(char *string1, const char *string2, size_t count);	Copies up to <i>count</i> characters of <i>string2</i> to <i>string1</i> .
strpbrk	string.h	char *strpbrk(const char *string1, const char *string2);	Locates the first occurrence in <i>string1</i> of any character in <i>string2</i> .
strptime <sup>4</sup>	time.h	char *strptime (const char *buf, const char *format, struct tm *tm);	Date and time conversion
strrchr	string.h	char *strrchr(const char *string, int c);	Locates the last occurrence of <i>c</i> in <i>string</i> .
strspn	string.h	<pre>size_t strspn(const char *string1, const char *string2);</pre>	Returns the length of the initial substring of <i>string1</i> consisting of characters contained in <i>string2</i> .
strstr	string.h	char *strstr(const char *string1, const char *string2);	Returns a pointer to the first occurrence of <i>string2</i> in <i>string1</i> .
strtod	stdlib.h	double strtod(const char *nptr, char **endptr);	Converts <i>nptr</i> to a double precision value.
strtok	string.h	char *strtok(char *string1, const char *string2);	Locates the next token in <i>string1</i> delimited by the next character in <i>string2</i> .
strtok_r	string.h	char *strtok_r(char *string, const char *seps, char **lasts);	Locates the next token in string delimited by the next character in seps. (Restartable version of strtok.)
strtol	stdlib.h	long int strtol(const char *nptr, char **endptr, int base);	Converts <i>nptr</i> to a signed long integer.
strtoul	stdlib.h	unsigned long int strtoul(const char *string1, char **string2, int base);	Converts <i>string1</i> to an unsigned long integer.
strxfrm	string.h	size_t strxfrm(char *string1, const char *string2, size_t count);	Converts <i>string2</i> and places the result in <i>string1</i> . The conversion is determined by the program's current locale.
swprintf	wchar.h	<pre>int swprintf(wchar_t *wcsbuffer, size_t n, const wchar_t *format, arg-list);</pre>	Formats and stores a series of wide characters and values into the wide-character buffer wcsbuffer.

Table 32. Standard C Library Functions (continued)

Function	System Include File	Function Prototype	Description
swscanf	wchar.h	int swscanf (const wchar_t *buffer, const wchar_t *format, arg-list)	Reads data from <i>buffer</i> into the locations given by <i>arg-list</i> .
system	stdlib.h	<pre>int system(const char *string);</pre>	Passes <i>string</i> to the system command analyzer.
tan	math.h	double tan(double x);	Calculates the tangent of <i>x</i> .
tanh	math.h	double tanh(double <i>x</i> );	Calculates the hyperbolic tangent of <i>x</i> .
time	time.h	time_t time(time_t *timeptr);	Returns the current calendar time.
tmpfile	stdio.h	FILE *tmpfile(void);	Creates a temporary binary file and opens it.
tmpnam	stdio.h	char *tmpnam(char *string);	Generates a temporary file name.
toascii	ctype.h	int toascii(int c);	Converts <i>c</i> to a character in the 7-bit US-ASCII character set.
tolower	ctype.h	int tolower(int c);	Converts <i>c</i> to lowercase.
toupper	ctype.h	int toupper(int c);	Converts <i>c</i> to uppercase.
towctrans	wctype.h	wint_t towctrans(wint_t wc, wctrans_t desc);	Translates the wide character <i>wc</i> based on the mapping described by <i>desc</i> .
towlower <sup>4</sup>	wctype.h	wint_t towlower (wint_t wc);	Converts uppercase letter to lowercase letter.
towupper <sup>4</sup>	wctype.h	wint_t towupper (wint_t wc);	Converts lowercase letter to uppercase letter.
ungetc <sup>1</sup>	stdio.h	int ungetc(int c, FILE *stream);	Pushes <i>c</i> back onto the input <i>stream</i> .
ungetwc <sup>6</sup>	stdio.h wchar.h	wint_t ungetwc(wint_t wc, FILE *stream);	Pushes the wide character <i>wc</i> back onto the input stream.
va_arg	stdarg.h	<pre>var_type va_arg(va_list arg_ptr, var_type);</pre>	Returns the value of one argument and modifies <i>arg_ptr</i> to point to the next argument.
va_end	stdarg.h	<pre>void va_end(va_list arg_ptr);</pre>	Facilitates normal return from variable argument list processing.
va_start	stdarg.h	void va_start(va_list arg_ptr, variable_name);	Initializes arg_ptr for subsequent use by va_arg and va_end.
vfprintf	stdio.h stdarg.h	<pre>int vfprintf(FILE *stream, const char *format, va_list arg_ptr);</pre>	Formats and prints characters to the output <i>stream</i> using a variable number of arguments.
vfscanf	stdio.h stdarg.h	int vfscanf(FILE *stream, const char *format, va_list arg_ptr);	Reads data from a specified stream into locations given by a variable number of arguments.

Table 32. Standard C Library Functions (continued)

Function	System Include File	Function Prototype	Description
vfwprintf <sup>6</sup>	stdarg.h stdio.h wchar.h	<pre>int vfwprintf(FILE  *stream, const wchar_t  *format, va_list arg);</pre>	Equivalent to fwprintf, except that the variable argument list is replaced by <i>arg</i> .
vfwscanf	stdio.h stdarg.h	int vfwscanf(FILE  *stream, const wchar_t  *format, va_list arg_ptr);	Reads wide data from a specified stream into locations given by a variable number of arguments.
vprintf	stdio.h stdarg.h	<pre>int vprintf(const char *format, va_list arg_ptr);</pre>	Formats and prints characters to stdout using a variable number of arguments.
vscanf	stdio.h stdarg.h	<pre>int vscanf(const char *format, va_list arg_ptr);</pre>	Reads data from stdin into locations given by a variable number of arguments.
vsprintf	stdio.h stdarg.h	<pre>int vsprintf(char *target-string, const char *format, va_list arg_ptr);</pre>	Formats and stores characters in a buffer using a variable number of arguments.
vsnprintf	stdio.h	<pre>int vsnprintf(char *outbuf, size_t n, const char*, va_list);</pre>	Same as vsprintf except that the function will stop after n characters have been written to outbuf.
vsscanf	stdio.h stdarg.h	int vsscanf(const char*buffer, const char *format, va_list arg_ptr);	Reads data from a buffer into locations given by a variable number of arguments.
vswprintf	stdarg.h wchar.h	<pre>int vswprintf(wchar_t *wcsbuffer, size_t n, const wchar_t *format, va_list arg);</pre>	Formats and stores a series of wide characters and values in the buffer <i>wcsbuffer</i> .
vswscanf	stdio.h wchar.h	int vswscanf(const wchar_t *buffer, const wchar_t *format, va_list arg_ptr);	Reads wide data from a buffer into locations given by a variable number of arguments.
vwprintf <sup>6</sup>	stdarg.h wchar.h	<pre>int vwprintf(const   wchar_t *format, va_list   arg);</pre>	Equivalent to wprintf, except that the variable arument list is replaced by <i>arg</i> .
vwscanf	stdio.h wchar.h	<pre>int vwscanf(const wchar_t *format, va_list arg_ptr);</pre>	Reads wide data from stdin into locations given by a variable number of arguments.
wcrtomb <sup>4</sup>	wchar.h	int wcrtomb (char *s, wchar_t wchar, mbstate_t *pss);	Converts a wide character to a multibyte character. (Restartable version of wctomb.)
wcscat	wcstr.h	<pre>wchar_t *wcscat(wchar_t *string1, const wchar_t *string2);</pre>	Appends a copy of the string pointed to by <i>string2</i> to the end of the string pointed to by <i>string1</i> .
wcschr	wcstr.h	wchar_t *wcschr(const wchar_t *string, wchar_t character);	Searches the wide-character string pointed to by <i>string</i> for the occurrence of <i>character</i> .

Table 32. Standard C Library Functions (continued)

Function	System Include File	Function Prototype	Description
wcscmp	wcstr.h	int wcscmp(const wchar_t *string1, const wchar_t *string2);	Compares two wide-character strings, *string1 and *string2.
wcscoll <sup>4</sup>	wchar.h	int wcscoll (const wchar_t *wcs1, const wchar_t *wcs2);	Compares two wide-character strings using the collating sequence in the current locale.
wcscpy	wcstr.h	<pre>wchar_t *wcscpy(wchar_t *string1, const wchar_t *string2);</pre>	Copies the contents of *string2 (including the ending wchar_t null character) into *string1.
wcscspn	wcstr.h	size_t wcscspn(const wchar_t *string1, const wchar_t *string2);	Determines the number of wchar_t characters in the initial segment of the string pointed to by *string1 that do not appear in the string pointed to by *string2.
wcsftime	wchar.h	size_t wcsftime(wchar_t *wdest, size_t maxsize, const wchar_t *format, const struct tm *timeptr);	Converts the time and date specification in the <i>timeptr</i> structure into a wide-character string.
wcslen	wcstr.h	size_t wcslen(const wchar_t *string);	Computes the number of wide-characters in the string pointed to by <i>string</i> .
wcslocaleconv	locale.h	struct wcslconv *wcslocaleconv(void);	Formats numeric quantities in struct wcslconv according to the current locale.
wcsncat	wcstr.h	<pre>wchar_t *wcsncat(wchar_t *string1, const wchar_t *string2, size_t count);</pre>	Appends up to <i>count</i> wide characters from <i>string2</i> to the end of <i>string1</i> , and appends a wchar_t null character to the result.
wcsncmp	wcstr.h	<pre>int wcsncmp(const wchar_t *string1, const wchar_t *string2, size_t count);</pre>	Compares up to <i>count</i> wide characters in <i>string1</i> to <i>string2</i> .
wcsncpy	wcstr.h	<pre>wchar_t *wcsncpy(wchar_t *string1, const wchar_t *string2, size_t count);</pre>	Copies up to <i>count</i> wide characters from <i>string2</i> to <i>string1</i> .
wcspbrk	wcstr.h	wchar_t *wcspbrk(const wchar_t *string1, const wchar_t *string2);	Locates the first occurrence in the string pointed to by <i>string1</i> of any wide characters from the string pointed to by <i>string2</i> .
wcsptime	wchar.h	wchar_t *wcsptime ( const wchar_t *buf, const wchar_t *format, struct tm *tm );	Date and time conversion. Equivalent to strptime(), except that it uses wide characters.
wcsrchr	wcstr.h	<pre>wchar_t *wcsrchr(const wchar_t *string, wchar_t character);</pre>	Locates the last occurrence of <i>character</i> in the string pointed to by <i>string</i> .

Table 32. Standard C Library Functions (continued)

Function	System Include File	Function Prototype	Description
wcsrtombs <sup>4</sup>	wchar.h	size_t wcsrtombs (char *dst, const wchar_t **src, size_t len, mbstate_t *ps);	Converts wide character string to multibyte string. (Restartable version of wcstombs.)
wcsspn	wchar.h	size_t wcsspn(const wchar_t *string1, const wchar_t *string2);	Computes the number of wide characters in the initial segment of the string pointed to by <i>string1</i> , which consists entirely of wide characters from the string pointed to by <i>string2</i> .
wcsstr	wchar.h	wchar_t *wcsstr(const wchar_t *wcs1, const wchar_t *wcs2);	Locates the first occurrence of wcs2 in wcs1.
wcstod	wchar.h	double wcstod(const wchar_t *nptr, wchar_t **endptr);	Converts the initial portion of the wide-character string pointed to by <i>nptr</i> to a double value.
wcstok	wchar.h	wchar_t *wcstok(wchar_t *wcs1, const wchar_t *wcs2, wchar_t **ptr)	Breaks <i>wcs1</i> into a sequence of tokens, each of which is delimited by a wide character from the wide string pointed to by <i>wcs2</i> .
wcstol	wchar.h	long int wcstol(const wchar_t *nptr, wchar_t **endptr, int base);	Converts the initial portion of the wide-character string pointed to by <i>nptr</i> to a long integer value.
wcstombs	stdlib.h	size_t wcstombs(char *dest, const wchar_t *string, size_t count);	Converts the wchar_t <i>string</i> into a multibyte string <i>dest</i> .
wcstoul	wchar.h	unsigned long int wcstoul(const wchar_t *nptr, wchar_t **endptr, int base);	Converts the initial portion of the wide-character string pointed to by <i>nptr</i> to an unsigned long integer value.
wcsxfrm <sup>4</sup>	wchar.h	size_t wcsxfrm (wchar_t *wcs1, const wchar_t *wcs2, size_t n);	Transforms a wide-character string to values which represent character collating weights and places the resulting wide-character string into an array.
wctob	stdarg.h wchar.h	int wctob(wint_t wc);	Determines whether <i>wc</i> corresponds to a member of the extended character set whose multibyte character representation is a single byte when in the initial shift state.
wctomb	stdlib.h	int wctomb(char *string, wchar_t character);	Converts the wchar_t value of <i>character</i> into a multibyte <i>string</i> .

Table 32. Standard C Library Functions (continued)

Function	System Include File	Function Prototype	Description
wctrans	wctype.h	wctrans_t wctrans(const char *property);	Constructs a value with type wctrans_t that describes a mapping between wide characters identified by the string argument property.
wctype <sup>4</sup>	wchar.h	wctype_t wctype (const char *property);	Obtains handle for character property classification.
wcwidth	wchar.h	<pre>int wcswidth(const wchar_t *pwcs, size_t n);</pre>	Determine the display width of a wide character string.
wmemchr	wchar.h	wchar_t *wmemchr(const wchar_t *s, wchar_t c, size_t n);	Locates the first occurrence of <i>c</i> in the initial <i>n</i> wide characters of the object pointed to by <i>s</i> .
wmemcmp	wchar.h	int wmemcmp(const wchar_t *s1, const wchar_t *s2, size_t n);	Compares the first <i>n</i> wide characters of the object pointed to by <i>s</i> 1 to the first <i>n</i> characters of the object pointed to by <i>s</i> 2.
wmemcpy	wchar.h	<pre>wchar_t *wmemcpy(wchar_t *s1, const wchar_t *s2, size_t n);</pre>	Copies <i>n</i> wide characters from the object pointed to by <i>s</i> 2 to the object pointed to by <i>s</i> 1.
wmemmove	wchar.h	wchar_t *wmemmove(wchar_t *s1, const wchar_t *s2, size_t n);	Copies <i>n</i> wide characters from the object pointed to by <i>s</i> 2 to the object pointed to by <i>s</i> 1.
wmemset	wchar.h	wchar_t *wmemset(wchar_t *s, wchar_t c, size_t n);	Copies the value of <i>c</i> into each of the first <i>n</i> wide chracters of the object pointed to by <i>s</i> .
wprintf <sup>6</sup>	wchar.h	<pre>int wprintf(const   wchar_t *format, arg-list);</pre>	Equivalent to fwprintf with the argument stdout interposed before the arguments to wprintf.
wscanf <sup>6</sup>	wchar.h	<pre>int wscanf(const wchar_t *format, arg-list);</pre>	Equivalent to fwscanf with the argument stdin interposed before the arguments of wscanf.
y0	math.h	double y0(double x);	Calculates the Bessel function value of the second kind of order 0.
y1	math.h	double y1(double x);	Calculates the Bessel function value of the second kind of order 1.
yn	math.h	double yn(int $n$ , double $x$ );	Calculates the Bessel function value of the second kind of order <i>n</i> .

Table 32. Standard C Library Functions (continued)

	System		
Function	Include File	Function Prototype	Description
<b>Note:</b> <sup>1</sup> This function is not supported for files opened with type=record.			
<b>Note:</b> <sup>2</sup> This function is not supported for files opened with type=record and mode=ab+,			
rb+, or wb+.		_	
Note: <sup>3</sup> The ILE C co	ompiler only	supports fully buffered and	d line-buffered streams. Since a
		ecord length of the opened	
line-buffered streams	s are supporte	ed in the same way. The se	tbuf() and setvbuf()
functions have no ef	fect.	•	
<b>Note:</b> <sup>4</sup> This function is not available when LOCALETYPE(*CLD) is specified on the			
compilation commar	nd.		
Note: 5 This function	n is available	only when SYSIFCOPT(*IF	SIO) is specified on the
CRTCMOD or CRTB	NDC comma	nd.	_
Note: 6 This function	n is not availa	ble when either LOCALE	ГҮРЕ(*CLD) or
SYSIFCOPT(*NOIFS)	IO) is specifie	d on the compilation comr	nand.

### **ILE C Library Extensions to C Library Functions Table**

This table briefly describes all the ILE C library extensions, listed in alphabetical order. This table provides the include file name, and the function prototype for each function.

Table 33. ILE C Library Extensions

Function	System Include file	Function prototype	Description
_C_Get _Ssn_Handle	stdio.h	_SSN_Handle_T _C_Get_Ssn_Handle (void);	Returns a handle to the C session for use with DSM APIs.
_C_TS _malloc64	stdlib.h	<pre>void *_C_TS_malloc64(unsigned long long int);</pre>	Same as _C_TS_malloc, but takes an unsigned long long int so the user can ask for more than 2 GB of storage on a single request.
_C_TS _malloc_info	mallocinfo.h	<pre>int _C_TS_malloc_info(struct   _C_mallinfo_t *output_record, size_t   sizeofoutput);</pre>	Returns current memory usage information.
_C_TS _malloc_debug	mallocinfo.h	<pre>int _C_TS_malloc_debug(unsigned int dump_level, unsigned int verify_level, struct _C_mallinfo_t *output_record, size_t sizeofoutput);</pre>	Returns the same information as _C_TS_malloc_info, plus produces a spool file of detailed information about the memory structure used by C_TS_malloc functions.
_GetExcData	signal.h	void _GetExcData (_INTRPT_Hndlr_Parms_T *parms);	Retrieves information about an exception from within a signal handler.
QXXCHGDA	xxdtaa.h	<pre>void QXXCHGDA(_DTAA_NAME_T   dtaname, short int offset, short int len, char *dtaptr);</pre>	Changes the OS/400 data area specified on <i>dtaname</i> using the data pointed to by <i>dtaptr</i> .
QXXDTOP	xxcvt.h	void QXXDTOP(unsigned char *pptr, int digits, int fraction, double value);	Converts a double value to a packed decimal value with digits total digits and fraction fractional digits.

Table 33. ILE C Library Extensions (continued)

Function	System Include file	Function prototype	Description
QXXDTOZ	xxcvt.h	void QXXDTOZ(unsigned char *zptr, int digits, int fraction, double value);	Converts a double value to a zoned decimal value with <i>digits</i> total digits and <i>fraction</i> fractional digits.
QXXITOP	xxcvt.h	void QXXITOP(unsigned char *pptr, int digits, int fraction, int value);	Converts an integer value to a packed decimal value.
QXXITOZ	xxcvt.h	void QXXITOZ(unsigned char *zptr, int digits, int fraction, int value);	Converts an integer value to a zoned decimal value.
QXXPTOD	xxcvt.h	double QXXPTOD(unsigned char *pptr, int digits, int fraction );	Converts a packed decimal number to a double value with <i>digits</i> total digits and <i>fraction</i> fractional digits.
QXXPTOI	xxcvt.h	int QXXPTOI(unsigned char *pptr, int digits, int fraction );	Converts a packed decimal number to an integer value with <i>digits</i> total digits and <i>fraction</i> fractional digits.
QXXRTVDA	xxdtaa.h	<pre>void QXXRTVDA(_DTAA_NAME_T   dtaname, short int offset, short int len, char *dtaptr);</pre>	Retrieves a copy of the OS/400 data area specified on <i>dtaname</i> .
QXXZTOD	xxcvt.h	double QXXZTOD(unsigned char *zptr, int digits, int fraction );	Converts a zoned decimal number to a double value with <i>digits</i> total digits and <i>fraction</i> fractional digits.
QXXZTOI	xxcvt.h	int QXXZTOI(unsigned char *zptr, int digits, int fraction );	Converts a zoned decimal value to an integer value with <i>digits</i> total digits and <i>fraction</i> fractional digits.
_Racquire	recio.h	int _Racquire(_RFILE *fp, char *dev);	Prepares a device for record I/O operations.
_Rclose	recio.h	int _Rclose(_RFILE *fp);	Closes a file that is opened for record I/O operations.
_Rcommit	recio.h	int _Rcommit(char *cmtid);	Completes the current transaction, and establishes a new commitment boundary.
_Rdelete	recio.h	_RIOFB_T *_Rdelete(_RFILE *fp);	Deletes the currently locked record.
_Rdevatr	xxfdbk.h recio.h	_XXDEV_ATR_T *_Rdevatr(_RFILE *fp, char *pgmdev);	Returns a pointer to a copy of the device attributes feedback area for the file referenced by <i>fp</i> and the device <i>pgmdev</i> .
_Rfeod	recio.h	int _Rfeod(_RFILE *fp);	Forces an end-of-file condition for the file referenced by <i>fp</i> .
_Rfeov	recio.h	int _Rfeov(_RFILE *fp);	Forces an end-of-volume condition for the tape file referenced by <i>fp</i> .
_Rformat	recio.h	void Rformat(_RFILE *fp, char *fmt);	Sets the record format to <i>fmt</i> for the file referenced by <i>fp</i> .

Table 33. ILE C Library Extensions (continued)

Function	System Include file	Function prototype	Description
_Rindara	recio.h	void _Rindara (_RFILE *fp, char *indic_buf);	Sets up the separate indicator area to be used for subsequent record I/O operations.
_Riofbk	recio.h xxfdbk.h	_XXIOFB_T *_Riofbk(_RFILE *fp);	Returns a pointer to a copy of the I/O feedback area for the file referenced by <i>fp</i> .
_Rlocate	recio.h	_RIOFB_T *_Rlocate(_RFILE *fp, void *key, int klen_rrn, int opts);	Positions to the record in the file associated with <i>fp</i> and specified by the <i>key</i> , <i>klen_rrn</i> and <i>opt parameters</i> .
_Ropen	recio.h	_RFILE *_Ropen(const char *filename, const char *mode);	Opens a file for record I/O operations.
_Ropnfbk	recio.h xxfdbk.h	_XXOPFB_T *_Ropnfbk(_RFILE *fp);	Returns a pointer to a copy of the open feedback area for the file referenced by <i>fp</i> .
_Rpgmdev	recio.h	int _Rpgmdev(_RFILE *fp, char *dev);	Sets the default program device.
_Rreadd	recio.h	_RIOFB_T *_Rreadd(_RFILE *fp, void *buf, size_t size, int opts, long rrn);	Reads a record by relative record number.
_Rreadf	recio.h	_RIOFB_T *_Rreadf(_RFILE *fp, void *buf, size_t size, int opts);	Reads the first record.
_Rreadindv	recio.h	_RIOFB_T *_Rreadindv(_RFILE *fp, void *buf, size_t size, int opts);	Reads a record from an invited device.
_Rreadk	recio.h	_RIOFB_T *_Rreadk(_RFILE *fp, void *buf, size_t size, int opts, void *key, int klen);	Reads a record by key.
_Rreadl	recio.h	_RIOFB_T *_Rreadl(_RFILE *fp, void *buf, size_t size, int opts);	Reads the last record.
_Rreadn	recio.h	_RIOFB_T *_Rreadn(_RFILE *fp, void *buf, size_t size, int opts);	Reads the next record.
_Rreadnc	recio.h	_RIOFB_T *_Rreadnc(_RFILE *fp, void *buf, size_t size);	Reads the next changed record in the subfile.
_Rreadp	recio.h	_RIOFB_T *_Rreadp(_RFILE *fp, void *buf, size_t size, int opts);	Reads the previous record.
_Rreads	recio.h	_RIOFB_T *_Rreads(_RFILE *fp, void *buf, size_t size, int opts);	Reads the same record.
_Rrelease	recio.h	int _Rrelease(_RFILE *fp, char *dev);	Makes the specified device ineligible for record I/O operations.
_Rrlslck	recio.h	int _Rrlslck(_RFILE *fp);	Releases the currently locked record.
_Rrollbck	recio.h	int _Rrollbck(void);	Reestablishes the last commitment boundary as the current commitment boundary.
_Rupdate	recio.h	_RIOFB_T *_Rupdate(_RFILE *fp, void *buf, size_t size);	Writes to the record that is currently locked for update.
_Rupfb	recio.h	_RIOFB_T *_Rupfb(_RFILE *fp);	Updates the feedback structure with information about the last record I/O operation.

Table 33. ILE C Library Extensions (continued)

Function	System Include file	Function prototype	Description
_Rwrite	recio.h	_RIOFB_T *_Rwrite(_RFILE *fp, void *buf, size_t size);	Writes a record to the end of the file.
_Rwrited	recio.h	_RIOFB_T *_Rwrited(_RFILE *fp, void *buf, size_t size, unsigned long rrn);	Writes a record by relative record number. It only writes over deleted records.
_Rwriterd	recio.h	_RIOFB_T *_Rwriterd(_RFILE *fp, void *buf, size_t size);	Reads and writes a record.
_Rwrread	recio.h	_RIOFB_T *_Rwrread(_RFILE *fp, void *inbuf, size_t in_buf_size, void *out_buf, size_t out_buf_size);	Functions as _Rwriterd, except separate buffers may be specified for input and output data.
wcsicmp	wchar.h	<pre>intwcsicmp(const wchar_t *string1, const wchar_t *string2);</pre>	Compares wide character strings without case sensitivity.
wcsnicmp	wchar.h	intwcsnicmp(const wchar_t *string1, const wchar_t *string2, size_t count);	Compares wide character strings without case sensitivity.

### **Appendix B. Notices**

1

This information was developed for products and services offered in the U.S.A. IBM may not offer the products, services, or features discussed in this document in other countries. Consult your local IBM representative for information on the products and services currently available in your area. Any reference to an IBM product, program, or service is not intended to state or imply that only that IBM product, program, or service may be used. Any functionally equivalent product, program, or service that does not infringe any IBM intellectual property right may be used instead. However, it is the user's responsibility to evaluate and verify the operation of any non-IBM product, program, or service.

IBM may have patents or pending patent applications covering subject matter described in this document. The furnishing of this document does not give you any license to these patents. You can send license inquiries, in writing, to:

IBM Director of Licensing IBM Corporation 500 Columbus Avenue Thornwood, NY 10594-1785 U.S.A.

For license inquiries regarding double-byte (DBCS) information, contact the IBM Intellectual Property Department in your country or send inquiries, in writing, to:

IBM World Trade Asia Corporation Licensing 2-31 Roppongi 3-chome, Minato-ku Tokyo 106, Japan

The following paragraph does not apply to the United Kingdom or any other country where such provisions are inconsistent with local law: INTERNATIONAL BUSINESS MACHINES CORPORATION PROVIDES THIS PUBLICATION "AS IS" WITHOUT WARRANTY OF ANY KIND, EITHER EXPRESS OR IMPLIED, INCLUDING, BUT NOT LIMITED TO, THE IMPLIED WARRANTIES OF NON-INFRINGEMENT, MERCHANTABILITY OR FITNESS FOR A PARTICULAR PURPOSE. Some states do not allow disclaimer of express or implied warranties in certain transactions, therefore, this statement may not apply to you.

This information could include technical inaccuracies or typographical errors. Changes are periodically made to the information herein; these changes will be incorporated in new editions of the publication. IBM may make improvements and/or changes in the product(s) and/or the program(s) described in this publication at any time without notice.

Any references in this information to non-IBM Web sites are provided for convenience only and do not in any manner serve as an endorsement of those Web sites. The materials at those Web sites are not part of the materials for this IBM product and use of those Web sites is at your own risk.

Licensees of this program who wish to have information about it for the purpose of enabling: (i) the exchange of information between independently created

programs and other programs (including this one) and (ii) the mutual use of the information which has been exchanged, should contact:

IBM Corporation Software Interoperability Coordinator, Department 49XA 3605 Highway 52 N Rochester, MN 55901 U.S.A.

Such information may be available, subject to appropriate terms and conditions, including in some cases, payment of a fee.

The licensed program described in this information and all licensed material available for it are provided by IBM under terms of the IBM Customer Agreement, IBM International Program License Agreement, or any equivalent agreement between us.

This information contains examples of data and reports used in daily business operations. To illustrate them as completely as possible, the examples include the names of individuals, companies, brands, and products. All of these names are fictitious and any similarity to the names and addresses used by an actual business enterprise is entirely coincidental.

#### COPYRIGHT LICENSE:

This information contains sample application programs in source language, which illustrate programming techniques on various operating platforms. You may copy, modify, and distribute these sample programs in any form without payment to IBM, for the purposes of developing, using, marketing or distributing application programs conforming to the application programming interface for the operating platform for which the sample programs are written. These examples have not been thoroughly tested under all conditions. IBM, therefore, cannot guarantee or imply reliability, serviceability, or function of these programs. You may copy, modify, and distribute these sample programs in any form without payment to IBM for the purposes of developing, using, marketing, or distributing application programs conforming to IBM's application programming interfaces.

Each copy or any portion of these sample programs or any derivative work, must include a copyright notice as follows:

© (your company name) (year). Portions of this code are derived from IBM Corp. Sample Programs. © Copyright IBM Corp. \_enter the year or years\_. All rights reserved.

If you are viewing this information softcopy, the photographs and color illustrations may not appear.

### **Programming Interface Information**

This publication is intended to help you to write Integrated Language Environment C/C++ for OS/400 programs. It contains information necessary to use the Integrated Language Environment C/C++ for the OS/400 compiler. The ILE C/C++ Programmer's Guide primarily documents general-use programming interfaces and associated guidance information provided by the Integrated Language Environment C/C++ for the OS/400 compiler.

#### **Trademarks**

The following terms are trademarks of International Business Machines Corporation in the United States, other countries, or both:

IBM Integrated Language Environment iSeries Operating System/400 OS/400 RPG/400

Java and all Java-based trademarks and logos are trademarks or registered trademarks of Sun Microsystems, Inc. in the United States, other countries, or both.

UNIX is a registered trademark of The Open Group in the United States and other countries.

Other company, product, and service names may be trademarks or service marks of others.

#### **Bibliography**

For additional information about topics related to ILE C/C++ programming on the iSeries system, refer to the following IBM iSeries publications and iSeries Information Center topics

(http://www.ibm.com/eserver/iseries/infocenter)

- The APIs topic in the Programming category of the iSeries Information Center provides information for experienced application and system programmers who want to use the OS/400 application programming interfaces (APIs).
- Application Display Programming, SC41-5715-00, provides information about using DDS to create and maintain displays, creating and working with display files, creating online help information, using UIM to define displays, and using panel groups, records, and documents.
- The Backup and Recovery topic in the Programming category of the iSeries Information Center includes information about how to plan a backup and recovery strategy, how to back up your server, how to manage tape libraries, and how to set up disk protection for your data. It also includes information about the Backup, Recovery and Media Services plug-in to iSeries Navigator, information about recovering your server, and answers to some frequently asked questions about backup and recovery.
- Backup and Recovery, SC41-5304-07 provides general information about recovery and availability options for the iSeries server. It describes the options available on the server, compares and contrasts them, and tells where to find more information about them.
- The CL (Control Language) topic in the Programming category of the iSeries Information Center provides a description of the OS/400 control language commands.
- CL Programming, SC41-5721-06, provides a
  wide-ranging discussion of iSeries
  programming topics including a general
  discussion on objects and libraries, CL
  programming, controlling flow and
  communicating between programs, working
  with objects in CL programs, and creating CL
  programs. Other topics include predefined and
  impromptu messages and message handling,
  defining and creating user-defined commands

- and menus, application testing, including debug mode, breakpoints, traces, and display functions.
- *Standard C/C++ Library Reference*, SC09-4949-01 contains reference information for the C/C++ languages.
- Communications Management, SC41-5406-02, provides information about work management in a communications environment, communications status, tracing and diagnosing communications problems, error handling and recovery, performance, and specific line speed and subsystem storage information.
- The Files and File Systems topic in the iSeries Information Center provides information about using files in application programs.
- The Globalization topic in the Programming category of the iSeries Information Center provides information for planning, installing, configuring, and using globalization and multilingual support of the iSeries server. It also provides an explanation of the database management of multilingual data and application considerations for a multilingual system.
- *ICF Programming*, SC41-5442-00, provides information needed to write application programs that use iSeries communications and the OS/400 intersystem communications function (OS/400-ICF). It also contains information on data description specifications (DDS) keywords, system-supplied formats, return codes, file transfer support, and program examples.
- *ILE Concepts*, SC41-5606-07, explains concepts and terminology pertaining to the Integrated Language Environment<sup>®</sup> architecture of the OS/400 licensed program. Topics covered include creating modules, binding, running programs, debugging programs, and handling exceptions.
- ILE C/C++ for AS/400 MI Library Reference, SC09-2418-00, provides information on Machine Interface instructions available in the ILE C compiler that provide system-level programming capabilities.
- The Printing category of information in the iSeries Information Center provides information

- about how to plan for and configure printing functions, as well as basic printing information.
- *Printer Device Programming*, SC41-5713-06 This guide provides specific information on printing elements and concepts of the iSeries server, printer file and print spooling support, and printer connectivity.
- The Security topic in the iSeries Information Center provides information about how to set up and plan for your iSeries security, how to secure network and communications applications, and how to add highly secure cryptographic processing capability to your iSeries server. It also includes information about object signing and signature validation, identity mapping, and solutions to Internet security risks.
- ILE C/C++ for AS/400 MI Library Reference, SC09-2418-00 contains reference information for the C/C++ languages.
- iSeries Security Reference, SC41-5302-07, tells how system security support can be used to protect the system and data from being used by people who do not have the proper authorization, protect data from intentional or unintentional damage or destruction, keep security information up-to-date, and set up security on the system.
- The Systems Management topic in the iSeries Information Center provides information about the system unit control panel, starting and stopping the system, using tapes and diskettes, working with program temporary fixes, as well as handling problems.
- WebSphere Development Studio: ILE C/C++ Language Reference, SC09-7852-00 contains reference information for the C/C++ languages.
- WebSphere Development Studio: ILE C/C++ Compiler Reference, SC09-4816-02 contains reference information about using preprocessor statements, macros defined by and pragmas recognized by the ILE C/C++ compiler, command line options for both iSeries and QShell working environments, and I/O considerations for the iSeries environment.
- WebSphere Development Studio: ILE C/C++ Programmer's Guide, SC09-2712-04, provides information on how to develop applications using the ILE C language. It includes information about creating, running and debugging programs. It also includes programming considerations for interlanguage program and procedure calls, locales, handling exceptions, database, externally described and

device files. Some performance tips are also described. An appendix includes information on migrating source code from EPM C or System C to ILE C.

For more information about OS/400 programming utilities, see the following books:

- ADTS/400: Programming Development Manager, SC09-1771-00
- ADTS for AS/400: Screen Design Aid, SC09-2604-00
- ADTS for AS/400: Source Entry Utility, SC09-2605-00

## Index

Special characters  _EXBDY built-in 6 _VBDY built-in 6 _VBDY built-in 6 _C_Get_Ssn_Handle() function 57 _C_TS_malloc 181, 529 _C_TS_malloc_debug 529 _C_TS_malloc_debug() function 71 _C_TS_malloc_info() function 73 _C_TS_malloc_info() function 73 _C_TS_malloc_info() function 73 _C_TS_malloc_info() function 73 _C_TS_malloc_info() function 73 _C_TS_malloc_info() function 73 _C_TS_malloc_info() function 73 _EXBDY macro 6 _fputchar() function 111 _gevt() function 141 _GetExcData() function 145 _INTRPT_Hndlr_Parms_T 4 _itoa() function 163 _ltoa() function 163 _ltoa() function 241 _Rcommit() function 241 _Rcommit() function 244 _Rdevatr() function 244 _Rdevatr() function 244 _Rdevatr() function 246 _Rfeov() function 261 _Rformat() function 261 _Rformat() function 264 _Rindara() function 266 _Rindara() function 266 _Rindara() function 266 _Rindara() function 266
Labs 164  C. Get Ssn. Handle() function 57  C. TS_malloc 181, 529  C. TS_malloc_debug 529  C. TS_malloc_info 529  C. TS_malloc_info 529  C. TS_malloc_info fo function 73  C. TS_malloc_info fo function 73  C. TS_malloc_info fo function 73  C. TS_malloc_info fo function 73  C. TS_malloc_info fo function 73  C. TS_malloc_info fo function 73  C. TS_malloc_info fo function 73  C. TS_malloc_info fo function 73  C. TS_malloc_info fo function 73  C. TS_malloc_info fo function 73  C. TS_malloc_info fo function 73  C. TS_malloc_info fo function 73  C. TS_malloc_info fo function 73  C. TS_malloc_info fo function 73  C. TS_malloc_info fo function 73  C. TS_malloc_info fo function 73  C. TS_malloc_info fo function 73  C. TS_malloc_info fo function 73  C. TS_malloc_info fo function 111  gevtl function 141  GetExcData() function 145  INTRPT_Hndlr_Parms_T 4  _itoa() function 163  _ltoa() function 163  _ltoa() function 177  _Racquire() function 240  _Rclose() function 241  _Rcommit() function 241  _Rcommit() function 243  _Rdelete() function 244  _Rdevatr() function 246  _Rfeod() function 260  _Rfeod() function 261  _Rformat() function 262  Rindara() function 264  _Rindara() _Get_Ssn_Handle() function 57 C_TS_malloc 181, 529 C_TS_malloc_debug 529 C_TS_malloc_debug() function 71 C_TS_malloc_debug() function 71 C_TS_malloc_info() function 73 C_TS_malloc_info() function 73 C_TS_malloc_info() function 73 C_TS_malloc_info() function 73 C_TS_malloc_info() function 73 C_TS_malloc_info() function 73 C_TS_malloc_info() function 73 C_TS_malloc_info() function 73 C_TS_malloc_info() function 111 gevt() function 111 gevt() function 141 GetExcData() function 145 INTRPT_Hndlr_Parms_T 4 itoa() function 163 Iltoa() function 163 Iltoa() function 240 Rclose() function 241 Rcommit() function 243 Rdelete() function 244 Rdevatr() function 246 Rfeod() function 260 Rfeod() function 261 Rformat() function 264 Richard()
C_Get_Ssn_Handle() function 57 C_TS_malloc 181, 529 acos() function 40 hyperbolic cosine 67 hyperbolic sine 333 C_TS_malloc_debug 529 C_TS_malloc_idebug () function 71 C_TS_malloc_info 529 C_TS_malloc_info() function 73 C_TS_malloc_info() function 73 C_TS_malloc_info() function 73 C_TS_malloc_info() function 73 C_TS_malloc_info() function 73 C_TS_malloc_info() function 73 C_TS_malloc_info() function 73 C_TS_malloc_info() function 73 C_TS_malloc_info() function 73 C_TS_malloc_info() function 73 C_TS_malloc_info() function 73 C_TS_malloc_info() function 73 C_TS_malloc_info() function 73 C_TS_malloc_info() function 73 C_TS_malloc_info() function 73 C_TS_malloc_info() function 73 C_TS_malloc_info() function 73 C_TS_malloc_info() function 100
C_TS_malloc_181, 529
C_TS_malloc_debug 529    _C_TS_malloc_debug () function 71    _C_TS_malloc_info 529    _C_TS_malloc_info 529    _C_TS_malloc_info () function 73    _C_TS_malloc_info () function 73    _C_TS_malloc_info () function 73    _C_TS_malloc_info () function 73    _C_TS_malloc_info () function 73    _C_TS_malloc_info () function 73    _C_TS_malloc_info () function 73    _C_TS_malloc_info () function 73    _C_TS_malloc_info () function 73    _C_TS_malloc_info () function 73    _C_TS_malloc_info () function 100    _using fopen() function 100    _using fopen() function 100    _using fopen() function 100    _using fopen() function 100    _using fopen() function 100    _using fopen() function 100    _using fopen() function 100    _using fopen() function 100    _using fopen() function 100    _using fopen() function 100    _using fopen() function 100    _using fopen() function 100    _using fopen() function 100    _using fopen() function 100    _using fopen() function 32    _using fopen() function 100    _using fopen() func
C_TS_malloc_debug() function 71 C_TS_malloc_info 529 C_TS_malloc_info() function 73 C_TS_malloc_info() function 73 Append mode Using fopen() function 100 Us
C_TS_malloc_info 529 C_TS_malloc_info() function 73 Using fopen() function 100 Using fopen() function 100 Quotient and remainder 77 Quotient and remainder 78 Quotient and remainder 78 Quotient and remainder 72 Quotient and remainder 72 Quotient and remainder 72 Quotient and remainder 72 Quotient and remainder 72 Quotient and remainder 72 Quotient and Supplementary Quotient and remainder 72 Quotient and Colled Quotient and Colled Q
C_TS_malloc_info() function 73  Using fopen() function 100  Quotient and remainder 77  Appending data to files 83  EXBDY macro 6  fputchar() function 111  GettxcData() function 145  INTRPT_Hndlr_Parms_T 4  itoa() function 163  Itoa() function 177  Racquire() function 240  Rclose() function 241  Rdevatr() function 244  Rdevatr() function 246  Rfeoo() function 260  Rfeov() function 261  Riormat() function 264  Riormat() function 264  Riormat() function 264  Riormat() function 266  Ri
EXBDY macro 6 appending data to files 83 sine 332 time difference 76 arcosine 40 arcsine 44 calloc() function 57 cancel handler reason codes 493 case mapping functions 36 asctime_r() function 43 catclose() function 59 asctime() function 177 asin() function 44 catopen() function 61 assert.) function 45 acsert.) function 45 acsert.) function 45 acsert.) function 45 acsert.) function 47 catopen() function 63 acsert.) function 47 changing Adata area 230 acsert.) function 244 atan2() function 47 actopen() function 63 actiling function 246 actopen() function 48 actiling function 49 file position 124 reserved storage block size 247 actology function 262 atol() function 51 actology function 264 atol() function 51 actology function 264 atol() function 51 actology function 264 atol() function 51 actology function 264 atol() function 51 actology function 264 atol() function 51 actology function 264 atol() function 51 actology function 264 atol() function 51 actology function 264 atol() function 51 actology function 265 actology function 266 atol() function 51 actology function 266 atol() function 51 actology function 266 atol() function 51 actology function 267 actology function 268 actology function 269 actol() function 51 actology function 269 actology function 51 actology function 269 actology function 51 actology function 269 actology function 51 actology function 269 actology function 51 actology function 269 actology function 51 actology function 269 actology function 51 actology function 269 actology function 269 actology function 51 actology function 269 actolo
_fputchar() function 111 arcsine 44 calloc() function 57 _gevt() function 141 arcsine 44 calloc() function 57 _GetExcData() function 145 argument list functions 32 case mapping functions 36 _INTRPT_Hndlr_Parms_T 4 asctime_r() function 43 catclose() function 59 _itoa() function 163 asctime_r() function 41 catgests() function 60 _ltoa() function 177 asin() function 44 catopen() function 61 _Racquire() function 240 assert.h include file 3 ceil() function 63 _Rclose() function 241 assert() function 45 ceiling function 63 _Rclose() function 243 atan() function 47 changing _Rdelete() function 244 atan2() function 48 environment variables 223 _Rfeod() function 260 atof() function 49 file position 124 _Rformat() function 261 atoi() function 50 reserved storage block size 247 _Rindara() function 264 atol() function 51 character _Rindara() function 264 _Rindara() function 264 _Rindara() function 264 _Rindara() function 264 _Rindara() function 266 _Rindara() function 267 _Rindara() function 268 _Rindara() func
arctangent 47 cancel handler reason codes 493  _GetExcData() function 145 argument list functions 32 case mapping functions 36  _INTRPT_Hndlr_Parms_T 4 asctime_r() function 43 catclose() function 59  _itoa() function 163 asctime() function 41 catgets() function 60  _ltoa() function 177 asin() function 44 catopen() function 61  _Racquire() function 240 assert.h include file 3  _Rclose() function 241 assert() function 45 ceiling function 63  _Rclose() function 243 atan() function 47 changing  _Rdelete() function 244 atan2() function 47 data area 230  _Rfeod() function 260 atof() function 49 file position 124  _Rformat() function 261 atoi() function 50 reserved storage block size 247  _Rindara() function 264 atol() function 51 character  _Rindara() function 264  _Rindara() function 264  _Rindara() function 266  _
GetExcData() function 145  _INTRPT_Hndlr_Parms_T 4  _itoa() function 163  _Itoa() function 177  _Racquire() function 240  _Rclose() function 241  _Rcommit() function 243  _Rdelete() function 244  _Rdevatr() function 244  _Rfeod() function 260  _Rfeov() function 261  _Rformat() function 264  _Riealt() function 266  _Riealt() function 266  _R
_INTRPT_Hndlr_Parms_T 4
_itoa() function 163
_ltoa() function 177 asin() function 44 catopen() function 61 _Racquire() function 240 assert.h include file 3 ceil() function 63 _Rclose() function 241 assert() function 45 ceiling function 63 _Rcommit() function 243 atan() function 47 changing _Rdelete() function 244 atan2() function 47 data area 230 _Rdevatr() function 246 atexit() function 48 environment variables 223 _Rfeov() function 260 atof() function 49 file position 124 _Rformat() function 261 atoi() function 50 reserved storage block size 247 _Rindara() function 264 atol() function 51 character _Rindara() function 264 atol() function
_Racquire() function 240 assert.h include file 3 ceil() function 63 _Rclose() function 241 assert() function 45 ceiling function 63 _Rcommit() function 243 atan() function 47 changing _Rdelete() function 244 atan2() function 47 data area 230 _Rdevatr() function 246 atexit() function 48 environment variables 223 _Rfeod() function 260 atof() function 49 file position 124 _Rformat() function 261 atoi() function 50 reserved storage block size 247 _Rindara() function 264 atoll() function _Rindara() function 264 atoll() function _Rindara() function 264 atoll() function _Rindara() function 264 atoll() function
_Rclose() function 241 assert() function 45 ceiling function 63 _Rcommit() function 243 atan() function 47 changing _Rdelete() function 244 atan2() function 47 data area 230 _Rdevatr() function 246 atexit() function 48 environment variables 223 _Rfeod() function 260 atof() function 49 file position 124 _Rformat() function 261 atoi() function 50 reserved storage block size 247 _Rindara() function 264 atol() function 51 character _Rindara() function 264 atol() function
Recommit() function 243 atan() function 47 changing Relete() function 244 atan2() function 47 data area 230 Relevatr() function 246 atexit() function 48 environment variables 223 Refeod() function 260 atof() function 49 file position 124 Reformat() function 261 atoi() function 50 reserved storage block size 247 Reformat() function 262 atol() function 51 character Rindara() function 264 atoll() function 51 converting
Redelete() function 244 atan2() function 47 data area 230  Redevatr() function 246 atexit() function 48 environment variables 223  Redevatr() function 260 atof() function 49 file position 124  Reformat() function 261 atoi() function 50 reserved storage block size 247  Right() function 264 atol() function 51 character  Right() function 264 atol() function 51 converting
_Rdevatr() function 246 atexit() function 48 environment variables 223 _Rfeod() function 260 atof() function 49 file position 124 _Rfeov() function 261 atoi() function 50 reserved storage block size 247 _Rformat() function 262 atol() function 51 character _Rindara() function 264 atoll() function 51 converting
_Rfeod() function 260 atof() function 49 file position 124 _Rfeov() function 261 atoi() function 50 reserved storage block size 247 _Rformat() function 262 atol() function 51 character _Rindara() function 264 atoll() function converting
Rfeov() function 261 atoi() function 50 reserved storage block size 247  Rformat() function 262 atol() function 51 character  Rindara() function 264 atoll() function 51 converting
Rformat() function 262 atol() function 51 character  Rindara() function 264 atol() function converting
Rindara() function 264 atoll() function converting
District function 266
Placetal function 248
Pener / function 271
D dio C C OTE
_Rophibk() function 2/5 Breading 89, 142 _Rpgmdev() function 276 setting 203
_Rreadd() function 277 bessel functions 23, 52 ungetting 399
_Rreadf() function 279 binary files 102 writing 109 221
Rreadindv() function 281 Dinary search 34 character case mapping
_Rreadk() function 284 Dissize 102 tolower 395
_Rreadl() function 288 block size 102 toupper 395
_Rreadn() function 289 bsearch() function 34 towlower 397
_Rreadnc() function 292 btowc() function 55 towupper 397
Readp() function 293 buffers character testing  Rreads() function 296 assigning 319  ACCIDENT 179
ASCII value 158
_Rrelease() function 297 comparing 198 character property 159, 162 copying 199, 202 isalnum 156
Brollhold function 200 flushing 87
Pundate() function 200 searching 197
Rundrick function 204 setting characters 203
Provided Constitute 205 bufsiz constant 14
Purition 307 builtins isgraph 156
Privilend () function 210 EXBDY 6
Promos 40 for star 211 VBDY 6
Rwrread() function 311 ispunct 156 ispance 156
UPDV magra 6
_wcsicmp() function 439 C isupper 156 isxdigit 156
_wcsnicmp() function 446 calculating wide alphabetic character 160
absolute value 39 wide alphanumeric character 160
absolute value of long integer 164 wide control character 160
A arccosine 40 wide decimal-digit character 160
abnormal program end 38 arctangent 47 wide hexadecimal digit 160
abort() function 38 base 10 logarithm 176 wide lowercase character 160
abs() function 39 cosine 66 wide non-alphanumeric
error functions 79 character 160

character testing (continued)	converting (continued)	environment variables
wide non-space character 160	wide character to a multibyte	adding 223
wide printing character 160	character 425	changing 223
wide uppercase character 160	wide character to byte 468	searching 144
wide whitespace character 160	wide character to long integer 458	eofile
character testing functions 35	wide character to multibyte	clearing 259
clear error indicators 64	character 469	macro 14
clearerr 64	wide-character string to double 455	resetting error indicator 64
clock() function 65	wide-characterc string to unsigned	erf() function 79
CLOCKS_PER_SEC 65	long 463	erfc() function 79
closing	zoned decimal to double 237	errno 4
file 241	zoned decimal to integer 238	errno macros 485, 486, 487
message catalog 59	copying	errno values for Integrated File
stream 82	bytes 199, 202	System 487, 488, 489
comparing	strings 347, 364	errno variable 209
buffers 198	cos() function 66	errno.h include file 4
strings 343, 346, 348, 362	cosh() function 67	error handling
comparing strings 340, 359	creating	assert 45
compile regular expression 250	a temporary file 392, 393	clearerr 64
concatenating strings 341, 361	ctime_r() function 69	ferror 87
conversion functions	ctime() function 68	functions 21
QXXDTOP 231	ctype functions 156	perror 209
QXXDTOZ 232	ctype.h include file 3	stream I/O 87
QXXITOP() 233	currency functions 24	strerror 350
QXXITOZ 233		error indicator 87
QXXPTOD 234	D	error macros, mapping stream I/O
QXXPTOI 235	D	exceptions 489, 490
QXXZTOD 237	data conversion	error messages
QXXZTOI 238	atof() function 49	printing 209
converting	atoi() function 50	except.h include file 4
character case 395	atol() function 51	exception class listing 495
character string to double 376 character string to long integer 380	data items 116	mapping 492
date 369, 448	data type compatibility	EXIT_FAILURE 15, 80
double to zoned decimal 232	CL 498, 501, 502	EXIT_SUCCESS 15, 80
floating point to packed decimal 231	COBOL 500	exit() function 80
floating-point numbers to integers and	ILE COBOL 497	exp() function 81
fractions 205	RPG 496, 499	exponential functions
from structure to string 41	data type limits 7	exponential reflections
from structure to string (restartable	date and time conversion 369, 448	frexp 122
version) 43	decimal.h include file 3	ldexp 166
integer to a character in the ASCII	deleting	log 175
charactger set 394	file 257	log10 176
integer to packed decimal 233	record 244, 257	pow 210
integer to zoned decimal 233	determine the display width of a wide	sqrt 337
local time 204	character 475	1
monetary value to string 351	determining	
multibyte character to a wide	display width of a wide character	F
character 186	string 466	- <del>-</del>
multibyte character to wchar_t 196	display width of a wide-character	fabs() function 81
multibyte string to a wide character	string 467	fclose() function 82
string 191	length of a multibyte character 183	fdopen() function 83
packed decimal to double 234	differential equations 23 difftime() function 76	feof() function 86 ferror() function 87
packed decimal to integer 235	divf() function 77	fflush() function 87
single byte to wide character 55	divi() function 77	fgetc() function 89
sting to formatted date and time 437		fgetpos() function 91
string segment to unsigned	E	fgets() function 92
integer 382	<b>E</b>	fgetwc() function 94
strings to floating-point values 49	end-of-file indicator 64, 86	fgetws() function 96
strings to integer values 50	ending a program 38, 80	file
strings to long values 51	environment	appending to 83
time 151, 153, 173, 174, 369, 448	functions 33	handle 98
time to character string 68, 69	interaction 33	include 3
wide character case 397	retrieving information 168	maximum opened 14
wide character string to multibyte	table 144	name length 14
string 451	variables 144, 223	positioning 259
		renaming 257

file (continued)	1	
updating 83	1	L
file errors 64	I/O errors 64	labs() function 164
file handling	idate correcting for local time 173, 174	langinfo.h include file 7 language collation string
remove 257	functions 24	comparison 434
rename 257	include files	ldexp() function 166
tmpnam 393	assert.h 3	ldiv() function 166
file name length 14 file names, temporary 14	ctype.h 3	length function 358
file positioning 91, 124, 126, 128	decimal.h 3	length of variables 496
FILE type 15	errno.h 4	library functions
fileno() function 98	except.h 4	absolute value
float.h include file 7	float.h 7	abs 39
floor() function 99	limits.h 7	fabs 81
flushing buffers 87	locale.h 7 math.h 7	labs 164
fmod() function 99	pointer.h 8	character case mapping tolower 395
fopen, maximum simultaneous files 14	recio.h 8	toupper 395
fopen() function 100 format data as wide characters 133	regex.h 12	towlower 397
formatted I/O 108	setjmp.h 13	towupper 397
fpos_t 15	signal.h 13	character testing
fprintf() function 108	stdarg.h 13	isalnum 156
fputc() function 109	stddef.h 13	isalpha 156
fputs() function 112	stdio.h 14	isascii 158
fputwc() function 113	stdlib.h 15	iscntrl 156
fputws() function 115	string.h 16 time.h 16	isdigit 156 isgraph 156
fread() function 116	westr.h 17	islower 156
free() function 118	xxcvt.h 18	isprint 156
freopen() function 120 frexp() function 122	xxdtaa.h 18	ispunct 156
fscanf() function 123	xxenv.h 18	isspace 156
fseek() function 124	xxfdbk.h 18	isupper 156
fseeko() function 124	indicators, error 64	iswalnum 160
fsetpos() function 126	initial strings 364	iswalpha 160
ftell() function 128	integer	iswcntrl 160
fwide() function 130	pseudo-random 239	iswctype 162
fwprintf() function 133	Integrated File System errno values 487, 488, 489	iswdigit 160 iswgraph 160
fwrite() function 136	internationalization 7	iswlower 160
fwscanf() function 137	interrupt signal 330	iswprint 160
	invariant character	iswpunct 160
G	hexadecimal representation 503	iswspace 160
<del>-</del>	isalnum() function 156	iswupper 160
gamma() function 140	isalpha()function 156	iswxdigit 160
getc() function 142 getchar() function 142	isascii() function 158	isxdigit 156
getenv() function 144	isblank() function 159 iscntrl() function 156	conversion OXXDTOP 231
gets() function 146	isdigit() function 156	QXXDTOI 231 QXXDTOZ 232
getting	isgraph() function 156	QXXITOP 233
handle for character mapping 470	islower() function 156	QXXITOZ 233
handle for character property	isprint() function 156	QXXPTOD 234
classification 472	ispunct() function 156	QXXPTOI 235
wide character from stdin 149	isspace()function 156	QXXZTOD 237
getwc() function 147 getwchar() function 149	isupper() function 156	QXXZTOI 238
gmtime_r() function 153	iswalnu() function 160	strfmon 351
gmtime() function 151	iswcntrl() function 160 iswctype() function 162	strptime 369 wcsftime 437
8	iswdigit() function 160	westtime 437 wesptime 448
	iswgraph() function 160	data areas
Н	iswlower() function 160	QXXCHGDA 230
handling interrupt signals 330	iswprint() function 160	QXXRTVDA 236
HUGE_VAL 8	iswpunct() function 160	error handling
hypot() function 155	iswspace() function 160	_GetExcData 145
hypotenuse 155	iswupper() function 160	clearerr 64
	iswxdigit() function 160 isxdigit() function 156	raise 238 strerror 350
	ionargin) ranction 150	exponential
		exp 81
		1

lilanama (anationa (anational)	lileness (constitute (continued)	1:1(
library functions (continued) exponential (continued)	library functions (continued) miscellaneous	library functions (continued) stream input/output (continued)
frexp 122	assert 45	fgetpos 91
ldexp 166	getenv 144	fgets 92
log 175	longjmp 178	fgetwc 94
log10 176	perror 209	fgetws 96
pow 210	putenv 223	fprintf 108
file handling	rand 239	fputc 109
fileno 98	rand_r 239	fputs 112
remove 257	setjmp 321	fputwc 113
rename 257	srand 338	fputws 115
tmpfile 392	multibyte	fread 116
tmpnam 393 locale	_wcsicmp 439	freopen 120 fscanf 123
localecony 168	_wcsnicmp 446 btowc 55	fseek 124
nl_langinfo 206	mblen 182	fsetpos 126
setlocale 322	mbrlen 183	ftell 128
strxfrm 384	mbrtowc 186	fwide 130
math	mbsinit 190	fwprintf 133
acos 40	mbsrtowcs 191	fwrite 136
asin 44	mbstowcs 192	fwscanf 137
atan 47	mbtowc 196	getc 142
atan2 47	towctrans 396	getchar 142
bessel 52	wcrtomb 425	gets 146
ceil 63	wcscat 430	getwc 147
cos 66	weschr 431	getwchar 149
cosh 67	wcscmp 433	printf 211
div 77	wcscoll 434	putc 221
erf 79	wcscpy 435	putchar 221
erfc 79	wcscspn 436	puts 224
floor 99	wcslen 440	putwc 225
fmod 99	wcslocalecony 441	putwchar 227
frexp 122	wcsncat 442	scanf 313 setbuf 319
gamma 140 hypot 155	wcsncmp 443 wcsncpy 445	setvbuf 328
ldiv 166	wcshtcpy 445 wcspbrk 447	sprintf 335
log 175	wesperik 117 wesrchr 450	sscanf 339
log10 176	wcsrtombs 451	swprintf 385
modf 205	wcsspn 453	swscanf 387
sin 332	westombs 460	ungetc 399
sinh 333	wcswcs 465	ungetwc 401
sqrt 337	wcswidth 466	vfprintf 404
tan 389	wcsxfrm 467	vfscanf 406
tanh 390	wctob 468	vfwprintf 407
memory management	wctomb 469	vfwscanf 409
_C_TS_malloc_debug 71	wctrans 470	vprintf 411
_C_TS_malloc_info 73	wctype 472 wcwidth 475	vscanf 412
calloc 57 free 118		vsnprintf 414
malloc 180	program abort 38	vsprintf 415 vsscanf 416
realloc 247	atexit 48	vswprintf 418
memory operations	exit 80	vswscanf 420
memchr 197	signal 330	vwprintf 422
memcmp 198	regular expression	vwscanf 423
memcpy 199	regcomp 250	wprintf 481
memmove 202	regerror 252	wscanf 482
memset 203	regexec 253	string manipulation
wmemchr 476	regfree 256	strcat 341
wmemcmp 477	searching	strchr 342
wmemcpy 478	bsearch 54	strcmp 343
wmemmove 479	qsort 228	strcoll 346
wmemset 480	stream input/output	strcpy 347
message catalog	fclose 82	strcspn 348
catclose 59	feof 86	strlen 358
catgets 60	ferror 87 fflush 87	strncmp 362 strncpy 364
catopen 61	fgetc 89	stricpy 564 strpbrk 367
	igent o)	Supplic 507

library functions (continued)	llabs() subroutine	maximum (continued)
string manipulation (continued)	absolute value of long long	temporary file name 14
strrchr 373	integer 164	MB_CUR_MAX 15
strspn 374	lldiv() subroutine	mblen() function 182
strstr 375	perform long long division 166	mbrlen() function 183
strtod 376	local time corrections 173	mbrtowc() function 186
strtok 378	local time corrections (restartable	mbsinit() function 190
strtok_r 379		
strtol 380	version) 174 locale functions	mbsrtowes() function 191
strtoil 382		mbstowes() function 192
strxfrm 384	localecony 168	mbtowc() function 196
	setlocale 322	memchr() function 197
wcsstr 455	strxfrm 384	memcmp() function 198
wcstok 457	locale.h include file 7	memcpy() function 199
time	localeconv() function 168	memicmp() function 200
asctime 41	locales	memmove() function 202
asctime_r 43	retrieve information 206	memory allocation
clock 65	setting 322	_C_TS_malloc_debug 71
ctime 68	localtime_r() function 174	_C_TS_malloc_info 73
ctime_r 69	localtime() function 173	calloc 57
difftime 76	locating storage 118	free 118
gmtime 151	log() function 175	malloc 180
gmtime_r 153	log10() function 176	realloc 247
localtime 173	logarithmic functions	memory management
localtime_r 174	log 175	_C_TS_malloc_debug 71
mktime 204	log10 176	_C_TS_malloc_info 73
strftime 354	logic errors 45	calloc 57
wcsftime 437	logical record length 103	free 118
trigonometric	longjmp() function 178	malloc 180
acos 40	lrecl 103	realloc 247
asin 44		memory object functions 33
atan 47		memory operations
atan2 47	M	memchr 197
cos 66	malloc() function 180	memcmp 198
cosh 67		memcpy 199
sin 332	math functions	memmove 202
sinh 333	abs 39	memset 203
tan 389	acos 40	wmemchr 476
tanh 390	asin 44	wmemcmp 477
type conversion	atan 47	wmemcpy 478
atof 49	atan2 47	wmemmove 479
atoi 50	bessel 52	wmemset 480
atol 51	div 77	memset() function 203
strol 380	erf 79	miscellaneous functions
strtod 376	erfc 79	assert 45
strtoul 382	exp 81	getenv 144
toascii 394	fabs 81	longjmp 178
wcstod 455	floor 99	perror 209
wcstol 458	fmod 99	putenv 223
wcstoul 463	frexp 122	rand 239
variable argument handling	gamma 140	rand_r 239
va_arg 402	hypot 155	setjmp 321
va_end 402	labs 164	srand 338
va_start 402	ldexp 166	mktime() function 204
vfprintf 404	ldiv 166	modf() function 205
vfscanf 406	log 175	monetary functions 24
vfwscanf 409	log10 176	monetary.h include file 8
vprintf 411	modf 205	multibyte functions
vscanf 412	pow 210	_wcsicmp 439
vsnprintf 414	sin 332	_wcsnicmp 446
vsprintf 415	sinh 333	btowc 55
vsscanf 416	sqrt 337	mblen 182
vswscanf 420	tan 389	mbrlen 183
vwscanf 423	tanh 390	mbrtowc 186
library introduction 21	math.h include file 7	mbsinit 190
limits.h include file 7	mathematical functions 22	mbsrtowcs 191
	maximum	mbstowcs 192
	file name 14	mbtowc 196
	opened files 14	

multibyte functions (continued) towctram 396 wortomb 425 was and 338 printiff; 13 and 338 printiff; 13 moves and 338 printiff; 13 moves and 338 printiff; 13 moves and 338 printiff; 13 moves and 338 printiff; 13 moves and 338 printiff; 13 moves and 338 printiff; 13 moves and 338 printiff; 13 moves and 338 printiff; 13 moves and 338 printiff; 13 moves and 338 printiff; 13 moves and 338 printiff; 13 moves and 338 printiff; 13 moves and 338 printiff; 13 moves and 338 printiff; 13 moves and 338 printiff; 13 moves and 338 printiff; 13 moves and 338 printiff; 13 moves and 339 printiff; 13			
wester 430 wester 431 wester 431 wester 431 wester 431 wester 436 wester 431 wester 436 wester 431 wester 436 wester 436 wester 436 wester 436 wester 436 wester 436 wester 436 wester 436 wester 436 wester 437 wester 436 wester 437 wester 437 wester 440 wester 431 wester 431 wester 442 wester 431 wester 432 QXXITIO20 function 231 wester 432 QXXITIO20 function 234 wester 431 wester 432 QXXITIO20 function 234 wester 431 wester 432 QXXITIO20 function 234 wester 432 QXXITIO20 function 234 wester 432 Wester 431 wester 432 QXXITIO20 function 234 wester 432 Wester 432 Wester 432 Wester 432 Wester 432 Wester 432 Wester 432 Wester 436 Wester 431 Wester 244 Rikolds 266 Rikova 26 Rikova 26 Rikova 26 Rikova 26 Rikova 26 Rikova 26 Rikova 26 Rikova 26 Rikova 26 Rikova 26 Rikova 26 Rikova 26 Rikova 26 Rikova 26 Rikova 26 Rikova 26 Rikova 26 Rikova 26 Rikova 27 Rikova 276 Repair 27 Repair	multibyte functions (continued)	pseudorandom number functions	record input/ouput (continued)
wesch 431 wesch 431 wesch 431 wesch 433 wesch 434 wesch 434 wesch 435 wesch 435 wesch 436 wesch 436 wesch 436 wesch 437 wesch 437 wesch 437 wesch 438 wesch 438 wesch 439 weslocalecone 441 wesh 448 wesh 449 weslocalecone 441 wesh 449 wesh 441 wesh 445 wesch 448 wesch 449 wesh 451 wesh 467 westrom 450 westrom 450 westrom 450 westrom 450 westrom 450 westrom 450 westrom 450 westrom 451 westrom 450 westrom 450 westrom 450 westrom 450 westrom 450 westrom 450 westrom 450 westrom 450 westrom 450 westrom 467 westrom 467 westrom 467 westrom 467 westrom 467 westrom 467 westrom 468 westrom 467 westrom 467 westrom 467 westrom 467 westrom 470 westrom 471 wesh 468 westrom 467 westrom	towetrans 396	(continued)	_Rcommit 243
wesch 431         pushing characters 399         Récod 260           wesch 434         putch function 221         Récov 261           wesch 436         wesch 436         Revoit function 221         Récov 261           wesch 436         wesp 435         putch (function 224         Rindar 264           wesp 436         wesp 437         putwchar() function 225         Rindar 264           wesp 437         wesp 438         putwchar() function 225         Rindar 264           wesp 50         wesp 438         putwchar() function 225         Ropen 271           wesp 60         432         putwchar() function 228         Ropen 271           wesp 748         Wesp 748         Read 279           wester 419         Wesp 748         Record 279           wester 419         Record 288           wester 419         Record 279           Record 270         Record 270           Record 280         Record 270           Record 280         Record 270           Record 280         Record 280           Record 280	wcrtomb 425	srand 338	_Rdelete 244
wescend 434         yes putol function 221         Recov 261           wescend 434         wescend 1434         puthent function 221         Recovered and 221           wescend 435         puthent function 221         Recovered and 224           western 436         puthent function 225         Recovered and 224           western 439         puthent function 225         Repended 276           western 443         puthent function 228         Repended 277           western 445         puthent 228         Recald 277           western 447         OXXITOPO function 231         Recald 277           western 449         OXXITOPO function 231         Recald 277           western 445         Quick sort 228         Readind 277           western 450         OXXITOPO function 231         Recald 277           western 450         OXXITOPO function 233         Recald 288         Readind 281           western 467         Western 467         QXXITOPO function 233         Recald 288         Readind 281           Nome of the contract 422         Recount 233         Recount 234         Recald 288         Reading 29           Nome of the contract 429         Recount 230         Recount 232         Recount 232         Recount 233         Recount 234         Recount 234         Recount 234	wcscat 430	ptrdiff_t 13	
wcscpl 346 wcscpp 435 wcscpp 436 wcscpp 436 wcscpp 439 wcslen 440 wcslocaleconv 441 wcsnoct 442 wcsncmp 443 wcsncmp 443 wcsncmp 445 wcsncmp 445 wcsncmp 446 wcspbr 447 wcsnch 450 wcstrumbs 451 wcspbr 447 wcsrcht 450 wcswidth 466 wcsbr 468 wcswidth 466 wcswf 468 wctomb 469 wctomb 460 wcswidth 475  R  R  N  NDEBUG 3, 45 nl langinfol function 236 nl langinfol function 238 RAND.MAX 15 rand_r/f innction 239 rand/f innction 239 rand/f innction 239 rand/f innction 239 rand mnumber generator 299, 338 rad operations constants 502 variables 502 variabl	weschr 431	pushing characters 399	_Rfeod 260
wespy 435 wesepy 435 weseps 436 wesepy 435 weseps 436 weseps 436 weseps 436 weseps 436 weseps 436 weseps 436 weseps 437 wesher 440 wesher 440 wesher 441 wesher 442 wesher 443 wesher 443 wesher 445 wesher 447 wesher 450 wesher 447 wesher 450 wester 450 wester 450 wester 451 wesher 451 wesher 452 wesher 453 wester 453 wester 453 wester 453 wester 454 wesper 453 wester 456 weswidth 466 wesper 465 weswidth 466 wesper 466 weswidth 466 wesher 467 wetch 468 ONXTIOO) function 233 wester 467 wesher 467 wetch 468 ONXTIOO) function 230 ONXTIOO) function 231 Reade 296 NATIOO function 240 ONXTIOO) function 240 Reade 292 Reade 292 Reade 292 Reade 292 Reade 293 Reade 296 Reade 292 Reade 296 Reade 292 Reade 296 Reade 297 Reade 296 Reade 297 Reade 296 Reade 297 Reade 296 Reade 297 Reade 296 Reade 297 Reade 296 Reade 297 Reade 296 Reade 297 Reade 296 Reade 297 Reade 296 Reade 297 Reade 296 Reade 297 Reade 296 Reade 297 Reade 296 Reade 297 Reade 296 Reade 297 Reade 297 Reade 296 Reade 297 Reade 297 Reade 297 Reade 297 Reade 297 Reade 297 Reade 297 Reade 297 Reade 297 Reade 297 Reade 297 Reade 297 Reade 297 Reade 297 Reade 297 Reade 297 Reade 297 Reade 297 Readed 277 Reade 297 Readed 277 Readed 277 Readed 277 Readed 277 Readed 277 Readed 277 Readed 279 Readed 277 Readed 279 Readed 279 Readed 279 Readed 270 Readed 279 Readed 279 Readed 279 Readed 279 Readed 279 Readed 279 Readed 279 Readed 279 Readed 270 Readed 279 Readed 279 Readed 279 Readed 279 Readed 279 Readed 290 Readed 270 Readed 279 R	wcscmp 433	1 0	_Rfeov 261
wescip 435 wescimp 439 wescimp 439 weslend 440 weslocalectors 441 wesned 442 wesnemp 443 wesnery 445 wesnemp 443 wesnery 445 wesnemp 443 wesnery 445 wesnemp 446 wesplork 447 wesner 440 wesner 441 wesner 442 wesner 442 wesner 442 wesner 440  All metion 230 ARreadd 227 Rereadd 227 Reread 229 Reread 229 Reread 229 Reread 229 Reread 229 Reread 229 Reread 229 Reread 291 Reread 229 Reread 229 Reread 229 Reread 229 Reread 229 Reread 293 Reread 294 Reread 2			_
wessipn 439 weslen 440 weslocaleconv 441 wesneat 442 wesnepy 445 wesnepy 445 wesneph 440 wesper 440 wesper 440 wesper 440 wesneph 445 wesneph 445 wesneph 446 wesper 447 wesneph 447 wesneph 447 wesneph 448 wesneph 449 wesneph 449 wesneph 449 wesneph 449 wesneph 440 wesper 449 wesneph 440 wesper 440 wesneph 441 wesneph 445 wesneph 445 wesneph 446 wesper 440 wesneph 447 wesneph 446 wesper 440 wesneph 447 wesneph 448 wesneph 449 wesneph 449 wesneph 449 wesneph 449 wesneph 449 wesneph 449 wesneph 449 wesneph 449 wesneph 449 wesneph 449 wesneph 449 wesneph 449 wesneph 449 wesneph 440 wesneph 440 wesneph 440 wesneph 440 wesneph 441 wesneph 440 wesneph 440 wesneph 441 wesneph 440 wesneph 440 wesneph 441 wesneph 440 wesneph 440 wesneph 441 wesneph 440 wesneph 4			_
wesleny 440 wesleocalectory 441 wesned 440 wesleocalectory 441 wesned 442 wesnemp 443 wesnery 445 wesnery 445 wesnery 445 wesnery 445 wesnery 445 wesnery 446 wesplork 447 wesnery 447 wesnery 448 wesnery 448 wesnery 449 wesnery 450 wesnery 451 wesnery 469 wesnery 467 wesnery 467 wesnery 468 wesnery 468 wesnery 468 wesnery 469 wethans 470 wethys 472 wevoidh 475  NDEBUG 3, 45 null-anginfol function 206 null-	* *		_
weslocatecony 441 wesneat 442 wesnery 445 wesnery 445 wesnery 447 wesnery 446 wesphrk 447 wesner 450 westrembs 451 wesner 450 westrembs 460 weswes 465 wesner 467 wesner 467 wesner 467 wesner 467 wesner 467 wesner 467 wetrob 468 wetrom 469 wetram 470 wetrob 468 wetrom 470 wetrop 472 were 472 were 474 wesner 470 wetrop 472 were 475 nLlanginfol) function 206 nilypse.h include file 8 nonlocal gool 178, 321 NULL pointer 14, 15  N  N  NDEBUG 3, 45 nLlanginfol) function 206 nilypse.h include file 8 nonlocal gool 178, 321 NULL pointer 14, 15  N  P  passing constants 502 variables 502 perrory function 299 pointer in include file 8 powl function 210 printf) function 210 printf) function 299 pointer in include file 8 powl function 210 printf) fu	-		
Weshed 442   Weshed 442   Weshed 442   Weshed 442   Weshed 442   Weshed 442   Weshed 442   Weshed 442   Weshed 442   Weshed 445   Weshed 445   Weshed 446   Wes	*	putwchar() function 227	
wesnerth 442 wesnerpy 445 wesnerpy 445 wesnerpy 445 wesnerpy 447 wesphrk 447 wesphrk 447 wesphrk 447 wesphrk 450 westerbins 460 wesphrk 465 wesnerph 466 wesphrk 466 wesphrk 467 wesphrk 467 wesphrk 460 wesphrk 467 wesphrk 460 wesphrk 470 wetype 472 wetyde 472 wevidth 475  R  Rised 279 Rreadin 281 Rreadi 282 Rreadin 292 Rreadin 292 Rreadin 293 Rreadin 292 Rreadin 293 Rreadin 292 Rreadin 293 Rreadin 290 Rreadin 284 Rreadi 289 Rreadin 292 Rreadin 293 Rreadin 290 Rreadin 284 Rreadi 280 Rreadin 290 Rreadin 284 Rreadin 281 Rreadin 284 Rreadin 280 Rreadin 280 Rreadin 290 Rreadin 284 Rreadin 280 Rreadin 290 Rreadin 284 Rreadin 280 Rreadin 290 Rreadin 284 Rreadin 280 Rreadin 290 Rreadin 284 Rreadin 280 Rreadin 280 Rreadin 280 Rreadin 280 Rreadin 280 Rreadin 280 Rreadin 280 Rreadin 280 Rreadin 280 Rreadin 280 Rreadin 280 Rreadin 280 Rreadin 280 Rreadin 290 Rreadin 280 Rreadin 291 Rreadin 281 Rreadin 280 Rreadin 280 Rreadin 291 Rreadin 281 Rreadin 280 Rreadin 291 Rreadin 281 Rreadin 281 Rreadin 281 Rreadin 281 Rreadin 281 Rreadin 281 Rreadin 281 Rreadin 292 Rreadin 291 Rreadin 281 Rreadin 281 Rreadin 281 Rreadin 281 Rreadin 281 Rreadin 281 Rreadin 281 Rreadin 281 Rreadin 281 Rreadin 281 Rreadin 281 Rreadin 281 Rreadin 281 Rreadin 281 Rreadin 292 Rreadin 291 Rreadin 281 Rreadin 281 Rreadin 281 Rreadin 281 Rreadin 281 Rreadin 281 Rreadin 281 Rreadin 292 Rreadin 292 Rreadin 292 Rreadin 293 Rreadin 291 Rreadin 281 Rreadin 291 Rreadin 291 Rreadin 281 Rreadin 291 Rreadin 281 Rreadin 291 Rreadin 281 Rreadin 281 Rreadin 291 Rreadin 281 Rreadin 291 Rreadin 281 Rreadin 291 Rreadin 281 Rreadin 291 Rreadin 291 Rreadin 291 Rreadin 291 Rreadin 291 Rreadin 291 Rreadin 291 Rreadin 291 Rreadin 291			1
wesnerp 445 wesnerp 446 wesperk 447 wesrchr 450 wesperk 447 wesrchr 450 westwich 451 wespen 453 westwich 466 weswes 465 weswidth 466 weswidth 466 weswidth 466 weswidth 466 weswidth 467 wetob 468 wetomb 469 wetrans 470 wetype 472 wewidth 475  N NDEBUG 3, 45 nl_langinfol function 206 nllypesh include file 8 nonlocal goto 178, 321 NULL pointer 14, 15  P passing constants 502 variables 502 perror/ function 209 prioriter, include file 8 powl function 210 printiff function 210 printiff genetic 211 printing error messages 209 process control signal 330 program termination abort 38 areati 89 pseudorandom number functions rand 229 pseudorandom number functions rand 229 pseudorandom number functions rand 229 pseudorandom number functions 329 pseudorandom number functions rand 229 pseudorandom numb		•	10
wesnepy 445 wesneph 446 wesphrk 447 wesherh 450 wesherh 450 westwombs 451 wesherh 450 westwombs 451 wesherh 450 westwombs 451 wesherh 460 westwombs 460 West		Q	_
wesnery 445 wespirk 447 wespirk 450 wesred 450 wesred 451 wespire 451 wespire 450 wester 450 wester 450 wester 451 wespire 451 wespire 453 wester 453 wester 465 weswidth 466 weswidth 466 weswidth 467 wether 468 wether 467 wether 468 wether 468 wether 468 wether 469 wether 475  NOBEBUG 3, 45 noll-alignifo() function 206 nlyres-h include file 8 nonlocal goto 178, 321 NULL pointer 14, 15  NOBEBUG 3, 45 noll-alignifo() function 206 nlyres-h include file 8 nonlocal goto 178, 321 NULL pointer 14, 15  NO offsetof macro 14 opening message catalog 61  P passing constants 502 variables 502 perrorf) function 209 printerh include file 8 powl function 209 printerh include file 8 powl function 209 printerh include file 8 powl function 209 printerh include file 8 powl function 209 printerh include file 8 powl function 209 printerh include file 8 powl function 209 printerh include file 8 powl function 209 printerh include file 8 powl function 209 printerh include file 8 powl function 209 printerh include file 8 powl function 210 printiff) function 210 print	1	gsort() function 228	_
wespirk 447 wesrchr 450 wespirk 447 wesrchr 450 wesrbmbs 451 wesspn 453 westombs 460 weswidth 466 weswidth 466 weswidth 466 weswidth 466 weswidth 468 wetomb 469 wetrans 470 wetype 472 wevidth 475  N NDEBUG 3, 45 nLJanginfof function 206 null pointer 14, 15  N NDEBUG 3, 45 nLJanginfof function 206 rand 27 message catalog 61  P passing constants 502 variables 502 perror() function 209 prointer) include file 8 pow() function 210 printf() function 211 printf() printf() function 211 printf() printf() function 211 printf() printf() function 211 printf() printf() function 211 printf() printf() function 211 printf() printf() function 211 printf() printf() function 210 printf() function 211 printf() printf() function 211	1 2	1 0	
wesrdombs 451 wesrdombs 451 wesrdombs 460 wesvers 455 wesvidth 466 wesvidth 466 wesvidth 466 wesvidth 467 wetromb 468 wetromb 469 wetromb 469 wetromb 475 weith 475 weith 475  N NDEBUG 3, 45 nolleaf goto 178, 321 NULL pointer 14, 15  O  offsetof macro 14 opening message catalog 61  passing constants 502 variables 502 perror() function 20 printff) function 210 printff) generator 210 printff) generator 210 printff include file 8 pow() function 210 printff include file 8 pow() function 210 printff include file 8 pow() function 210 printff include file 8 pow() function 210 printff function 210 printff function 210 printff function 210 printff function 210 printff function 210 printff function 210 printff function 210 printff function 210 printff function 210 printff function 210 printff function 210 printff function 210 printff function 210 printff function 210 printff function 210 printff function 210 printff function 210 printff function 210 printff function 211 p	±.	1	_
westrombs 451 wesspn 453 westombs 460 westrombs 460 westrombs 465 weswidth 466 weswidth 466 westrom 467 wettob 468 wettomb 469 wettrans 470 wettob 468 wettomb 469 wettrans 470 wettob 475  N NDEBUG 3, 45 nl_langinfo() function 206 nlypes.h include file 8 nonlocal goto 178, 321 NULL pointer 14, 15  N P P passing constants 502 variables 502 perror (function 209 pointerh include file 8 nows) function 209 pointerh include file 8 prow() function 210 printf() funct	1		_
westrombs 451 westombs 460 Westward 466 weswidth 466 Weswidth 466 Weswidth 466 Weswidth 467 Wetob 468 Wetomb 469 Wetrans 470 Wetype 472 Weith 475  NDEBUG 3, 45 nl_langinfo() function 236 nnolocal golo 178, 321 NULL pointer 14, 15  O  offsetof macro 14 opening message catalog 61  passing constants 502 variables 502 perrof (panction 20) perrof (panction 210 printf) function 211 printf) function 210 printf) function 210 printf) function 211 printf) function 211 printf) function 211 printf) function 211 printf) function 211 printf) function 211 printf) function 211 printf) function 211 printf) function 211 printf) function 211 printf) function 212 printf) function 211 printf) function 211 printf) function 212 printf) function 211 printf) function 210 printf) function 210 printf) function 211 printf) function 221 printf) function 221 printf) function 221 printf) function 232 program termination abort 38 a text 80 pseudo-random integers 239 pseudorandom number functions rand 239 pseudorandom number functions 239 pseudorandom number functions 239 pseudorandom number functions 239 pseudorandom number functions 239 pseudorandom number functions 239 pseudorandom number functions 239 pseudorandom number functions 239 pseudorandom number functions 239 pseudorandom number functions 239 pseudorandom number functions 239 pseudorandom number functions 239 pseudorandom number functions 239 pseudorandom number functions 239 pseudorandom number functions 239 pseudorandom number functions 239 pseudorandom number functions 239 pseudorand			_
westombs 460     weswes 465     weswidth 466     weswifth 466     weswifth 466     weswifth 466     weswifth 468     wetrans 470     wetromb 469     wetrans 470     wetromb 475     wewidth 475     R  N  NDEBUG 3, 45     nal_langinfo() function 206     nlypes.h include file 8     nonlocal goto 178, 321     NULL pointer 14, 15  O  Offsetof macro 14     opening     message catalog 61  P  passing     constants 502     variables 502     perror (function 209     pointerh include file 8     prov() function 210     printf() function 210		-	_
weswist 465 weswidth 466 westfram 467 wetob 468 wetomb 469 wetrans 470 wetype 472 wewidth 475  N NDEBUG 3, 45 ntlanginfol) function 206 ntlypesh include file 8 nonlocal goto 178, 321 NULL pointer 14, 15  NULL pointer 14, 15  O offsetof macro 14 opening message catalog 61  passing constants 502 variables 502 perror() function 209 pointerh include file 8 pow() function 210 printifig error messages 209 process control signal 330 program termination abort 38 a text 48 exit 80 pseudo-random number functions rand 239 pseudorandom number functions rand 239 pseudorandom number functions rand 239 pseudorandom number functions rand 239 pseudorandom number functions rand 239 pseudorandom number functions rand 239 pseudorandom number functions rand 239 pseudorandom number functions rand 239 pseudorandom number functions rand 239 pseudorandom number functions rand 239 pseudorandom number functions rand 239 pseudorandom number functions rand 239 pseudorandom number functions rand 239 pseudorandom number functions rand 239 pseudorandom number functions rand 239 pxxribiolog function 234 pxxribiol function 235 pxxribiol function 236 pxxribiol function 238 pxxribiol function 238 pxxribiol function 239 pxxribiol function 230 pxxribiol function 239 pxxribiol function 234 pxxribiol function 235 pxxribiol function 234 pxxribiol function 234 pxxribiol function 235 pxxribiol function 234 pxxribiol function 234 pxribiol function 234 pxxribiol function 234 pxribiol functio			1
weswidth 466 weswfm 467 westom 468 wetomb 469 wettom 470 wetype 472 wewidth 475  N N NDEBUG 3, 45 nLlanginfo() function 206 nltypes.h include file 8 nonlocal got 178, 321 NULL pointer 14, 15  O offsetof macro 14 opening message catalog 61  P passing constants 502 variables 502 perror() function 209 pointerh include file 8 pow() function 210 printifty function 210 printifty function 210 printifty function 210 printifty function 210 printifty function 210 printifty function 210 printifty function 210 printifty function 210 printifty function 210 printing error messages 209 process control signal 330 program termination abort 38 a text 48 exit 80 pseudo-random integers 239 pseudorandom number functions rand random function 235 pxxrTOD() function 237 pxxrtiction 238 pxxrtiction 238 pxxrtiction 239 pxxrtiction 238 pxxrtiction 239 pxxrtiction 239 pxxrtiction 239 pxxrtiction 239 pxxrtiction 239 pxxrtiction 239 pxxrtiction 239 pxxrtiction 239 pxxrtiction 239 pxxrtiction 239 pxxrtiction		- 0	
weswfram 467 wetob 468 wetomb 469 wetrans 470 wetype 472 wewidth 475  N  NDEBUG 3, 45 nl Janginfo() function 206 nltypesh include file 8 random access 124, 128 random access 124, 128 random number generator 239, 338 read operations character from stream 116 formatted 123, 313, 339 line from stream 120 reading a character from stream 120 reading a character 142 data items from stream 116 formatted 123, 313, 339 line from stream 120 reading a character 89 scanning 123 reading constants 502 variables 502 perror() function 209 pointerh include file 8 prow() function 210 printifig function 210 printifig function 210 printifig function 210 printifig function 210 printifig function 210 program termination abort 38 a text 48 exit 80 pseudo-random number functions rand 239 pseudorandom number functions rand 239 pseudorandom number functions rand 239 pseudorandom number functions 238  QXXZTOI() function 238 RaND_MAX 15 rand_r() function 238 RaND_MAX 15 rand_r() function 239 rand() function 239 random access 124, 128 random number generator 239, 338 read operations character from stream 142 character from stream 142 character from stream 142 data items from stream 142 character from stream 142 data items from stream 142 character from stream 142 data items from stream 142 record format 103 record input to 230 regorm() function 250 regeror() function 250 regeror() function 257 reame() function 257 respening streams 120 reserving storage -C.TS_malloc_info 73 malloc 180 realloc_247 retrieve locale information 206 retrieve locale information 206 retrieve locale information 206 retrieve locale information 206 retrieve locale information 207 realloc, function 247 reclim 103 record input lought stream 92 record format 103 record input lought stream 92 record format 103 record input lought stream 92 record format 103 record input lought stream 92 record format 103 record input lought stream 92 record format 103 record input lought stream 92 record format 103 record input lought stream 92 record format 103 record input lought stre			_
westorm 468 wetomb 469 wetrans 470 wetype 472 wewldth 475  R  NDEBUG 3, 45 nl_langinfo() function 206 nlypesh include file 8 nonlocal goto 178, 321 NULL pointer 14, 15  O  offsetof macro 14 opening message catalog 61  P  passing constants 502 variables 502 perror() function 209 pointerh include file 8 pow() function 209 prorfly function 209 pointerh include file 8 pow() function 209 prorfly function 209 proress control signal 330 program termination abort 38 a exit 80 pseudo-random integers 239 pseudorandom number functions rand 229  QXXZTOI() function 237			
wetob 468 wetomb 469 wetrans 470 wetype 472 wewidth 475  R Risc) function 238 RAND_MAX 15 rand_r0 function 238 RAND_MAX 15 rand_r0 function 239 rand() function 239 rand() function 239 rand() function 239 random access 124, 128 random number generator 239, 338 read operations  Character from stream 142 data items from stream 142 data items from stream 144 opening message catalog 61  P  passing constants 502 variables 502 perror() function 209 pointer, include file 8 pow() function 210 printf() function 210 printf() function 210 printf() function 210 printf() function 211 printing error messages 209 process control signal 330 program termination abort 38 atexit 48 pseudo-random number functions rand 229 pseudorandom number functions rand 229 pseudorandom number functions rand 229 pseudorandom number functions rand 229  QXXZTOI() function 238 RaND_MAX 15 raid_r() function 238 RAND_MAX 15 rand_r() function 239 rand_r() function 239 rand_r function 239 red operations character from stream 142 data items from stream 142 data items from stream 142 data items from stream 142 data items from stream 142 data items from stream 142 data items from stream 142 rediccion 120 regcomp() function 250 regeth include file 12 regexe_r function 250 regeth include file 12 regexe_r function 250 regeth include file 2 rediccion 120 repror() function 250 regeth include file 12 regexe_r function 250 regeth include file 12 regexe_r function 250 regeth include file 24 relicceto 120 repror() function 250 regeth include file 12 rege			
wetrom 499 wetrans 470 wetype 472 wewidth 475  R  raise() function 238 RAND_MAX 15 rand_rf) function 239 randoff success 124, 128 randoff function 239 random number generator 239, 338 read operations read operations character from stream 142 character from stream 142 character from stream 142 character from stream 142 reading a character 89 scanning 123 reading constants 502 variables 502 perror() function 209 prointerh include file 8 pow() function 210 printifi) function 210 printifi) function 210 printifi) function 210 printifi) function 210 printifi) function 210 program termination abort 38 a texit 48 exit 80 pseudo-random integers 239 pseudorandom number functions rand 239  R  R  RAND_MAX 15 R  RaND_MAX 15 readicy function 239 random number generator 239, 338 read operations character from stream 142 character from stream 142 character from stream 142 character from stream 142 realing a character 89 scanning 123 reading character 142 data 313 data from stream using wide character 142 data 313 data from stream using wide character 142 data 313 data from stream using wide character 142 data 313 data from stream using wide character 142 data ising wide-character format string 482 formalted data 123 items 116 line 146 messages 60 stream 92 wide character from stream 94, 147 wide-character string from stream 94, 147 wide-character string from stream 94, 147 wide-character string from stream 94, 147 wide-character string from stream 94, 147 reallocation 247 real			1
R raise() function 238 RAND_MAX 15 rand_r() function 239 rand() function 239 read operations character from stream 142 character from stream 142 data items from stream 116 formatted 123, 313, 339 line from steal 146 line from steram 92 reading a character 89 scanning 123 reading constants 502 variables 502 variab		gotilitei() randien 200	
NOTEBUG 3, 45 Illanginfo() function 206 Intypesh include file 8 Include file 12 Include file 12 Include file 8 Include file 12 Increamely function 250 Include file 12 Increamely function 257 Include file 12 Increamely function 257 Include file 12 Increamely function 257 Include file 12 Increamely function 257 Include file 12 Increamely function 257 Include file 12 Increamely function 257 Include file 12 Increamely function 257 Include file 12 Increamely function 257 Include file 12 Increamely function 257 Include file 12 Increamely function 250 Increamely function 257 Include file 12 Increamely function 250 Increamely function 257 Increamely function 250 Increamely function 250 Increamely function 250 Increamely function 250 Increamely function 250 Increamely function 250 Increamely function 250 Increamely function 250 Increamely function 250 Increamely function 250 Increamely f			_
N N N PEBUG 3, 45 nLlanginfo) function 206 nltypes.h include file 8 nonlocal goto 178, 321 NULL pointer 14, 15  O O Siffsetof macro 14 opening message catalog 61  P P Sassing constants 502 variables 502 perror) function 209 pointer, include file 8 pow() function 209 pointer, include file 8 pow() function 209 pointer, include file 8 pow() function 209 process control signal 330 program termination abort 38 a texit 48 exit 80 pseudorandom number guachions rand 239  RANND_MAX 15 rand_rof function 239 rand() function 230 regreror() function 250 regeror() function 257 remame() function 257 remame() function 257 remame() function 257 remame() function 257 remame() function 257 remame() function 257 remame() function 257 remame() function 257 remame() function 257 remame() function 257 remame() function 257 remame() function 250 regeror() function 257 remame() function 250 remame() function 257 remame() function 250 remame() function 250 remame() function 257 remame() function 250 remame() function 257 remame() function 250 remame() function 247 relice 247 retrieve data area 236 retrieve locale information 246 retrieve locale information 247 retrieve data area 236 retrieve locale information 24	7.1	D	_
NDEBUG 3, 45 nl_langinfo() function 206 nltypes.h include file 8 nonlocal goto 178, 321 NULL pointer 14, 15  Offsetof macro 14 opening message catalog 61  P passing constants 502 variables 502 perror() function 209 pointerh include file 8 pow() function 209 pointerh include file 8 pow() function 210 printf() function 210 printf() function 211 printing error messages 209 process control signal 330 program ending 48 readire 239 reading and access 124, 128 random number generator 239, 338 read operations reading a character	wcwidth 475	n	_
NDEBUG 3, 45 n l_langinfo function 206 nltypes.h include file 8 nonlocal goto 178, 321 NULL pointer 14, 15  O  Offsetof macro 14 opening message catalog 61  P  passing constants 502 variables 502 perrory function 209 perrory function 209 pointer h include file 8 pow() function 209 pointer h include file 8 read operations reading a character 89 scanning 123 reading a character 89 scanning 123 reading a character 89 constants 502 variables 502 perrory function 209 pointer h include file 8 pow() function 211 printing error messages 209 process control signal 330 program termination abort 38 a texit 48 evit 80 pseudorandom integers 239 pseudorandom integers 239 pseudorandom number functions rand 239  rand() function 239 reading a character 142 character from stdin 142 character 187 data items from stream 116 line from stream 92 reading a character 89 scanning 123 reading a character 89 scanning 123 reading a character 89 scanning 123 reading a character 89 scanning 123 reading a character 89 scanning 123 reading a character 137 data using wide-character format string 482 formatted data 123 items 116 line 146 messages 60 stream 92 wide character from stream 94, 147 wide-character string from stream 96 realloc() function 247 realloca			_
NDEBUG 3, 45  nl_langinfo() function 206  nl_types.h include file 8  nonlocal goto 178, 321  NULL pointer 14, 15  Comparison of formatted 123, 313, 339  Offsetof macro 14  Opening message catalog 61  P  active data items from stream 116  offsetof macro 14  Opening message catalog 61  P  active data items from stream 92  reading character 89  scanning 123  reading character 142  data 313  data from stream using wide character 137  data using wide-character formatt string 482  perror() function 209  pointerh include file 8  prow() function 210  printing cror messages 209  process control signal 330  program termination about 38  atexit 48  exit 80  pseudo-random integers 239  pseudor-andom integers 239  pseudor-andom integers 239  pseudor-andom integers 239  pseudor-andom integers 239  pseudor-andom integers 239  pseudor-andom integers 239  pseudor-andom integers 239  pseudor-andom integers 239  process control sand sand sand sand sand sand sand sand			
random access 124, 128 random access 124, 128 random number generator 239, 338 read operations 114 regexce (hunction 252 regexce) function 252 reading character from stream 114 realloc 123, 313, 339 record ream (Pittion 73 malloc 180 realloc 247 retrieve data area 236 retrieve data area 236 retrieve locale information 240 retrieve data rea 236 retrieve locale information 240 retrieve data area 236 retrieve loca	N		redirection 120
nl langinfo() function 206 nltypes.h include file 8 nonlocal goto 178, 321 NULL pointer 14, 15  O  O  Offsetof macro 14 opening message catalog 61  P  passing constants 502 variables 502 perror() function 29 pointerh include file 8 pow() function 210 printfing error messages 209 process control signal 330 program termination abort 38 a texit 48 exit 80 pseudo-random integers 239 program termination abort 38 atexit 48 exit 80 pseudo-random integers 239 pseudorandom number functions rand 239  nandom aumber function 239 read operations character from string 142 character from stream 142 character from stream 116 formatid 123, 313, 339 line from stream 92 reading a character 89 scanning 123 reading a character 89 scanning 123 reading a character 89 scanning 123 reading a character 89 scanning 123 reading a character 89 reading a character 89 reading a character 89 reading a character 89 reading a character 142 data 313 data from stream using wide character 137 data using wide-character format string 482 formatted data 123 items 116 search 142 data 313 record input/ouput Jaccular 144 strings 342, 367, 374 strings for tokens 378, 379 searching and sorting functions 22 seed 338 send signal 238 separate floating-point value 122 setbuf() function 319 setimph include file 13 regerce() function 257 reame() function 257 rename() function 257 rename() function 257 rename() function 257 rename() function 257 rename() function 257 reading character 142 data 313 data from stream using wide character 137 data using wide-character format string 482 formatted data 123 items 116 search 142 setimes (180 realing constants 502 reserving storage -C_TS_malloc_info 73 malloc 180 reserving storage -C_TS_malloc_info 73 retrieve data area 236 retrieve locale information 206 retrieve locale information 247 retrieve data area 236 retrieve locale information 247 retrieve data area 236 retrieve locale information 247 retrieve data area 236 retrieve locale information 247 retrieve data reading reduction 247 retrieve data reading reduction 247 r	NDEBUG 3 45	rand() function 239	0 1
nltypes.h include file 8 nonlocal goto 178, 321	•	random access 124, 128	0
nonlocal goto 178, 321 NULL pointer 14, 15  Character from stdin 142 character from stream 116 formatted 123, 313, 339 offsetof macro 14 opening message catalog 61  P  about 14 opening constants 502 variables 502 variables 502 variables 502 perrory function 299 pointer, include file 8 powl) function 210 printfing error messages 209 process control signal 330 program termination abort 38 atexit 48 exit 80 pseudo-random integers 239 pseudor-andom integers 239 pseudor-andom integers 239 pseudor-andom integers 239 pseudor-andom integers 239 pseudor-andom integers 239 pseudor-andom integers 239 pseudor-andom number functions rand 239  reach form stream 142 character from stream 142 recharacter from stream 146 remove() function 256 remove() function 257 reamne() function 257 remove() function 257 remove() function 257 remove() function 257 remove() function 256 remove() function 257 remove() function 256 remove() function 257 remove() function 256 remove() function 257 remove() function 259	0 0	random number generator 239, 338	regex.h include file 12
NULL pointer 14, 15  Character from stream 142	* *	read operations	
character from stream 142 removely function 257  offsetof macro 14 line from stdin 146 line from stdin 146 line from stdin 146 reading a character 89 line from stream 92 — C_TS_malloc_debug 71 — C_TS_malloc_info 73 malloc 180 reading a character 142 data 313 reading a character 142 data 313 reading a character 142 data 313 reading a character 142 data 313 retrieve data area 236 retrieve data area 236 retrieve data area 236 retrieve locale information 206 rewind() function 259 removely function 209 formatted data 123 items 116 searching bearch function 54 environment variables 144 strings 342, 367, 374 strings for tokens 378, 379 searching and sorting functions 22 seed 338 send signal 238 record format 103 record input/ouputRacquire 2440 setion 321 setional 321 setional of function 321 setional function 321 setional function 321 setional function 321 setional function 321 setional function 321 setional function 321 setional function 321 setional function 321 setional function 321 setional function 321 setional function 321 setional function 322 setional function 321 setional function 321 setional function 322 setional function 322 setional function 322 setional function 322 setional function 321 setional function 321 setional function 321 setional function 321 setional function 322 setional function 322 setional function 321 setional function 322 setional function 322 setional function 321 setional function 322 setional function 321 setional function 321 setional function 322 setional function 321 setional function 321 setional function 321 setional function 322 setional function 321 setional function 321 setional function 321 setional function 321 setional function 322 setional function 321 setional function 322 setional function 321 setional function 322 setional function 322 setional function 322 setional function 321 setional function 322 setional function 322 setional function 321 setional function 322 setional function 322 setional function 321 setional function 322 setional function 322 setional functi	9	character from stdin 142	
formatted 123, 313, 339 reopening streams 120 reserving storage  offsetof macro 14 line from stream 92C_TS_malloc_debug 71  opening reading a character 89C_TS_malloc_info 73  message catalog 61	TOBE POINCE 11, 10	character from stream 142	· ·
offsetof macro 14 line from stdin 146 line from stream 92 .C.TS_malloc_debug 71 opening reading a character 89 .C.TS_malloc_info 73 malloc 180 reading reading character 142 data 313 malloc 180 realloc 247 retrieve data area 236 retrieve locale information 206 retrieve locale information 206 rewind() function 259 caraibles 502 string 482 formatted data 123 items 116 line 146 printf() function 210 printf() function 211 printf() function 211 printf() function 211 process control signal 330 record input/ouput sexit 48 exit 48 exit 48 exit 80 pseudo-random integers 239 pseudorandom number functions rand 239 line from stdin 146 line from stream 92 acading reading a character 89 acading a character 89 acading a character 89 acading a character 89 acading a character 89 acading a character 89 acading a character 89 acading a character 180 acading 23 malloc 180 acading 247 retrieve data area 236 retrieve locale information 206 rewind() function 259 acading in alloc 180 acading 482 formatted data 123 items 116 searching 482 scanf() function 313 searching bearch function 54 environment variables 144 strings 342, 367, 374 strings for tokens 378, 379 searching and sorting functions 22 seed 338 send signal 238 separate floating-point value 122 setbuf() function 319 setjmp() function 321 setjmp() function 321 setjmp() function 321 setlocale() function 322		data items from stream 116	rename() function 257
offsetof macro 14	$\circ$	formatted 123, 313, 339	reopening streams 120
opening message catalog 61  reading a character 89 scanning 123 reading character 142 data 313 constants 502 variables 502 perror() function 209 pointer.h include file 8 pow() function 210 printf() function 211 printing error messages 209 process control signal 330 program termination abort 38 atexit 48 pseudo-random integers 239 pseudorandom number functions rand 239  reading a character 89 scanning 123 malloc 180 realloc 247 retrieve data area 236 retrieve locale information 206 rewind() function 259  S scanf() function 313 searching becarch function 54 environment variables 144 strings 342, 367, 374 strings of tokens 378, 379 searching and sorting functions 22 seed 338 send signal 238 separate floating-point value 122 setbuf() function 319 setimp() function 321 setimp() function 321 setimp() function 321 setimp() function 321 setiocale() function 321		line from stdin 146	reserving storage
message catalog 61 reading reading character 142 data 313 retrieve data area 236 retrieve dotale information 206 retrieve loca	offsetof macro 14	line from stream 92	_C_TS_malloc_debug 71
reading realloc 247 retrieve data area 236 retrieve locale information 206 retrieve locale information 206 retrieve locale information 206 retrieve locale information 206 retrieve locale information 206 retrieve locale information 206 retrieve locale information 206 retrieve locale information 206 retrieve locale information 206 retrieve locale information 206 retrieve locale information 206 retrieve locale information 206 retrieve locale information 206 retrieve locale information 206 retrieve locale information 259  S  S  S  S  S  S  S  S  S  S  S  S  S	opening	reading a character 89	_C_TS_malloc_info 73
character 142 retrieve data area 236 retrieve locale information 206 retrieve locale information 206 retrieve locale information 206 retrieve locale information 206 retrieve locale information 206 retrieve locale information 206 retrieve locale information 206 retrieve locale information 206 retrieve locale information 259  Solution 210	message catalog 61	scanning 123	malloc 180
passing constants 502 variables 502 perror() function 209 formatted data 123 items 116 line 146 printing error messages 209 process control signal 330 program termination abort 38 a texit 48 exit 80 pseudo-random number functions rand 239 record input/ouput serious data 313 adata from stream using wide character format straing wide-character format string 482 formatted data 123 items 116 line 146 messages 60 stream 92 wide character from stream 94, 147 wide-character string from stream 94, 147 strings 342, 367, 374 strings for tokens 378, 379 searching and sorting functions 22 seed 338 send signal 238 send signal 238 separate floating-point value 122 settif() function 319 setjmp() function 321 setjmp() function 321 setjmp() function 322		reading	realloc 247
passing constants 502 character 137 data using wide character format string 482 perror() function 209 formatted data 123 pow() function 210 line 146 printf() function 211 messages 60 signal 330 program termination abort 38 atexit 48 exit 80 pseudorandom number functions 239 record input/ouput setlocale() function 320 formatted data 123 setlocale() function 247 setlocale() function 247 setlocale() function 247 setlocale() function 313 searching bearch function 54 environment variables 144 strings 342, 367, 374 strings for tokens 378, 379 searching and sorting functions 22 seed 338 send signal 238 separate floating-point value 122 setbuf() function 319 setjmp.h include file 13 setjmp() function 321 setlocale() function 322	_	character 142	retrieve data area 236
constants 502 variables 502 perror() function 209 pointer.h include file 8 pow() function 210 printf() function 211 printing error messages 209 process control signal 330 program termination abort 38 atexit 48 exit 80 pseudo-random integers 239 pseudorandom number functions rand 239  character 137 data using wide-character format string 482 formatted data 123 items 116 line 146 messages 60 stream 92 wide character from stream 94, 147 wide-character string from stream 96 realloc() function 247 reallocation 247 record input/ouput  _Racquire 240 Rclose 241  scanf() function 313 searching bsearch function 54 environment variables 144 strings 342, 367, 374 strings for tokens 378, 379 searching and sorting functions 22 seed 338 send signal 238 separate floating-point value 122 setbuf() function 319 setjmp.h include file 13 setipp() function 321 setlocale() function 322	Р	data 313	retrieve locale information 206
constants 502 variables 502 perror() function 209 pointer.h include file 8 pow() function 210 printf() function 211 printing error messages 209 process control signal 330 program termination abort 38 atexit 48 exit 80 pseudo-random integers 239 pseudorandom number functions rand 239  constants 502 data using wide-character format string 482 formatted data 123 items 116 line 146 messages 60 stream 92 wide character from stream 94, 147 wide-character string from stream 96 realloc() function 247 reallocation 247 recfm 103 record format 103 record format 103 record input/ouput _Racquire 240 _Rclose 241  Ascusing wide-character format string 482 scanf() function 313 searching bsearch function 54 environment variables 144 strings 342, 367, 374 strings or tokens 378, 379 searching and sorting functions 22 seed 338 separate floating-point value 122 setbuf() function 319 setjmp.h include file 13 setjmp() function 321 setlocale() function 321	nassing	data from stream using wide	rewind() function 259
variables 502 perror() function 209 pointer.h include file 8 pow() function 210 printf() function 211 printing error messages 209 process control signal 330 program termination abort 38 atexit 48 exit 80 pseudo-random integers 239 pseudorandom number functions rand 239  data using wide-character format string 482 formatted data 123 scanf() function 313 searching bsearch function 54 environment variables 144 strings 342, 367, 374 strings for tokens 378, 379 searching and sorting functions 22 seed 338 send signal 238 separate floating-point value 122 setimp.h include file 13 setimp() function 311 searching bsearch function 54 environment variables 144 strings 342, 367, 374 strings for tokens 378, 379 searching and sorting functions 22 seed 338 send signal 238 separate floating-point value 122 setimp.h include file 13 setimp() function 321 setimp() function 321 setimp() function 321 setiocale() function 321	1 0		
perror() function 209 pointer.h include file 8 pow() function 210 printf() function 211 printing error messages 209 process control signal 330 program termination abort 38 atexit 48 exit 80 pseudo-random integers 239 pseudorandom number functions rand 239  string 482 formatted data 123 items 116 line 146 messages 60 stream 92 wide character from stream 94, 147 wide-character string from stream 96 realloc() function 247 reallocation 247 record input/ouput  _Racquire 240 _Rclose 241  scanf() function 313 searching bsearch function 54 environment variables 144 strings 342, 367, 374 strings for tokens 378, 379 searching and sorting functions 22 seed 338 send signal 238 separate floating-point value 122 setbuf() function 319 setjmp.h include file 13 setjmp() function 321 setlocale() function 321		data using wide-character format	
pointer.h include file 8 pow() function 210 printf() function 211 printing error messages 209 process control signal 330 program termination abort 38 atexit 48 exit 80 pseudo-random integers 239 pseudorandom number functions rand 239 formatted data 123 items 116 line 146 messages 60 stream 92 wide character from stream 94, 147 wide-character string from stream 96 realloc() function 247 reallocation 247 record input/ouput  _Racquire 240 _Rclose 241  formatted data 123 scanf() function 313 searching bsearch function 54 environment variables 144 strings 342, 367, 374 strings for tokens 378, 379 searching and sorting functions 22 seed 338 send signal 238 separate floating-point value 122 setbuf() function 319 setjmp.h include file 13 setjmp() function 321 setlocale() function 321 setlocale() function 322		string 482	S
pow() function 210 printf() function 211 printing error messages 209 process control signal 330 program termination abort 38 atexit 48 exit 80 pseudo-random integers 239 pseudorandom number functions rand 239 searching bsearch function 54 environment variables 144 strings 342, 367, 374 strings for tokens 378, 379 searching and sorting functions 22 seed 338 send signal 238 separate floating-point value 122 setbuf() function 319 setjmp.h include file 13 setjmp() function 321 setlocale() function 321 setlocale() function 322	1 "	formatted data 123	
printf() function 211  printing error messages 209 process control signal 330 program termination abort 38 atexit 48 exit 80 pseudo-random integers 239 pseudorandom number functions rand 239  printif() function 211 messages 60 stream 92 wide character from stream 94, 147 wide-character string from stream 96 realloc() function 247 reallocation 247 record format 103 record input/ouput  _Racquire 240 _Relose 241  bsearch function 54 environment variables 144 strings 342, 367, 374 strings for tokens 378, 379 searching and sorting functions 22 seed 338 send signal 238 separate floating-point value 122 setbuf() function 319 setjmp.h include file 13 setjmp() function 321 setlocale() function 321 setlocale() function 322	-	items 116	v .
printing error messages 209 stream 92 wide character from stream 94, 147 strings 342, 367, 374 strings for tokens 378, 379 searching and sorting functions 22 realloc() function 247 searching and sorting functions 22 seed 338 atexit 48 recfm 103 recio.h include file 8 record format 103 record input/ouput setjmp.h include file 13 setjmp() function 321 setlocale() function 322	±	line 146	0
error messages 209  process control  signal 330  program termination abort 38 atexit 48 exit 80  pseudo-random integers 239  pseudorandom number functions rand 239  error messages 209  wide character from stream 94, 147  wide-character string from stream 96 realloc() function 247  strings 342, 367, 374  strings for tokens 378, 379  searching and sorting functions 22  seed 338  send signal 238  separate floating-point value 122  setbuf() function 319  setjmp.h include file 13  setjmp() function 321  setlocale() function 321  setlocale() function 322	· · · · · · · · · · · · · · · · · · ·	messages 60	
process control signal 330 program termination abort 38 atexit 48 exit 80 pseudo-random integers 239 pseudorandom number functions rand 239 signal 330  wide-character string from stream 96 realloc() function 247 reallocation 247 searching and sorting functions 22 seed 338 send signal 238 separate floating-point value 122 setbuf() function 319 setjmp.h include file 13 setjmp() function 321 setlocale() function 322		stream 92	
signal 330  program termination abort 38 atexit 48 exit 80  pseudo-random integers 239 pseudorandom number functions rand 239  segrating functions 22  realloc() function 247 seed 338 searching and sorting functions 22 seed 338 send signal 238 separate floating-point value 122 setbuf() function 319 setjmp.h include file 13 setjmp() function 321 setlocale() function 322	.9	wide character from stream 94, 147	9
program termination abort 38 atexit 48 exit 80 pseudo-random integers 239 pseudorandom number functions rand 239 recinction 247 reallocation 247 seed 338 send signal 238 separate floating-point value 122 setjust 103 record format 103 record input/ouput _Racquire 240 _Relose 241 setlocale() function 321 setlocale() function 322	1	wide-character string from stream 96	9
abort 38 recfm 103 send signal 238 send signal 238 send signal 238 send signal 238 send signal 238 send signal 238 separate floating-point value 122 setbuf() function 319 setjmp.h include file 13 setjmp.h include file 13 setjmp() function 321 setlocale() function 321 setlocale() function 322		e e	
atexit 48 recim 103 separate floating-point value 122 recic.h include file 8 record format 103 setbuf() function 319 record input/ouput setjmp.h include file 13 record input/ouput setjmp() function 321 record input/ouput setjmp() function 321 setlocale() function 322			
exit 80  pseudo-random integers 239  pseudorandom number functions rand 239  recio.n include file 8  record format 103 record input/ouput  _Racquire 240 Rclose 241  setbuf() function 319 setjmp.h include file 13 setjmp() function 321 setlocale() function 322		recfm 103	=
pseudo-random integers 239 pseudorandom number functions rand 239 record format 103 record input/ouput _Racquire 240 Rclose 241 setbut() function 319 setbut() function 319 setpup.h include file 13 setjmp.h include file 13 setjmp() function 321 setlocale() function 321		recio.h include file 8	·
pseudo-random integers 239 pseudorandom number functions rand 239 record input/ouput _Racquire 240 Rclose 241 setjmp.h include file 13 setjmp() function 321 setlocale() function 322			· ·
rand 239  Recluse 241  Resulting 240  Recluse 241  Resulting 240  SetJmp() function 321  SetJose() function 322			, <u>.</u>
rand 259  Relose 241  Setiocate() function 522	1	· ·	
rand_r 239 -		. •	setiocale() function 322
	rand_r 239		

setting	stream input/output (continued)	string manipulation (continued)
bytes to value 203	sprintf 335	strpbrk 367
setvbuf() function 328	sscanf 339	strrchr 373
signal handling 490	swprintf 385	strspn 374
signal.h include file 13	swscanf 387	strstr 375
signal() function 330	tmpfile 392	strtod 376
sin() function 332	ungetc 399	strtok 378
sine 332	ungetwc 401	strtok_r 379
sinh() function 333	va_arg 402	strtol 380
		strxfrm 384
size_t 13	va_end 402	
snprintf() function 334	va_start 402	wcsstr 455
sorting	vfprintf 404	wcstok 457
quick sort 228	vfscanf 406	string.h include file 16
sprintf() function 335	vfwprintf 407	strings
sqrt() function 337	vfwscanf 409	comparing 348, 362
srand() function 338	vprintf 411	concatenating 341
sscanf() function 339	vscanf 412	converting
standard types	vsnprintf 414	to floating-point 51
FILE 15	vsprintf 415	to integer 50
stdarg.h include file 13	vsscanf 416	to long integer 51
stddef.h include file 13	vswprintf 418	copying 347
stdio.h include file 14	vswscanf 420	ignoring case 343, 346, 348
stdlib.h include file 15	vwprintf 422	initializing 364
stopping	vwscanf 423	length of 358
program 38	wprintf 481	reading 92
storage allocation 57	wscanf 482	searching 342, 367, 374
strcasecmp() function 340	stream orientation 130	searching for tokens 378, 379
strcat() function 341	streams	strstr 375
strchr() function 342	access mode 120	writing 112
strcmp() function 343	appending 100, 120	strlen() function 358
strcmpi() function 345	binary mode 120	strncasecmp() function 359
strcoll() function 346	buffering 319	strncat() function 361
strcpy() function 347	changing current file position 124,	strncmp() function 362
strcspn() function 348	128	strncpy() function 364
strdup() function 350	changing file position 259	strnicmp() function 365
stream I/O functions 27	formatted I/O 123, 211, 313, 335, 339	strnset() function 366
stream input/output	opening 100	strpbrk() function 367
fclose 82	reading characters 89, 142	strptime() function 369
feof 86	reading data items 116	strrchr() function 373
ferror 87	reading lines 92, 146	strset() function 366
fflush 87	reopening 120	strspn() function 374
fgetc 89	rewinding 259	strstr() function 375
fgets 92	text mode 120	strtod() function 376
fopen 100	translation mode 120	strtok_r() function 379
fprintf 108	ungetting characters 399	strtok() function 378
fputc 109	updating 100, 120	strtol() function 380
fputs 112	writing characters 109, 221	strtoll() subroutine
fputwc 113	writing data items 136	character string to long long
fputws 115	writing lines 224	integer 380
*	ĕ	
fread 116	writing strings 112	strtoul() function 382
freopen 120	strerror() function 350	strtoull() subroutine
fscanf 123	strfmon() function 351	character string to unsigned long long
fseek 124	strftime() function 354	integer 382
ftell 128	stricmp() function 357	strxfrm() function 384
fwrite 136	string manipulation	swprintf() function 385
getc 142	strcasecmp 340	swscanf() function 387
getchar 142	strcat 341	system() function 388
gets 146	strchr 342	
printf 211	strcmp 343	
putc 221	strcoll 346	Т
putchar 221	strcpy 347	<del>-</del>
puts 224	strespn 348	tan() function 389
rewind 259	strlen 358	tangent 389
		tanh() function 390
scanf 313	strncasecmp 359	testing
setbuf 319	strncat 361	ASCII value 158
setvbuf 328		
: .6 22.1	strncmp 362	character property 159, 162
snprintf 334	strncmp 362 strncpy 364	character property 159, 162 isalnum 156

testing (continued)	trigonometric functions (continued)	wcsptime() function 448
isalpha 156	asin 44	wcsrchr() function 450
iscntrl 156	atan 47	wcsrtombs() function 451
isdigit 156	atan2 47	wcsspn() function 453
isgraph 156	cos 66	wcsstr() function 455
islower 156	cosh 67	wcstod() function 455
isprint 156	sin 332	wcstok() function 457
ispunct 156	sinh 333	westol() function 458
isspace 156	tan 389	wcstol() subroutine
-		
isupper 156	tanh 390	wide character to long long
isxdigit 156	type conversion	integer 458
state object for initial state 190	atof 49	wcstombs() function 460
wide alphabetic character 160	atoi 50	wcstoul() function 463
wide alphanumeric character 160	atol 51	wcstoull() subroutine
wide control character 160	strtod 376	wide-character string to unsigned long
wide decimal-digit character 160	strtol 380	long 463
wide hexadecimal digit 160	strtoul 382	wcstr.h include file 17
wide lowercase character 160	toascii 394	wcswcs() function 465
wide non-alphanumeric	wcstod 455	wcswidth() function 466
character 160	wcstol 458	wcsxfrm() function 467
wide non-space character 160	wcstoul 463	wctob() function 468
wide printing character 160		wctomb() function 469
wide uppercase character 160		wctrans() function 470
wide whitespace character 160	U	wctype.h include file 17
testing state object for initial state 190	O	wetype() function 472
time	ungetc() function 399	wewidth() function 475
asctime 41	ungetwc() function 401	wide character string functions 36
	updating files 83	
asctime_r 43		wmemchr() function 476
converting from structure to		wmemcmp() function 477
string 41	V	wmemcpy() function 478
converting from structure to string	-	wmemmove() function 479
(restartable version) 43	va_arg() function 402	wmemset() function 480
correcting for local time 173, 174	va_end() function 402	wprintf() function 481
ctime 68	va_start() function 402	write operations
ctime_r 69	variable argument functions 32	character to stdout 109, 221
difftime 76	verify condition 45	character to stream 109, 221, 399
function 173, 174	vfprintf() function 404	data items from stream 136
functions 24	vfscanf() function 406	formatted 108, 211, 335
gmtime 151	vfwprintf() function 407	line to stream 224
gmtime_r 153	vfwscanf() function 409	printing 136
localtime 173	vprintf() function 411	string to stream 112
localtime_r 174	vscanf() function 412	writing
mktime 204	vsnprintf() function 414	character 109, 221
strftime 354	vsprintf() function 415	data items from stream 136
time 391	vsscanf() function 416	formatted data to a stream 108
time.h include file 16	vswprintf() function 418	string 112, 224
time() function 391	vswscanf() function 420	wide character 113, 225, 227
tm structure 151, 153		
The state of the s	1 "	wide characters to a stream 133
TMP_MAX 393	vwscanf() function 423	wide-character string 115
tmpfile() function		wscanf() function 482
names 14	14/	
number of 14	W	V
tmpnam() function	wchar.h include file 17	X
file names 14	wertomb() function 425	xxcvt.h include file 18
tmpnam() 393	wescat() function 430	xxdtaa.h include file 18
toascii() function 394	weschr() function 431	xxenv.h include file 18
tokens	V	
strtok 378	wcscmp() function 433	xxfdbk.h include file 18
strtok_r 379	wcscoll() function 434	
tokenize string 378	wcscpy() function 435	
tolower() function 395	wcscspn() function 436	
toupper() function 395	wcsftime() function 437	
towctrans() function 396	wcslen() function 440	
towlower() function 397	wcslocaleconv() function 441	
townower() function 397	wcsncat() function 442	
	wcsncmp() function 443	
trigonometric functions	wcsncpy() function 445	
acos 40	zuzambulch function 147	

wcspbrk() function 447

## Readers' Comments — We'd Like to Hear from You

iSeries ILE C/C++ **Run-Time Library Functions** 

Phone No.

Version 5					
Publication No. SC41-560	07-02				
Overall, how satisfied are	e you with the info	ormation in this	book?		
	Very Satisfied	Satisfied	Neutral	Dissatisfied	Very Dissatisfied
Overall satisfaction					
How satisfied are you the	at the information	in this book is:			
	Very Satisfied	Satisfied	Neutral	Dissatisfied	Very Dissatisfied
Accurate Complete Easy to find Easy to understand Well organized Applicable to your tasks					
Thank you for your respo When you send comment way it believes appropria	s to IBM, you gran	t IBM a nonexclu	usive right to use	or distribute your o	comments in any
Name		Ac	ldress		
Company or Organization	1				

Readers' Comments — We'd Like to Hear from You SC41-5607-02



Cut or Fold Along Line

Fold and Tape

Please do not staple

Fold and Tape



NO POSTAGE NECESSARY IF MAILED IN THE UNITED STATES

## **BUSINESS REPLY MAIL**

FIRST-CLASS MAIL PERMIT NO. 40 ARMONK, NEW YORK

POSTAGE WILL BE PAID BY ADDRESSEE

IBM CORPORATION ATTN DEPT 542 IDCLERK 3605 HWY 52 N ROCHESTER MN 55901-7829



Fold and Tape

Please do not staple

Fold and Tape

# IBM.

Printed in USA

SC41-5607-02

