# Breast Cancer: When Good DNA Goes Bad Name

Student Activity

l

#### Open the TI-Nspire document When Good DNA Goes Bad.tns.

You've probably heard about **cancer** before and you may have a loved one with some form of the disease. There are many types of cancer but they all share some common characteristics. In this lesson, we'll learn about what makes a healthy cell turn into a cancer cell. We'll also learn about the work that **Sanford Research** is doing to learn about cancer in order to find better treatments and techniques for fighting the disease. Throughout this lesson, you'll learn about Dr. Kristi Egland, a mom, a scientist, and a breast cancer survivor.

#### Move to pages 1.2—1.4.


- 1. Pages 1.2 through 1.4 introduce you to Dr. Kristi Egland's story. She is both a breast cancer researcher at Sanford Research in Sioux Falls, South Dakota and a breast cancer survivor.
- 2. Read through these pages to become familiar with Dr. Egland's story and background on cancer.

#### Move to page 1.5.

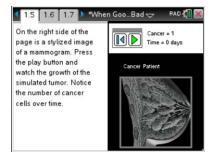
 On page 1.5, press the play button to see a simulated tumor form within the image of the breast. Pay attention to how the number of cells changes over time.

#### Move to page 1.6

4. Page 1.6 explains the differences between malignant and benign tumors.



\*When Goo...Bad



1.2 1.3 1.4 ▶ \*Breast Ca…d\_2
 □

get aggressive with the aggressor.

When Dr. Kristi Egland, a breast cancer scientist at Sanford Research, was diagnosed with breast cancer (Stage 3 Triple Negative Invasive Ductal Carcinoma) on June 29, 2007, these were some of the first words that came to her mind. Things looked grim as she watched the large, 4 cm tumor appear on her mammogram image. A biopsy was done and the results led to Dr. Kristi's decision to

'l'm Gonna Die''

RAD 🚺 🗙

# I.4 1.5 1.6 ▶ \*When Goo...Bad RAD RAD

Most lumps that are detected in the breast are **benign**, which means that they are not cancerous. They don't spread to other areas of the body and typically do not cause harm to a person.

Breast cancer, on the other hand, is malignant, and it may spread to other parts of the body, which is called metastasis, and this is of great concern to someone who is diagnosed with breast cancer.

nen Good

Class

1.1 1.2 1.3



Student Activity

Class \_

#### Move to page 1.7.

Answer the question here and/or in the .tns file.

- Q1. A "cyst" is a sac filled with fluid that is pretty common in people. The contents are contained in the sac and cannot move to another part of the body. A cyst is:
  - A. Benign
  - B. Malignant
  - C. Metastatic

#### Move to pages 1.8--1.9.

5. Pages 1.8 and 1.9 allow you to explore the different parts of a breast and the possible places where cancer can happen.

1.5 1.6	1.7	🕨 *When Goo Bad 🗢	RAD 🚺 🗙
common in	people d canno	sac filled with fluid that e. The contents are cor ot move to another part	ntained in
() A. E	Benign		
ОВ. М	/aligna	int	
O C. N	/letasta	atic	



1.9	1.10 1.11 🕨 "When GooBad 🗢 🛛 🕅 🔀
Q2. V	Which part of the breast produces milk?
0	A. Ducts
0	B. Lobes
0	C. Adipose Tissue
0	D. Muscles

Q3. R had? (	1.10 1.11 • • • • • • • • • • • • • • • • •
0	A. Ducts
0	B. Lobes
0	C. Ribs
0	D. Adipose Tissue

## Move to pages 1.10-1.11.

Answer the questions here and/or in the .tns file.

- Q2. Which part of the breast produces milk?
  - A. Ducts
  - B. Lobes
  - C. Adipose Tissue
  - D. Muscles

Q3. Remember the type of breast cancer that Kristi had? Go back to the breast image and predict where her cancer started.

- A. Ducts
- B. Lobes
- C. Ribs
- D. Adipose Tissue

## Breast Cancer: When Good DNA Goes Bad Name

Student Activity

1.13 1.14 1.15

## Move to pages 1.12—1.13.

 Pages 1.12 and 1.13 introduce Dr. Anu Gaba, a medical oncologist and clinical researcher at Sanford Health. Dr. Gaba and Dr. Egland work with teams to understand cancer and how to treat it.



Dr. Anu Gaba, a Medical Oncologist & Clinical Researcher at Sanford Health, treats breast cancer patients and works with a team of specialists to fight cancer on a molecular and cellular level.

\*When Goo...Bad

The Replication Game

#### Move to pages 1.14—1.15.

7. Go to page 1.14 to play the Replication Game. Try it at different speeds to see how many mistakes you make while replicating a strand of DNA. Understand that the purpose of this game is to show that mistakes can happen when DNA replicates and sometimes these mistakes lead to healthy cells becoming cancer cells.

#### Move to pages 1.16—1.18.

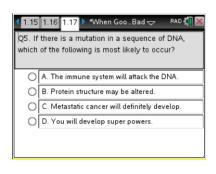
Answer questions here and/or in the .tns file.

- Q4. Which of the following is an INCORRECT pairing?
  - A. T--A
  - B. C--G
  - C. A--G
  - D. A--T

Q5. If there is a mutation in a sequence of DNA, which of the following is most likely to occur?

- A. The immune system will attack the DNA.
- B. Protein structure may be altered.
- C. Metastatic cancer will definitely develop.
- D. You will develop super powers.

_	1.15 1.16 ▶ •When Goo_Bad   PAD ∰ X Which of the following is an INCORRECT Ig?
0	A. T-A
0	B. C-G
0	C. A-G
0	D. A-T



## Breast Cancer: When Good DNA Goes Bad Name

When your DNA replicates prior to mitosis of a cell, there are

about 6 billion bases (A,T,C,G) that must be exactly copied. If

you replicated 100 bases per second, how long would it take to

#### Student Activity , Îĥ

replicate all of the DNA just one time?

to understand and accurately treat it.

- ©2015 Texas Instruments Incorporated

#### Class

#### 1.16 1.17 1.18 > \*When Goo...Bad 🗢 RAD 🚺 Q6. When your DNA replicates prior to mitosis of a cell, there are about 6 billion bases (A.T.C.G) that must be exactly copied. If you replicated 100 bases per second, how long would it take to replicate all of the DNA just one time?

\*When Goo...Bad 🤜

1.17 1.18 1.19

#### Move to page 1.19.

8. Page 1.19 discusses how certain lifestyle choices can increase the chance of getting cancer. Although you can reduce your chances of getting cancer by making good choices, cancer can happen to anyone at anytime.

## Move to pages 1.20-1.21.

9. These pages talk about Dr. Egland's double mastectomy and subsequent chemotherapy and radiation therapy.

10. Dr. Gaba and a whole team of researchers are involved in

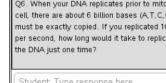
identifying the specific elements to an individual patient's cancer.

Cancer is specific to the person and requires a team of specialists

#### 1.19 1.20 1.21 \*When Goo…Bad 🗢 Diagnosis, Treatment, Care

chances of survival.

When patients like Dr. Kristi are diagnosed with breast cancer, Dr. Gaba & an entire team of professionals seek to provide EACH patient with the most comprehensive care possible. Specialists in Radiology, Surgery, Reconstruction, Chemotherapy, Radiation Therapy and Genetics work together. Nurses, lab technicians, physicians and other professionals all commit themselves to the individual requiring care.





Q6.

Student: Type response here.

Making Good Choices. And yet... Lifestyle choices are so important. If you don't

smoke, exercise regularly, and maintain healthy eating habits, you can really reduce the liklihood

that you will mutate DNA and develop cancer. Smoking is a direct cause of nearly 1/3 of all

cancer deaths. Other factors such as genetic conditions, hormone issues and immune system challenges can increase mutation rates in the DNA, increasing the risk of developing cancer.

#### The Battle Begins Dr. Kristi chose to undergo a procedure called a

🚺 1.19 1.20 1.21 🕨 \*When Goo…Bad 🗢

4

double mastectomy, a surgery that removes both breasts, and she also had several lymph nodes removed. After surgery, Kristi endured 8 rounds of

chemotherapy and 33 rounds of radiation therapy. She was fighting for her life. Because of the advanced stage of her cancer, Kristi had to pursue an extremely aggressive treatment to increase her

## Breast Cancer: When Good DNA Goes Bad Name\_

Student Activity

#### Move to page 1.22.

Answer question here or in the .tns file.

- Q7. What do you think a "cancer doctor" is called?
  - A. Pathologist
  - B. Radiologist
  - C. Oncologist
  - D. Cardiologist

#### Move to page 1.23.

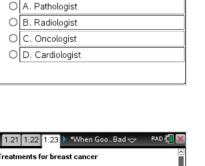
11. Page 1.23 documents various treatment options for breast cancer. Read through these treatments and think about the possible benefits and drawbacks of each.

#### Move to page 1.24.

12. Read through page 1.24 to get a sense of the side-effects of some of the therapy Dr. Egland had to go through. Treating cancer can be tough on the body.


#### Move to pages 2.1–2.2.

13. Explore the simulation on page 2.1. Click on the play button to see how cancer cells multiply over time. Click the up/down arrows to select different patients and see what happens with each of them. Think about which patients had treatment and which did not.



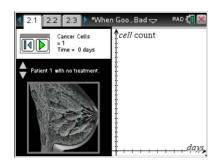
🚺 1.20 1.21 1.22 🕨 \*When Goo...Bad 🗢 👘 RAD 🚺 🎽

Q7. What do you think a "cancer doctor" is





As the days crawled by, brutal side effects started for Dr. Kristi. She asked "Why me?" Recovery from surgery was excruciating. The chemotherapy that was intended to kill cancer cells also destroyed other fast-growing cells, causing Kristi's hair to fall out. Kristi's fingers and toes also lost their sensitivity and she experienced exhaustion. The chemotherapy caused some of her chest muscles started getting tight and sore.]



Class

called?

# Breast Cancer: When Good DNA Goes Bad Name\_

Student Activity Ĩĥ

## Move to pages 2.3-2.4.

Answer questions here or in the .tns file.

- From the simulation, which patient had the most successful Q8. treatment?
  - A. Patient 1
  - B. Patient 2
  - C. Patient 3
- Q9. Which of the following best describes Patient 3's cancer based on the simulation?
  - A. Had treatment on day 500; currently disease free.
  - B. Had treatment at day 100; currently disease free.
  - C. Had treatment at day 100, but her cancer has metastasized.

## Move to page 2.5–2.7.

14. Pages 2.5 through 2.6 conclude the lesson with news that Dr. Kristi Egland is cancer-free. Pages 2.5 and 2.6 talk about the future of breast cancer research and treatment through innovative studies, such as the ELSA Clinical Study.

Class

2.1	2.2 2.3 🕨 "When GooBad 🗢 🛛 🕅 🗶
	rom the simulation, which patient had the succesful treatment?
0	A. Patient 1
0	B. Patient 2
0	C. Patient 3

2.2	2.3	2.4	Þ	*	٧	Vh	he	n	۹ ۵	<u> </u>	0.	E	3a	d⊲	~			RA	D≮		×
Q9. Which of the following best describes Patient 3's cancer based on the simulation?																					
0	A. Treatment on day 500; Currently cancer free																				
0	B. Tr free	eatme	ent	ta	at	td	la	y	/ 1	0	0;	С	u	rre	nt	ly	С	an	ce	r	
0	C. Tr meta:	eatme stasiz			at	t d	la	iy	/ 1	0	0	bı	Jt	he	er	ca	nc	e	r ha	as	

4	2.3	2.4	2.5	🕨 *When Goo…Bad 🗢	RAD 🚺 🗙
F	lope				

In spite of the physical, mental and emotional tolls that beat Kristi down day after day, week after week, Kristi stayed positive. Each check-up brought news of a body that appeared to be free from cancer!

When the treatments were finally over, she asked herself "Why did it work for me? How can I use my struggle to help others?"