Will It Float or Sink? Student Activity

Why do some things float and others sink? Have you ever wondered

Open the TI-Nspire document Will It Float or Sink.tns.

why ice floats in water? Have you wondered why a rock sinks in water, while polystyrene foam floats? What physical properties make some objects float and others sink? In this activity, you'll use a simulation to explore these questions.

Density is a physical property that indicates whether an object will sink or float. Density is the ratio of an	
object's mass to its density.	

Density = Mass Volume

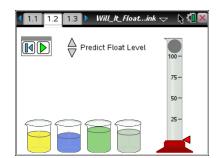
The units for density in this simulation are grams per milliliter, or g/mL. When an object floats on water, then the density of that object is less than that of water.

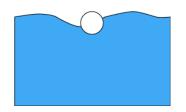
The same idea applies with liquids. If you were to combine oil and water, eventually the layer of oil would collect above the layer of water. This is because oil is less dense than water.

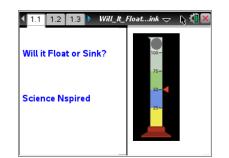
The simulation contains a virtual density column. Four beakers with different liquids (called solutions) of different densities are shown. Your task is to calculate the density of each of the four solutions. Then, based on the results, predict the order in which the layers will settle. Finally, you will predict where a solid object will float when dropped into the column.

Move to pages 1.2 – 1.3.

- Move the cursor over a beaker, and you will see the mass and volume measures for a solution. Record this data in the table on the next page.
 - a. IMPORTANT: If you select the beaker, the liquid will be "poured" into the cylinder, forcing you to reset.
 - b. WARNING: When you press the Reset button *I*, the values for mass and volume change to new values.













Name	
Class	

Container 1	Container 2	Container 3	Container 4
Mass:	Mass:	Mass:	Mass:
Volume:	Volume:	Volume:	Volume:

2. Use the *Calculator* page 1.3 or the Scratchpad to calculate the density of each solution.

Q1. What is the formula for calculating density?

Container 1	Container 2	Container 3	Container 4
Density:	Density:	Density:	Density:

3. Once you have calculated the densities, return to page 1.2 and click on the solution containers in the order in which they will settle in a graduated cylinder.

If you select an incorrect order, you will "win a Goat". Reset 🔣 the page and try again.

4. Hover the cursor over the solid ball to reveal the mass and volume.

Mass: _____ Volume: _____

5. Use the calculator page 1.3 to calculate the density of the solid ball.

Density of Solid Ball: _____

- 6. Use the arrows beside "Predict Level" to move the red arrow next to the graduated cylinder to show where you predict the ball will float in the column.
- 7. Select the play button 🕑 to watch the ball fall through the density column. If you correctly predicted the location of the ball, you will receive a "Gold Star". If you did not predict the correct location of the ball, you will "win a Goat". Press the Reset button 🚺 and try again until you receive the Gold Star.

Ü	Will It Float or Sink?		
•	Student Activity	Ĩ.	

Name	
Class	

Move to pages 2.1 – 2.5. Answer questions 2 – 6 below and/or on your handheld.			
Q2.	2. When poured into the graduated cylinder, the densest liquid will		
	A. float on top	C. be the bottom layer	
	B. be the middle layer	D. mix together	
Q3.	As the solid becomes denser, it is most likely to	0	
	A. sink	C. rise to the top	
	B. float	D. hang in the middle	
Q4.	Density is		
	A. how heavy an object is	C. volume divided by mass	
	B. the size of an object	D. how closely packed the matter is	
Q5.	The density of glycerin is 1.26 g/mL. If the mas 250 g, the volume	s of glycerin doubles, increasing from 125 g to	
	A. doubles	C. is unchanged	
	B. decreases by one-half	D. decreases by one-fourth	
Q6.	The density of glycerin is 1.26 g/mL. If the mas 250 g, the density	s of glycerin doubles, increasing from 125 g to	

A. doubles

C. is unchangedD. decreases by one-fourth

B. decreases by one-half

©2014 Texas Instruments Incorporated