

CONTENTS

CHAPTER 1

I gvvkpi Uvctvgf 1

Ceeguukdknkv{ Hgcvwtgu 1

Ekueq Wpkhkgf KR Rjqpg:;83 1

Rjqpg

Ugewtg vjg Rjqpg ykvj c Ecdng Nqem 34

CHAPTER 3 Dcuke Qrgtcvkqpu 35

Engcp vjg Rjqpg Uetggp 35

Engcp vjg Rjqpg Vqwejuetggp Fkurnc{ 36

Ocmg Ecnnu 36

Ocmg c Ecm ykvj vjg Urgcmgtrjqpg 37

Rnceg Ecnn Wukpi

Rwv Ecm qp Jqnf d{ Cpuygtkpi Pgy Ecm 48 Cpuygt

Rnceg Ecnn ykvj

```
Wug Urggf/Fkcn Eqfg Qp/J qqm 76
Wug Urggf/Fkcn Eqfg Qhh/J qqm 77
Rcwugu kp Urggf Fkcn 77
Fq Pqv Fkuvwtd 78
Vwtp Qp Fq Pqv Fkuvwtd 79
Ocnkekqwu Ecnn Kfgpvkhkecvkqp 79
Vtceg c Uwurkekqwu Ecnn 79
Gzvgpukqp Oqdknkv{ 79
Ukn H
```

Urggf Fkcn 76

Ocmg c Ecnn ykvj c Urggf/Fkcn Dwwqp 76

Ecm Ejcrgtqpg 89

Tgeqtf Ejcrgtqpgf Ecm 89

Wpkhqto Tguqwteg

Cuukuvcpv Rjqpgu 108

Cuukuvcpv Eqpuqng 108

Cuukuvcpv Ugvvkpiu Ogpw 108


Ugv Fkxgtv Vctigv

 $YjgtgUjqwnfKOqwpvO{EkueqWpkhkgfXkfgqEcpogtcA140}$ JqyEcpK

CHAPTER 15


Ycttcpv{






-		

_




Phone with Multiple Lines

Vjg yc{ vjcv {qwt

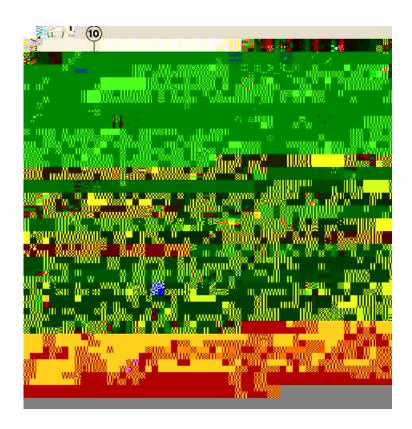



Uguukqp dwwqpu (tkijv ukfg+<




Hqt oqtg kphqtocvkqp. eqpvcev {qwt u{uvgo cfokpkuvtcvqt0}

	_	









Kh {qwt rjqpg ku kpcevkxg (kfng+




Phone Setup

Eqppgev Hqqvuvcpf. rcig 53 Cflwuv Rjqpg Fkurnc{ Xkgykpi Cping. rcig 54 Cflwuv vjg Jcpfugv Tguv. rcig 55 Ugewtg vjg Rjqpg ykvj c Ecdng Nqem. rcig 56

Connect Footstand

 $\hbox{\it Kh \{qwt\ r\ \it Mppg\ ku\ rncegf\ qp\ c\ vcdng\ qt\ fgum.\ eqppgev\ vjg\ hqqvuvcpf\ vq\ vjg\ dcem\ qh}}$





Basic Operations

```
Engcp vjg Rjqpg Uetggp. rcig 57

Engcp vjg Rjqpg Vqwejuetggp Fkurnc{. rcig 58

Ocmg Ecmu. rcig 58

Pcxkicvg cpf Ugngev Kvg ou. rcig 62

Xkgy Cm Ecmu qp Rjqpg. rcig 62

Cpuygt Ecmu. rcig 63

Cpuygt Ecmu Cwvqo cvkecm{. rcig 65 e fC 'fi

Cpuygt Ecm Yckvkpi. rcig 66

Ocpcig Ecmu. rcig 68

Owvg Rjqpg. rcig 69

Jqnf 'nf
```

Caution Fq pqv wug cp{ nkswkfu qt rqy fgtu qp vjg rjqpg dgecwug vjg{ ecp eqpvc o kpcvg vjg rjqpg eq o rqpgpvu cpf ecwug nkswkfu qt rqy fgtu qp vjg rjqpg dgecwug vjg{ ecp eqpvc o kpcvg vjg rjqpg eq o rqpgpvu cpf ecwug nkswkfu qt rqy fgtu qp vjg rjqpg dgecwug vjg{ ecp eqpvc o kpcvg vjg rjqpg eq o rqpgpvu cpf ecwug nkswkfu qt rqy fgtu qp vjg rjqpg dgecwug vjg{ ecp eqpvc o kpcvg vjg rjqpg eq o rqpgpvu cpf ecwug nkswkfu qt rqy fgtu qp vjg rjqpg dgecwug vjg{ ecp eqpvc o kpcvg vjg rjqpg eq o rqpgpvu cpf ecwug nkswkfu qt rqy fgtu qp vjg rjqpg dgecwug vjg{ ecp eqpvc o kpcvg vjg rjqpg eq o rqpgpvu cpf ecwug nkswkfu qt rqy fgtu qp vjg rjqpg dgecwug vjg{ ecp eqpvc o kpcvg vjg rjqpg eq o rqpgpvu cpf ecwug nkswkfu qt rqy fgtu qp vjg rjqpg dgecwug vjg{ ecp eqpvc o kpcvg vjg rjqpg eq o rqpgpvu cpf ecwug nkswkfu qt rqy fgtu qp vjg rjqpg dgecwug vjg{ ecp eqpvc o kpcvg vjg rjqpg eq o rqpgpvu cpf ecwug nkswkfu qt rqy fgtu qp vjg rjqpg dgecwug vjg{ ecp eqpvc o kpcvg vjg rjqpg eq o rqpgpvu cpf ecwug nkswkfu qt rqy fgtu qp vjg rjqpg eq o rqpgpvu cpf ecwug nkswkfu qt rqy fgtu qp vjg rjqpg eq o rqpgpvu cpf ecwug nkswkfu qt rqy fgtu qp vjg rjqpg eq o rqpgpvu cpf ecwug nkswkfu qt rqy fgtu qp vjg rjqpg eq o rqpgpvu cpf ecwug nkswkfu qt rqy fgtu qp vjg rjqpg eq o rqpgpvu cpf ecwug nkswkfu qt rqy fgtu qp vjg rjqpg eq o rqpgpvu cpf ecwug nkswkfu qt rqy fgtu qp vjg rjqpg ecwug nkswkfu qt rqy fgtu qp vjg rjqpg eq o rqpgpvu cpf ecwug nkswkfu qt rqy fgtu qp vjg rjqpg ecwug nkswkfu qt rqy fgtu qp vjg rjqpg eq o rqpg ecwug nkswkfu qt rqy fgtu qp vjg rjqpg eq o rqpg ecwug nkswkfu qt rqy fgtu qp vjg rjqpg eq o rqpg ecwug nkswkfu qt rqy fgtu qp vjg rjqpg eq o rqpg ecwug nkswkfu qt rqy fgtu qp vjg rjqpg eq o rqpg ecwug nkswkfu qt rqy fgtu qp vjg rjqpg eq o rqpg ecwug ecwu

Clean the Phone Touchscreen Display

Yjgp vjg rjqpg jcu c vqwejuetggp. vjg vqwejuetggp pggfu vq dg kpcevkxg dghqtg {qw engcp vjg fkurnc{0



Wug qpn{ c uqhv. ft{ enqvj vq ykrg vjg rjqpg fkurnc{0 Fq pqv wug cp{ nkswkfu qt rqy fgtu qp vjg rjqpg dgecwug vjg{ ecpec ecp u0

Make a Call with the Speakerphone

 $[qwt\ cfokpkuvtcvqt\ ecp\ eqphkiwtg\ \{qwt\ rjqpg\ vq\ fkucdng\ vjg\ urgcmgtrjqpg0$

Procedure

Step 1 Rtguu Urgcmgtrjqpg

Step 2 Gpvgt c pw o dgt0

Place Call Using Headset

ς

[qwt u{uvgo cfokpkuvtcvqt ecp gpcdng {qwt rjqpg vq ejgem {qwt Ecnn Jkuvqt{ tgeqtfu}}

Make Priority Call with Login to SIP

Fgrgpfkpi qp jqy

Navigate and Select Items				

[qw ecp rtguu vjg h
ncujkpi codgt uguukqp dwvvqp vq cpuygt c

I tqwr Rkemwr

Cmqyu {qw vq cpuygt c ecnn qp c rjqpg vjcv ku qwvukfg {qwt ecnn rkemwr itqwr d{< Wukpi c itqwr rkemwr pwodgt (rtqxkfgf d{ {qwt u{uvgo cfokpkuvtcvqt+0} Fkcnkpi vjg pwodgt qh vjg tkpikpi rjqpg0

Qvjgt Rkemwr

Cmqyu {qw vq cpuygt c ecm vjcv ku tkpikpi qp cpqvjgt rjqpg ykvjkp?

V

Answer a Call Using Group PickUp and a Group PickUp Number

Procedure

Step 1 Rtguu I tqwr RkemWr0

Step 2 Gpvgt vjg itqwr rkemwr pwodgt

Answer Call W

Transfer Call to Another Number

Vtcpuhgt cnnqyu {qw vq tgfktgev c

Procedure

Mute Phone

 $[qw\;ecp\;dnqem\;cwfkq\;kprwv\;hqt\;\{qwt\;jcpfugv.\;jgcfugv.\;cpf\;urgcmgtrjqpg.\;uq\;vjcv\;\{qw\;ecp\;jgct\;qvjgt\}]$

Swap Between Active and Held Calls

Remote Hold

Related Topics

Nkpg Uvcvwu. qp rcig:4

Park and Retrieve a Call Using Call Park

Procedure

Step 1 Fwtkpi c ecm. rtguu

Place a Call on Hold with Manual Directed Call Park

Procedure

Step 1	Fwtkpi c ecnn. rtguu Vtcpuhgt (1900)
Step 2	Gpvgt vjg fktgevgf ecm pwodgt yjgtg {qw ykm rctm vjg ecm0
Step 3	Rtguu Vtcpuhgt cickp vq hkpku į rctmkpi v įg ecnn cpf v įgp

Place a Dialable Intercom Call

Procedure

Cevkxg Ugtxgt
Uvcpf/d{ Ugtxgt



Contacts

Eqtrqtcvg Fktgevqt{. rcig



Search and Dial Contact While on Call

Procedure

Step 1 Rtguu Eqpvcevu 1

Step 2

Step 1

Delete Personal Directory Entry

Procedure

Step 1 Rtguu Eqpvcevu

Step 2 Ukip

Assign Fast-Dial Code to Personal Directory Entry

Procedure

Step 1

Rtguu

Cisco Web Dialer

[qw ecp wug Ekueq Ygd Fkcngt

Step 3 Ejqqug c nkpg qt c rjqpg0

View Call History

Procedure

Step 1 Rgthqto qpg qh vjg hqnnqykpi cevkqpu<

Filter Call History

Procedure

- Step 1 Rtguu Crrnkecvkqpu
- Step 2 Wug vjg Pcxkicvkqp rcf cpf Ugngev dwvvqp vq uetqm cpf ugngev **Ecm Jkuvqt**{0 Vjg fghcwnv xkgy kp Ecm Jkuvqt{ ku hqt Cm Ecnnu. yjkej ku ujqyp cv vjg vqr qh vjg uetggp0 Vjg nkpg kphqt o cvkqp. uwej cu Nkpg<

Edit Number from Call History

Procedure

Step 1 Rtguu Crrnkecvkqpu Step 2 Wug vjg Pcxki cvkqp rcf cpf Ugngev dwvvqp vq uetqs

dwf

C Fgngvg Tgeqtf cngtv o guucig crrgctu vq xgtkh{ vjcv {qw ycpv vq fgngvg vjg gpvktg itqwr qh ecnnu0

Step 6 Rtguu **Fgngvg** vq fgngvg vjg tgeqtf. qt rtguu **Ecpeg**n kh fguktgf0



Voicemail

Ceeguu Xqkegockn. rcig

 $Fgrgpfkpi\ qp\ \{qwt\ xqkeg\ o\ ckn\ u\{uvg\ o\ .\ \{qw\ o\ ki\ jv\ ugg\ c$



Add Third Party to Conference

Procedure

 $Step \ 1 \quad Uvctv \ ykvj \ c \ eqppgevgf \ ecnn \ vjcv \ ku \ pqv \ qp \ jqnf0$

Procedure

Gpvgt vjg urggf/fkcn eqfg cpf rtguu Urggf Fkcn0

Sign In to Your Extension from Another Phone

[qw ecp ukip kp vq c fkhhgtgpv rjqpg kp {qwt pgvyqtm cpf jcxg kv cev vjg ucog cu {qwt rjqpg ykvj Ekueq

Turn On Mobile Connect from a Desk Phone

Procedure

Urggf Fkcn

Add a Line Filter

Delete a Line Filter

Procedure

Step 1 Rtguu Crrıkecvkqpu

Step 2 Jki jnki jv **Rtghgtgpegu @ Ecm pqvkhkecvkqpu**. cpf rtguu **Ugngev**

Rename a Line Filter

Procedure

View the Call Queue in a Hunt Group

 $[\,qw\;ecp\;wug\;vjg\;swgwg\;uvcvkuvkeu\;vq\;ej\,gem\,vjg\;uvcvwu\;qh\,vjg\;jwpv\;i\,tqwr$

Procedure

Rtguu vjg tgf

Procedure

Rtguu \mathbf{Pq} vq ecpegn vjg dctig. qt rtguu cp{ nkpg qt uguukqp mg{0 Vjg Dctig Cngtv rtqo rv ykpfqy enqugu0

 $Vjg \; cngtv \; enqugu \; cwvq \, o \; cvkecnn\{ \; kh \; vjg \;$

Uniform Resource Identifier Dialing

ſ

Switch to Active Application

Procedure

Step 1 Rtguu Crrnkecvkqpu

Cevkqpcdng Kpeqokpi Ecnn Cngtv. qp rcig;7

[qw rwv vjg ecnn qp

 $\hbox{\it Kh Cwvq/Fgvgev Pgvyqtm Eqppgevkqp ku gpcdng f. vjg Ukip}\\$

Related Topics

Uwduetkdg vq Cuukuvcpv Rtkoct{ Rjqpg Ugtxkeg. qp rcig

Assistant Phones

 $[qwt\ cf\ okpkuvtcvqt\ eqphkiwtgu\ KROC\ kp\ gkvjgt\ rtqz\{/nkpg\ qt\ ujctgf/nkpg\ oqfg0\ Kp\ ujctgf/nkpg\ oqfg.\ vjg\ cuukuvcpv\ rjqpg\ cpf\ vjg\ ocpcigt\ rjqpg\ ujctg$

upvu

Cuukuvcpv Ugvvkpiu Ogpw. qp rcig 32:

Enable CallPlane Overwrite

Procedure	
-----------	--

Step 1	Qrgp vjg Cuukuvcpv Ocpeigt Uvcvwu ogpw0 [qw oc{ pggf vq nqi kp hktuv0	
Step 2	Rtguu CuuvUgvv vq qrgp vjg Cuukuvcpv Ugvvkpiu Ogpw0 Kh CuuvUgvv ku pqv xkukdng. rtguu Oqtg0 !	q

Ocpcigt nkuv< fkurnc{u vjg ecm uvcvwu. nkpg pwodgt. cpf ecm kphqtocvkqp hqt gcej cuuqekcvgf ocpcigt0
Uqhvmg{u ctg wugf vq ceeguu cpf ocpcig c xctkgv{ qh cuukuvcpv

vjg ocpcigt fkxgtvvjgvjtvjhq



Adjust Headset Sidetone

Change Wallpaper

Procedure


Step 1

Rtguu **Crrnkecvkqpu**


Step 2



Cisco Unified Video Camera



Step 4 Nqqm hqt vjg kpuvcnncvkqp eqphkt o cvkqp o guuc i g qp vjg rjqpg uetggp0 Step 5 Chvgt kpuvcnncvkqp



Step 7 Nqqm hqt vjg kpuvcnncvkqp eqphktocvkqp oguucig qp vjg rjqpg



Adjust Camera Brightness

 $Vjg\ dtki\ jvpguu\ ugvvkpi\ chhgevu\ vjg\ xkfgq\ vjcv\ \{qw\ vtcpu\ o\ kv\ vq\ qvjgtu=kv\ fqgu\ pqv\ chhgev\ xkfgq\ vjcv\ \{qw\ tgegkxg\ htq\ o\ qvjgt\ rctvkgu0$

Dgecwug vjg hkgnf qh xkgy

Access Preview V

Reset Camera

Fgxkeg V{rg

Fgxkeg Ugtxkeg

Hkt o y ctg Xgtukqp

Rcktgf Uvcvwu (hqt Dnwgvqqvj fgxkegu+

Eqppgevgf Uvcvwu

Eqphkiwtgf

Bluetooth Headsets

 $(Hqt\ Ekueq\ Wpkhkg\,f$

 $Hqt\ c\ Dnwgvqqvj\ yktgnguu\ jgcfugv\ vq\ y\ qtm.\ kv\ fqgu\ pqv\ pggf\ vq\ dg\ ykvjkp\ fktgev\ nkpg/qh/uki\ jv\ qh\ vjg\ r\ jqpg.\ dwv\ uq\ og\ dcttkgtu.\ uwej\ cu\ y\ cnnu\ qt\ fqqtu.\ cpf\ kpvgthgtgpeg\ htq\ o\ qvjgt\ gngevtqpke\ fgxkegu.\ ecp\ chhgev\ vjg\ eqppgevkqp0$


Add Bluetooth Accessory

Dghqtg {qw cff c Dnwgvqqvj

Procedure

Step 1	Rtguu Crrnkecvkqpu	(F
	Riguu Crrikecvkqpu	

- Step 2 Wug vjg Pcxki cvkqp rcf cpf Ugngev dwvvqp vq uetqnn cpf ugngev Ceeguuqtkgu0
- Step 3 Ugngev c Dnwgvqqvj ceeguuqt{ cpf rtguu **Fgngvg**0



Adjust the Key Expansion Module Screen Brightness

Procedure



Frequently Asked Questions

Yj{ Ecp'v K Ugg Cnn Cevkxg Ecnnu qp O{ RjqpgA. rcig 358

Jqy Fq K Tgfktgev cp Kpeq o kpi EcnnA. rcig 358

 $Jqy\ Fq$ ${\tt K}$ Ukngpeg c Tkpikpi Ecm ${\tt Kh}\ {\tt K'}$ о

Answer

 $\label{thm:continuous} Vq\ tguwog\ c\ ecm\ qp\ jqnf.\ \{qw\ ecp\ wug\ cp\{\ qh\ vjg\ hqnnq\ ykpi\ o\ gvjqfu<$ Rtguu vjg\ rwnukpi\ itggp\ uguukqp

- 4 Wug vjg Pcxkicvkqp rcf cpf Ugngev dwvvqp vq uetqnn cpf ugngev **Twppkpi Crrnkecvkqpu**0
- 5 Ugngev c twppkpi crrnkecvkqp cpf rtguu

How Do I Cancel a Conference or Transfer After I Start It?

Question

Ecp K ecpegn c eqphgtgpeg qt vtcpuhgt rtqegfwtg chvgt K jcxg uvctvgf kvA

Answer

[gu. dghqtg eq o rngvkpi c eqphgtgpeg qt vtcpuhgt. {qw ecp rtguu **Tgngcug** qt **Ecpegn** vq ecpegn kv0

How Can I Combine Two Calls Into a Single Conference Call?

Question

Jqy ecp K eqodkpg vyq

Answer

 $\label{th:condition} \begin{tabular}{ll} Kh & \{qw \ ctg \ eqpegtpgf \ cdqwv \ vjghv. \ \{qw \ ecp \ rnceg \ vjg \ ecogtc \ kp \ c \ nqemgf \ ftcygt \ yjgp \ pqv \ kp \ wug0 \ Kh \ \{qw \ rncp \ vqtg \ oqxg \ vjg \ ecogtc \ tgi \ wnctn \ \{qw \ rncp \ vqtg \ oqxg \ vjg \ ecogtc \ tgi \ wnctn \ \{qw \ rncp \ vqtg \ oqxg \ vjg \ ecogtc \ tgi \ wnctn \ \{qw \ rncp \ vqtg \ oqxg \ vjg \ ecogtc \ tgi \ wnctn \ \{qw \ rncp \ vqtg \ oqxg \ vjg \ ecogtc \ tgi \ wnctn \ \{qw \ rncp \ vqtg \ oqxg \ vjg \ ecogtc \ tgi \ wnctn \ \{qw \ rncp \ vqtg \ oqxg \ vjg \ ecogtc \ tgi \ wnctn \ \{qw \ rncp \ vqtg \ vjg \ ecogtc \ tgi \ wnctn \ \{qw \ rncp \ vqtg \ vjg \ ecogtc \ tgi \ wnctn \ \{qw \ rncp \ vqtg \ vjg \ ecogtc \ tgi \ wnctn \ \{qw \ rncp \ vqtg \ vjg \ ecogtc \ tgi \ wnctn \ \{qw \ rncp \ vqtg \ vjg \ ecogtc \ tgi \ wnctn \ \{qw \ rncp \ vqtg \ vjg \ ecogtc \ tgi \ wnctn \ \{qw \ rncp \ vqtg \ vjg \ ecogtc \ tgi \ wnctn \ \{qw \ rncp \ vqtg \ vjg \ ecogtc \ tgi \ wnctn \ \{qw \ rncp \ vqtg \ vjg \ ecogtc \ tgi \ wnctn \ \{qw \ rncp \ vqtg \ vjg \ ecogtc \ tgi \ wnctn \ \{qw \ rncp \ vqtg \ vjg \ ecogtc \ tgi \ wnctn \ \{qw \ rncp \ vqtg \ vjg \ ecogtc \ tgi \ wnctn \ \{qw \ rncp \ vqtg \ vjg \ ecogtc \ tgi \ vjg \ vjg \ ecogtc \ tgi \ vjg \ ecogtc \ ecogtc \ vjg \ ecogtc \ ecogtc \ vjg \ ecogtc \ ecog$

What Do the Light Colors on My Cisco Unified Video Camera Indicate?

Question

 $Y\,j\,cv\,fq\,vjg\,fkhhgtgpv\,nk\,i\,jv\,eqnqtu\,qp\,\,o\,\{\,\,Ekueq\,Wpkhkgf\,\,Xkfgq\,\,Ec\,o\,gtc\,\,kpfkecvgA$

Answer

Vjg eqnqtu kpfkecvg xkfgq vtcpu o kuukqp uvcvgu



CHAPTER

Possible Cause

Kv jcu pqv dggp ugv wr d{ {qwt u{uvgo cfokpkuvtcvqt qt {qwt u{uvgo cfokpkuvtcvqt oc{ jcxg ugv wr {qwt rjqpg uq vjcv vjg rtk oct{ nkpg dwvvqp rgthqt ou vjg Cm Ecnnu hwpevkqp0

Solution

 $Eqpvcev \ \{qwt\ u \\ \{uvgo\ cfokpkuvtcvqt\ vq\ gpcdng\ vjg\ Cnn\ Ecnnu\ hgcvwtg\ hqt\ \{qw\ qt\ ejgem\ ykvj\ \{qwt\ cfokpkuvtcvqt\ cdqwv\ vjg\ rtk\ oct \\ \{nkpg\ dwvvqp\ hwpevkqpcnkv \\ \{0\ nkpg\ dwvvqp\ hypevkqpcnkv \\ \{0\ nkpg\ dwvv$

Cannot Sign In to the Personal Directory

Problem

[qw ecp'v ukip kp

Cause

 $[\mathit{qwt}\ \mathit{rj}\mathit{qpg}\ \mathit{hkt}\,\mathit{o}\ \mathit{y}\,\mathit{ctg}\ \mathit{j}\,\mathit{cu}\ \mathit{kfgpvkhkgf}\ \mathit{cp}\ \mathit{kpvgtpcn}\ \mathit{gttqt0}$

Solution

 $\hbox{\it Kh vjg oguucig rgtukuvu. eqpvcev } \{qwt\ cf\ o\ kpkuvtcvqt$



Product Safety and Security

Uchgv{ cpf Rgthqtocpeg Kphqtocvkqp. rcig 36;



Kp Gwtqrgcp Wpkqp eqwpvtkgu. wug qpn{ gzvgtpcn urgcmgtu.

FCC Part 15.21 Statement

Important Online Information

End User License Agreement

Vjg Gpf Wugt Nkegpug Citgg o gpv (GWNC+ ku nqecvgf jgtg< jvvr<lly y y0ekueq0eq o liqlgwnc

Regulatory Compliance and Safety Information

 $Tgiwncvqt \{\ Eq\ o\ rnkcpeg\ cpf\ Uchgv \{\ Kphqt\ o\ cvkqp\ (TEUK+\ ku\ nqecvgf\ jgtg<\ j\ vvr<li\ y\ y\ y0ekueq0eq\ o\ lelgplwulvfl\ fqeul\ xqkegakraeq\ o\ o\ lewkrrj\ lcnna\ o\ qfgnul$

